Law Enforcement Sensitive

DEPARTMENT OF THE ARMY

U.S. ARMY CRIMINAL INVESTIGATION COMMAND

Camp Bucca CID Office

3rd MP Group (CID), Camp Bucca, Iraq, APO, APO AE 09375

06 Oct 2008

MEMORANDUM FOR: SEE DISTRIBUTION

SUBJECT: CID REPORT OF INVESTIGATION - FINAL (C)/SSI - 0021-2008-CID579-53598 - 5H9B

DATES/TIMES/LOCATIONS OF OCCURRENCES:

1. 01 APR 2008, 2200 - 01 APR 2008, 2231; TENT 1, COMPOUND 19C, THEATER INTERNMENT FACILITY, CAMP BUCCA, IZ, APO, AE 09375

DATE/TIME REPORTED: 01 APR 2008, 2248

INVESTI	CATED DV.
V DO 110	(b)(2),(b)(6),(b)(7)(C)
SA	
SA	
SA	
SA	
SA	

SUBJECT:

1. NONE, ; [UNDETERMINED MANNER OF DEATH] (NFI)

VICTIM:

1. MANSUR, ZIYAD HAMID (DECEASED): FRCIV· IRAQ; (DOB); (POB); MALE; OTHER; INTERNMENT SERIAL NUMBER (b)(6),(b)(7)(C) THEATER INTERNMENT FACILITY, CAMP BUCCA, IZ, APO, ARMED FORCES AFRICA, CANADA, EUROPE & MIDDLE EAST 09375; XZ; [UNDETERMINED MANNER OF DEATH]

INVESTIGATIVE SUMMARY:

THIS IS AN OPERATION IRAQI FREEDOM REPORT.

1

Eaw Enforcement Sensitive b(2), b(6), b(7)(C)

FOR OFFICIAL USE ONLY Law Enforcement Sensitive

The 31st CSH, Camp Bucca, IZ, reported the death of Detainee MANSUR.

Investigation disclosed Detainee MANSUR died of unknown causes and the manner of death was undetermined. This investigation and an autopsy was unable to determine why Detainee MANSUR died .

STATUTES:

None

EXHIBITS:

ATTACHED:

1. Agent's Investigation Report (AIR) of SA (b)(6),(b)(7)(C) 11 Apr 08.

2. Photographic CD-ROM. (Victim)

3. CD containing the original images of Exhibit 2. (USACIDC only)

4. Medical examination reports of Detainee MANSUR.

5. AIR of SA (b)(6),(b)(7)(C) 2 Apr 08.

6. Photographic CD-ROM. (Death Scene)

7. CD containing the original images of Exhibit 6. (USACIDC only)

8. Death Scene Sketch, 2 Apr 08, prepared by SA (b)(6),(b)(7)(C)

9. AIR of $SA_{(C)}^{(b)(6),(b)(7)}$ 9 Apr 08.

10. Photographic CD-ROM. (Autopsy of victim) (USACIDC only)

11. AIR of $S_{(C)}^{(b)(6),(b)(7)}$ 24 Sep 08.

2

Law Enforcement Sensitive b(6), b(7)(C)

FOR OFFICIAL USE ONLY

Law Enforcement Sensitive

- 12. Death Certificate pertaining to Detainee MANSUR.
- 13. Toxicology Report, 16 Apr 08, of Detainee MANSUR.
- 14. Autopsy Report, 26 Aug 08, pertaining to Detainee MANSUR.

NOT ATTACHED:

None

The original of Exhibits 1-3, and 5-11 are attached to the USACRC copy of this report. The original of Exhibit 4 is retained by 115th CSH, Camp Bucca, APO AE 09375. The original of Exhibits 12-14 are retained in the files of the Armed Forces Institute of Pathology, Rockville, MD.

STATUS: This is a Final (C) Report. Commanders Report of Disciplinary Action Taken is not required.

CID reports of investigation may be subject to a Quality Assurance Review by CID higher headquarters.

3

FOR OFFICIAL USE ONLY

Law Enforcement Sensitive

Law Enforcement Sensitive

Report Prepared By:	Report Approved By:
(b)(6),(b)(7)(C)	(b)(6),(b)(7)(C)
Special Agent	Special Agent in Charge


DISTRIBUTION:

- 1- Dir, USACRC, Ft Belvoir, VA (Original)
- 1- DIR AFIP AFME WASH, DC
- 1- MNC-I- CJI CASUALTY OPS, ATTN: OIC
- 1- THRU 10th MP BN (CID)(OPERATIONS) THRU CDR, 3D MP GROUP (CID)(OPERATIONS)

TO Commander, US Army Criminal Investigation Command, ATTN:

CIOP-COP-CO, 6010 6th Street, Ft Belvoir,

- 1- CDR, TF-Bucca, Camp Bucca, APO AE 09375
- 1-FILE



AGENT'S INVESTIGATION REPORT

CID Regulation 195-1

ROI NUMBER

0021-08-CID579-53598

PAGE 1 OF 2 PAGES

CID Regulation 193-1

BASIS FOR INVESTIGATION: About 2348, 1 Apr 08, SPC **b(6)**, **b(7)(C)**31st CSH, Theater Internment Facility (TIF), Camp Bucca, IZ, APO AE 09375, reported Detainee MANSUR was found not breathing and subsequently died at the TIF hospital.

About 0019, 1 Apr 08, SA b(6), b(7)(C) coordinated with Dr. (CPT) b(6), b(7)(C)
Hospital, Camp Bucca, IZ, APO AE 09375, regarding Detainee MANSUR. Dr. (CPT) b(6), b(7)(C) stated the 31st
CSH was notified a detainee was unconscious. When medical personnel arrived on scene, Detainee MANSUR
was not breathing and had no signs of life. Cardiopulmonary resuscitation (CPR) was continued by the medics
and Detainee MANSUR was given advanced resuscitation methods and subsequently transported to the 31st
CSH where further resuscitation methods were conducted to no avail. About 2331, 1 Apr 08, Dr. (CPT)

b(6), b(7)(C)
pronounced Detainee MANSUR dead. Dr. (CPT)
b(6), b(7)(C)
further related Detainee MANSUR had no
known history of heart related illness.

About 0024, 02 Apr 08, SAb(6), b(7)(C) exposed photographs of Detainee MANSUR's remains utilizing a Nikon Coolpix Digital Camera.

About 0035, 2 Apr 08, SA b(6), b(7)(C) and Mr. b(6), b(7)(C) this office, interviewed Detainee b(6), b(7)(C) Compound Imam, Internment Serial Number (ISN) (b)(6), (b)(7)(C) and Detainee b(6), b(7)(C) Compound Chief, ISN (b)(6), (b)(7)(C) both interned at TIF, Camp Bucca, IZ, APO Stated Detainee MANSUR was found shivering in his tent and subsequently transported to the sally port where attempts were made to revive him. Detainee b(6), b(7)(C) and Detainee b(6), b(7)(C) were unaware of any medical problems with Detainee MANSUR and stated he had not made any complaints concerning his health. Additionally, Detainee MANSUR was scheduled for release from confinement.

About 0050, 2 Apr 08, SA b(6), b(7)(C) interviewed PO2 b(6), b(7)(C) and PL1b(6), b(7)(C) and PL1b(6), b(7)(C) and PL1b(6), b(7)(C) all assigned to the Naval Provisional Detainee Battalion 4 (NPDB4), Camp Bucca, IZ, APO AE 09375. It was determined at about 2300, 1 Apr 08, the Compound Chief, Detainee b(6), b(7)(C) notified the guard force that Detainee MANSUR was asleep, began to shake, and had appeared to have stopped breathing. When they arrived at the sally port of the compound, Detainee MANSUR was not breathing and had no pulse so CPR was initiated.

About 1110, 2 Apr 08, SA b(6), b(7)(C) and Mr. b(6), b(7)(C) interviewed Detainee b(6), b(7)(C) concerning the location in which Detainee MANSUR was found. Detainee b(6), b(7)(C) relayed Detainee MANSUR was found in his tent by his cousin, Detainee b(6), b(7)(C) ISN US b(6), b(7)(C) TIF, Camp Bucca, IZ, APO AE 09375.

TYPED AGENT'S NAME AND SEQUENCE NUMBER

ORGANIZATION

(b)(6), (b)(7)(C), (b)(7)(F)

68th MP Detachment(CID), Camp Bucca, APO AE 09375

DATE DATE

b(6), b(7)(C)

11 Apr 08

EXHIBIT

CID FORM 94

-0126 ACMU-DDII-CID ROI 21380

AGENT'S INVESTIGATION REPORT

CID Regulation 195-1

Sensitive

ROI NUMBER

0021-08-CID579-53598

PAGE 2 OF 2 PAGES

About 1136, 2 Apr 08, SA b(6), b(7)(C) and Mr. b(6), b(7)(C) interviewed Detainee b(6), b(7)(C). Detainee b(6), b(7)(C) stated Detainee MANSUR had been asleep for approximately 15 minutes when he began to shake. Detainee b(6), b(7)(C) picked up Detainee MANSUR's foot and let it drop in an attempt to get a response, pushed on his chest and observed no breathing. Detainee b(6), b(7)(C) assisted in transporting Detainee MANSUR to the sally port. Detainee b(6), b(7)(C) related he was unaware of heart related problems or medical issues pertaining to Detainee MANSUR.

About 0950, 7 Apr 08, SA (6), b(7)(C) coordinated with SPC (b(6), b(7)(C) TIF Hospital, Camp Bucca, IZ, APO AE 09375, and obtained all medical records pertaining to Detainee MANSUR.

About 0630, 11 Apr 08, SA b(6), b(7)(C) interviewed SPC b(6), b(7)(C) and SPC b(6), b(7)(C) both assigned to Task Force 31, Camp Bucca, IZ, APO AE 09375, concerning their involvement in regards to the death of Detainee MANSUR. About 2303, 1 Apr 08, they were dispatched to the compound and upon arrival began CPR. SPC and SPC and SPC then transported Detainee MANSUR to the TIF Hospital. ///LAST ENTRY///

(L)(C) (L)(T)(C)	organization 68th MP Detachmen APO AE 09375	t(CID), Camp Bucca,
SIGNATURE b(6), b(7)(C)	DATE 11 Apr 08	EXHIBIT

CID FORM 94
(Automated)

CE For use of this form,	RTIFICATE OF DEATH see AR proponent agency is DCSPER.		INTERNMENT SERIAL NUMBER						
FROM: TF 31st CAMP BUCCA, IRAQ A	PO AE 09375		0021	0 8	C1D579	5359			
TO:		0							
		17 951181	E P V						
NAME (Lost. first. MI) MANSUR, ZIYAD HAMID		GRA			SERVICE NUMBER				
NATIONALITY POWER SERV	ED PLACE OF CAPTURE/INTERNMENT	T AND DATE	SI		(b)(6)				
PLACE OF BIRTH ANBAR, IRAQ					DATE OF BIRTH 02/JAN/1	967			
NAME, ADDRESS, AND RELATIONSHIP	OF NEXT OF KIN				FIRST NAME OF FAT				
PLACE OF DEATH CAMP BUCCA, IRAQ	DATE OF DEATURE (b)(6) 2008	C	AUSE OF DE						
PLACE OF BURIAL					DATE OF BURIAL				
DENTIFICATION OF GRAVE	Office of Deputy Chief of Staff for Personnal)				,				
RETAINED BY DETAINING POV		H DEATH (Specify)		WARDE	ED SEPARATELY TO				
RIEF DETAILS OF DEATH/BURIAL BY PI Doctor, Nurse, Minister of Religion.	ERSON WHO CARED FOR THE DECEASED DU Fellow Internee). IF CREMATED, GIVE REAS	IRING ILLNESS OR	DURING LAS	T MOM	ENTS onlinue on reverse	side).			
1/yo patient brought to ER	in cardiac arrest (asystolic). Intul irn of pulse or respirations, pupil	bated and giv	en three	doses	of epinephrine	e and			
DO NOT WRITE IN THIS SPACE CERTIFIED A TRUE COPY	DATE		SNATURE OF	MEDIC	AL OFFICER				
	(b)(6) 2008		(0)						
	SIGNATURE OF COMMANDING OFFICER (b)(6)	(1	0)(6)						
		WITNESS				-			
	SIGNATURE (b)(6)	AD TF AP	ORESS 31 Camp 0 AE 0937	Bucc 75	a IRAQ				
		TF	ORESS 31 Camp 0 AE 0937	Bu'cc	a IRAQ				
	10-L-01 ² 8	и У г	ס וום	:ID	ROI 213	96			

FLATUSE UP THIS FORM, SEL AH 4040	DO, THE PROPONENT AGE	NCY ISOFFICE	OFTHE SURGEON GENER	ML 31 (CSH	MED CAMP	BUCCA	IRAC)	
Prepare, in one copy only, Print or type entries.		0.	structions - Medical	Officer in Send of the	attend form, Day,	dance will: , without dell for necessary a copies.	reps ciic and lo	Kar or Pprepe	Administrative valion objects	Ollicer ed 5 3 5 9
		SECTION	A - ATTENDING M	EDICAL C	FFIC	ER'S REPORT				
		WITT PE	PERSON							
PATIENT DATA (Patient' identilying data if available)	's ward plate will b	e used to	imprint	2. TIME	OF D	EATH (Hour-day	month-year)		MEDICAL EX	
MANSUR,ZIYAD HAM DETAINEE/ ISN#(b)(6)	IID			2331 (2008			YES	NO
ER/PATIENT				4. RELIG				5	CHAPLAIN N	OTIFIED
CIVITATION				MUSL					X YES	NO .
				6. NAME PRESEN	E, AD	DRESS AND R	ELATIONS	HIP OF	RELATIVE OF	FRIEND
Patient's name (Last, first, mi Social Security Account No.,	iddle initial) Grade Regioner Number	and Ward	Number							
			E OF DEATH					AP	PROXIMATE BETWEEN C	ONSET
7a. DISEASE OR CONDITION DIR DEATH (This does not mean the mo- heart lailure, astronia, etc., It mean or complication which caused deati	ode of dying, e.g., is the disease, injury,	DUE TO	(or as a consequen UNKNOWN	nce of)		,		UNK	NOWN	
7b. ANTECEDENT CAUSES (Morb giving rise to the above cause, stati condition last)	id conditions, if any, ing the underlying	DUE TO	(or as a consequen	nce of)						
		(2)								
8. OTHER SIGNIFICANT CONDITION TO THE DEATH, BUT NOT RELATE DISEASE OR CONDITION CAUSING	ED TO THE	a. b.								
9. DATE	10 TYPEO OR PRINT	TED NAME	AND GRADE OF MEDIC							
(F)(C)	(b)(6)	LD WANE	* · · · · ·	AC OFFICER	11.	(b)(6)	EDICAL OFFI	CERINA	TTENDANCE	
		SE	CTION B - ADMINIS	STRATIVE	ACT	TION				
TYPE OF A			HOUR	DAY	,	MONTH	YEAR	INITIA	LS OF RESPONS	IBLE OFFICER
2. TELEGRAM TO NEXT OF KIN OR		D PERSON						T-		
 POST ADJUTANT GENERAL NO IMMEDIATE CO OF DECEASED I 										
5. INFORMATION OFFICE NOTIFIED			ļ							
6. POST MORTUARY OFFICER NOT	THE RESERVE OF THE PERSON		·							
7. RED CROSS NOTIFIED			ţ	-				-		
8 OTHER (Specify) CID			2345					-		
VIGILANCE			2350	01	-	04	08			
		SE	CTION C - RECOR		OPS		118			
YES X NO	give date and place)					UTOPSY ORDERE	D BY (Signate	ire)		
PROVISIONAL PATHOLOGICAL FI	INDINGS									
	TYPED NAME AND UTOPSY	GRADE OF	PHYSICIAN PERFORM	ING	25. SI	IGNATURE OF PHY	SICIAN PERF	ORMINO	AUTOPSY	
DATE 27 TYPED NAME AND GRADE OF REGISTRAR					28. SI	GNATURE OF REC	HSTRAR			

DA FORM 3894, OCT 1972

REPLACES DA FORM 8-257, 1 JAN 61, WHICH WILL BE USED

APD PE v2.01



				DENTE 104 TON
	For u.	STATE 3 form, s	MENT OF see AR 638-2	IDENTIFICATION
NAME OF DECEASED (Last. First, MI)	GRADE	SSN	BRANCH OF SERVICE DATE OF INCIDENT
MANSUR,ZIYAD HAMID		SPA	(b)(6)	(b)(6) (2008
ORGANIZATION AND BASE				PLACE OF DEATH/INCIDENT
31 CSH MED. CAMP BUCCA	, IRAQ.			ER/ CAMP BUCCA, IRAQ
	CONDI	TION OF BE	MAINS (De	scribe briefly in Narrative below)
Recognizable	Not Re	lecui inable		Commingled Mutilated
Burned	Decon	poset:		Semi-Skeletal Skeletal
MEANS OF IDE	NTIFICATIO	N (Check a	all appropriate	e boxes. Specify supporting data in Narrative below)
Fingerprint Comparison	Footpr	int Compariso	on	Dental Comparison Anatomical Comparison
Skeletal Comparison	Person	al Effects		Visual Recognition Identification Tag(s)
Other (Explain in Narrative)				3107
			ENCLO	DSURES
DD Form 565	DD For	m 890		DD Form 891 DD Form 892
DD Form 893	DD For	m 894		DD Form 897 ID Card
DD Form 369	FD 258			AF Form 137 SF 603

SF 93

DD Form 2064

DA 3894, DA 2669

X SF 600 NARRATIVE AND SUMMARY (Continue on reverse or use additional sheets, if required) IDENTIFIED THROUGH IRIS SCAN AND PHOTOGRAPH.

SF 88

Dental X-Rays

SF 601

DA FORM 2773, MAY 1999

26 ACLU DDII CID ROI 21398

		Acte de dé	ces (D'Outre-Meri)	0027 08	C1D579 535			
AME OF DECEASED	Class First, Middle, Rom du décédi	ė (Nor. prénoms)	GRADE Grade	BRANCH - RVICE	SOCIAL SECURITY NUMBER Numero de l'Assurance Sociale			
MAN	SUR, ZIYAD HAMI	D 5 A185 13	and the State of t	DETAINEE	(b)(6)			
ORGANIZATION Orga		Capit is	NATICAL CHILD SEED	DATE OF BIRTH	SEX Sexe			
31	CSH MED CAMP BU	CCA	Leave	Cale de naissance	MALE Masculin			
					FEMALE Féminin			
IRA	Q		IRAQI	1/jaN/1967				
	RACE Race	MARITAL ST	ATUS Étal Civil	RELIGI				
CĂUCASOID Ca	nucasique	SINGLE Célibataire	DIVORCED Divorce	PROTESTANT Protestant	OTHER (Specify) Autre (Specifier)			
NEGROID Négro	óide	MARRIED Marië		CATHOLIC Catholique	MUSLIM			
OTHER (Specify) Autre (Spécifier)		WIDOWED Veul	SEPARATED Séparé	JEWISH Juil				
NAME OF NEXT OF KIN	Nom du plus proche parent		RELATIONSHIP TO DECEAS	SED Parenté du décède avec le s	susdit			
STREET ADDRESS C	Domicilé à (Rue)		CITY OF TOWN AND STATE	(Include ZIP Code) Ville (Code po	ostal compris)			
		MEDICAL STATEME	NT Declaration médicale	····				
		OF DEATH (Enter only one caus décès (N'indiquer qu'une caus			INTERVAL BETWEEN ONSET AND DEATH Intervalle entre (attaque et le décès			
	DISEASE OR CONDITION DIRECTLY LEADING TO DEATH Asladie ou condition directement responsable de la mort.							
ANTECEDENT CAUSES	MORBID CONDITION, IF ANY, LEADING TO PRIMARY CAUSE Condition morbide, s'il y a lieu, menant à la cause primaire	UNKNOWN		UNKNOWN				
Symptômes précurseurs de la mort.	UNDERLYING CAUSE, IF ANY, GIVING RISE TO PRIMARY CAUSE Raison fondamentale, s'il y a lieu, ayant suscité la cause primaire							
OTHER SIGNIFICANT OF	ONDITIONS 2							
MODE OF DEATH	AUTOPSY PERFORMED Autopsie effe	ectuée YES Our	NO Non	CIRCUMSTANCES SURROUNDI	NG DEATH DUE TO			
Condition de décès	MAJOR FINDINGS OF AUTOPSY Cor	clusions principales de l'autopo	sie	Circonstances de la mort susciter	es par des causes exterieures			
Mort naturelle					`			
ACCIDENT Mort accidentelle								
SUICIDE Suicide	NAME OF PATHOLOGIST Nom du pa	thologiste						
HOMICIDE Homicide	SIGNATURE Signature		DATE Date	AVIATION ACCIDENT Accident				
DATE OF DEATH (Hour.	day, month, year)	PLACE OF DEATH Lieu de	décés	YES Oui	NO Non			
2 3 3 1 (b)(6)	2008	CAMP BUCCA,						
	VE VEIWED THE REMAINS OF THE DEC Jai examiné les restes mortels du détur	CEASED AND DEATH OCCUR	RED AT THE TIME INDICATED A I survenu à l'heure indiquée et à, l	la suite des causes énumérées ci d				
NAME OF MEDICAL OFF b)(6)	FICER Nom du médicin (b)(6)		(b)(6)	diplômé				
SKADE Grade	INSTALLATION O	R ADDRESS Installation ou a						
DATE Date	SIGNATURE SI	gnature						
Stare conditions con Preciser la nature :	ry or complication which caused death, but in outsibuting to the death, but not related to the de la maladre, de la blessure ou de la complica or qui a contribué à la mort, mais n'ayant nuc	e disease or condition causing dec ation aut a contribue o la mort ma	ith us 1999 a stai e E de Bay Bu elle au	'un errêl du coeur, elc				
D FORM 2064		DA FORM 3565.1 AL 172 A		P PROMOTION OF PROPURED	OI 21399100			

10-L-0126 ACLU DDII CID ROI 21400

				TORUS .	STATION OF	UU21	0.8 010579 5		
FOR USE OF THIS FORM, SEL AR 40400	AL REPORT O	OF TI	HE SURGEON GENERA	4L 31 CS	H MED CAMP B				
Prepare, in one copy only, le Print or type entries.	lems 1 through 10	Instru and sign Ite	ctions - Medical	Officer in atte Send for Made Da number o	endance will: m, without delay to t y-lot recessary action or copies.	the Registra on and to c	nr or Administrative Officer venaration of required		
	S	ECTION A	- ATTENDING M	EDICAL OFF	ICER'S REPORT				
			PERSON	NAL DATA					
 PATIENT DATA (Patient's identifying data if available) 	s ward plate will be	used to imp	orint	2. TIME OF	DEATH (Hour-day-mi	onth-year)	3. MEDICAL EXAMINER/ CORONER'S CASE		
MANSUR,ZIYAD <u>HAM</u> DETAINEE/ ISN# (b)(6)	ID			2331-(b)			YES NO		
ER/PATIENT				4. RELIGIO			X YES NO		
LIVIAILIN						LATIONSH	IP OF RELATIVE OR FRIEND		
Patient's name (Last, first, mi Social Security Account No.,	iddle initial) Grade, Register Number a	and Ward N	umber						
		CAUMA	OF DEATH				APPROXIMATE INTERVAL BETWEEN ONSET AND DEATH		
7a. DISEASE OR CONDITION DIF DEATH (This does not mean the m heart failure, asthenia, etc. It mean or complication which caused deat	ode of dying, e.g., ns the disease, injury,	DUE TO (d	or as a conseque UNKNOWN	nce of)			UNKNOWN		
7b. ANTECEDENT CAUSES (Mort giving rise to the above cause, sta		DUE TO (0 (1)	or as a conseque	as a consequence of)					
condition last)		(2)							
8. OTHER SIGNIFICANT CONDIT TO THE DEATH, BUT NOT RELAT DISEASE OR CONDITION CAUSIN		-							
9. DATE 2008 ^{(b)(6)}	10. TYPED OR PRIN IN ATTENDANCE (b)(6)	ITED NAME AN	ND GRADE OF MEDI	ICAL OFFICER	11. SIGNATURE OF M (b)(6)	EDICAL OFFI	CERIN ATTENDANCE		
	(-/(-/	SEC	TION B - ADMIN	ISTRATIVE	ACTION				
TYPE OF	ACTION		HOUR	DAY	MONTH	YEAR	INITIALS OF RESPONSIBLE OFFICER		
2. TELEGRAM TO NEXT OF KIN C	OR OTHER AUTHORIZ	ED PERSON							
3. POST ADJUTANT GENERAL N	IOTIFIED								
4. IMMEDIATE CO OF DECEASE	D NOTIFIED		,						
5. INFORMATION OFFICE NOTIFI	EU		5						
G. POST MORTUARY OFFICER N	OTIFIE!								
7. RED CROSS NOTIFIED									
18. OTHER (Specify) CID			2345	01	04	08			
9. VIGILANCE			2350	- 01	114	08			
		SE	CTION C - REC	ORD OF AUT	OPSY				
O. AUTOPSY PERFORMED (II' yes	s, give date and place)				21. AUTOPSY ORDER	ED BY (Signa	lure)		
2. PROVISIONAL PATHOLOGICAL	L FINDINGS								
23. DATE	24. TYPED NAME A AUTOPSY	ND GRADE OF	PHYSICIAN PERFO	DRMING	25. SIGNATURE OF P	HYSICIAN PER	RFORMING AUTOPSY		
26. DATE	27. TYPED-NAME AND GRADE OF REGISTRAR				28. SIGNATURE OF REGISTRAR				

DA FORM 3894, OCT 1972

REPLACES DA FORM 8-25 7 JAN 61 WHICH WILL BE USED.

APD PE v2.0

598

10-L-0126 ACLU DDII CID ROI 21401

AGENT'S INVESTIGATION REPORT

CID Regulation 195-1

ROI NUMBER

0021-08-CID579-53598

PAGE 1 OF 2 PAGES

DEATH SCENE EXAMINATION: Between 1200 and 1230, 2 Apr 08, SA b(6), b(7)(C) conducted a death scene examination of compound 19C, Theater Internment Facility (TIF), Camp Bucca, APO AE 09375. Due to security concerns, an examination was only able to be done from the exterior of the compound and not the tent in which Detainee MANSUR was discovered.

N=North S=South E=East W=West E/E=Entry/Exit way

CHARACTERISTICS OF THE SCENE: Compound 19C was rectangular in shape and contained eight detainee tents. Each tent housed approximately 32 detainees. Compound 19C also consisted of a water closet and command shack on the northern most portion of the compound. The ground of the compound was mostly sand with areas of hardened rock. There were concrete slabs under each tent used as a foundation for the tent structures. The compound was surrounded by a chain link fence with barbed wire along the top of the fence. There was a guard tower in the SW corner of the compound which allowed a clear view of all eight tents and the common area around the tents.

CONDITION OF SCENE: The compound was occupied at the time of the exam and contained several detainees which were residence of Compound 19C. There were two rows of tents spanning North to South with the side openings of the tents facing E and W. Each tent was evenly spaced throughout the compound and each one appeared to be level. The tents were white and tan in color, plastic and metal type construction, with circular shaped tops. The E and W side of each tents contained an E/E. Roughly centered in the compound, in the middle of the tents, was volleyball net. Outside of each tent E/E were several sandal type shoes which appeared to belong to the various detainees inside compound 19C. Roughly centered between each tent, spanning E to W, was a clothes line, which contained various items of clothing. Tent 1 was in the NE corner of the compound and the E/E's appeared to be open with no visible locking devices at the time of the examination.

ENVIRONMENTAL CONDITIONS: The outdoor temperature of the examination was approximately 90 degrees Fahrenheit with low humidity. The skies were clear and it was sunny.

FACTORS PERTINENT TO ENTRY AND EXIT: There were two E/E's to Compound 19C on the North end of the compound. There was a large closed gate used for mass entry and exit in the approximate center of the North end of the compound, a personnel gate at the north east corner of the compound and a locked gate east of the command shack leading to the compound's living area.

SCENE DOCUMENTATION: About 1215, 2 Apr 08, SA **b(6)**, **b(7)(C)** exposed photographs of the scene utilizing a Nikon Coolpix Digital Camera. A death scene sketch was also prepared to better document the scene.

TYPED AGENT'S NAME AND SEQUENCE NUMBER

SA (b)(6), (b)(7)(C), (b)(7)(F)

SIGNATURE

DATE

02 Apr 08

ORGANIZATION
68th MP Detachment(CID), Camp Bucca,
APO AE 09375

DATE

02 Apr 08

CID FORM 94
(Automated)

FOR OFFICIAL USE OF LY 0126 ACLU DDILCID ROI 21402

AGENT'S INVESTIGATION REPORT

CID Regulation 195-1

ROI NUMBER

0021-08-CID579-53598

PAGE 2 OF 2 PAGES

SEARCH FOR LATENT IMPRESSIONS: Due to security reasons and the lack of access to the compound, a search for latent impressions was not conducted.

COLLECTION OF EVIDENCE: Due to security reasons and the lack of access to the compound, no evidence was collected at the time of the death scene examination. ///LAST ENTRY///

TYPED AGENT'S NAME AND SEQUENCE NUMBER

SA (b)(6), (b)(7)(C), (b)(7)(F)

SIGNATURE

DATE

DATE

ORGANIZATION

68th MP Detachment(CID), Camp Bucca,
APO AE 09375

EXHIBIT


O2 Apr 08

CID FORM 94
(Automated)

TOR OFFICIAL HISTORIA ON 26 ACLUL DOLL CID ROI 21403

PHOTOGRAPHIC PACKET

CASE NUMBER: 0021-08-CID579-53598




10-L-0126 ACLU DDII CID ROI 21404

FOR OFFICIAL USE ONLY LAW ENPORCEMENT SENSETIVE PHOTOGRAPHIC PACKET


CASE NUMBER: 0021-08-CID579-53598

NUMBER DESCRIPTION OF PHOTOGRAPH 1 Photo depicting the entrance to Compound 19 2 Photo depicting the Tent 1 3 Photo depicting the Tent 1 4 Photo depicting the south fence of Compound 19 C 5 Photo depicting Compound 19 C (South West Corner) Photo depicting the Compound 19 C (South fence) 6 7 Photo depicting Compound 19 C (South West Corner) 8 Photo depicting Tent 1 (Overhead view) 9 Photo depicting Tent 1 (West E/E) 10 Photo depicting Tent 1 (East E/E) 11 Photo depicting Tent 1 (East E/E) 12 Photo depicting Compound 19 Guard Shack







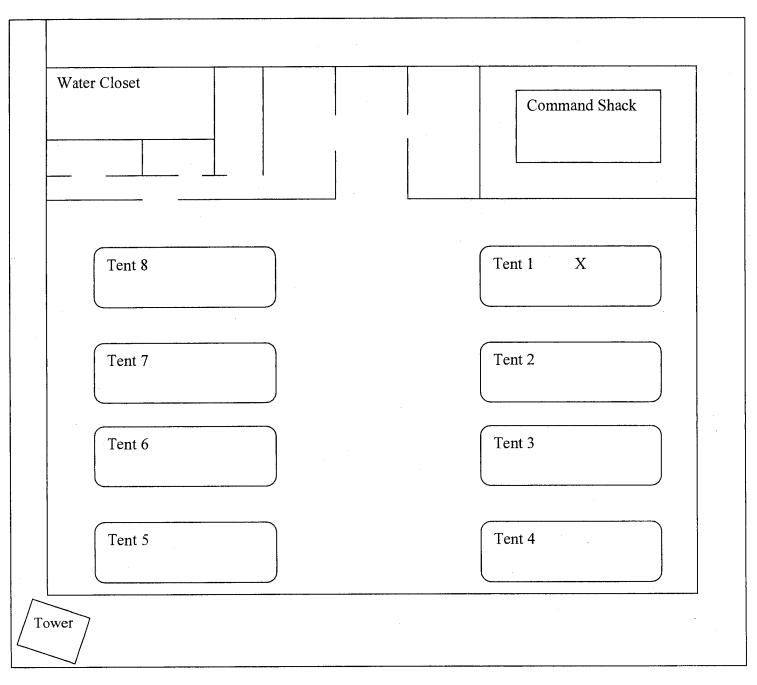


10-L-0126 CLU DDII CID ROI 21419

LAW ENFORCEMENT SENGITIVE

EXMOSIT 7

ROUGH CRIM, SCENE SKETCH OF COMPOUND 1.



LEGEND

X: Location where Detainee MANSUR stopped breathing.

TITLE BLOCK

Case Number: 0021-08-CID579-53598

Offense: Undetermined Death Date/Time: 02 Apr 08, 1200

Location: Compound 19C, Theater

Internment Facility, Camp Bucca, APO AE

09375.

Subject: NONE

Victim: Detainee Ziyad Hamid MANSUR Sketched By: SA b(6), b(7)(C)

Verified By: Mr. b(6), b(7)(C)

NOT TO SCALE

Verified By: Mr. D(0), D(7)(C)

10-L-0126 ACLU DDII CID ROI 21433

AGENT'S	INVESTIGATION	REPORT	ROI NUMBER	0089-08-	-CID112	
	CID Regulation 195-1		PAGE	1 C)F 1	PAGE
DETAILS				_	1-(6)-1-6	7)(C)
b(6), b(7)(C) Ope Institute of Patholo Ziyad Hamid MAN	STIGATION: On 4 Apr 08, the rational Investigations, Office of the state of the sta	of Armed Forces d, Bldg 102, Roc	Medical Exa kville, MD 20	miner (OI 0850 of th Bucca, Ir	FAME), Ane autopsy aq APO A	rmed Forces of Mr. E 09375.
Medical Examiner Rockville, MD 208 manner are pending and prepared a com	08, Dr. (COL) b(6), b(7)(C) (OFAME), Armed Forces Institute 50, conducted the autopsy of 1 g further medical review. Photopact disc (CD) containing all it a copy of the CD containing a ills.)	Mr. MANSUR. ographs from AF mages exposed.	The prelimin FIP exposed d SA b(6), b(7)	3 Researce ary cause igital photo Oobtaine	of death a tographs o ed the fing	dg 102, nd the f the autopsy erprints of
	The official results of the auto on completion. //////////	- •				
	,					·
						•
TYPED AGENT'S NAME	AND SEQUENCE NUMBER	ORGANIZATIO				
(b)(6), (b)(7)(C),	(b)(7)(F)	i	n CID Off n Proving		d, MD 2	1005
b(6), b	10-1	DATE	Apr 08	CID F		434
CID FORM 94 ACLU-RDI 55	FOR OLLAW ENF	ORCEME CENSITIV	NLY —— · ·		00	00056

AGENT'S INVESTIGATION REPORT

ROI NUMBER

0021-08-CID579-53598

CID Regulation 195-1

PAGE 1 OF 1 PAGES

About 1300, 24 Sep 08, SA b(6), b(7)(C) received the Final Autopsy Report, Death Certificate, and Final Toxicology Report from the Office of the Armed Forces Medical Examiner (AFME), Armed Forces Institute of Pathology (AFIP), Washington, D.C. 20306, wherein all efforts to determine the cause and manner of death of Detainee MANSUR, could not be determined. ///LAST ENTRY///

TYPED AGENT'S NAME AND SEQUENCE NUMBER

(b)(6), (b)(7)(C), (b)(7)(F)

ORGANIZATION

41st MP Detachment(CID), Camp Bucca, APO AE 09375

SIGNATURE

(b)(6), (b)(7)(C)

24 Sep 08

EXHIBIT

<u>26 ACLU DDII ¢ID ROI^I21486</u>

CID FORM 94

Protective Marking is Excluded From Automatic Termination (Para 13, AR 34-16)

						TE OF DEATH		,						3-20
Nom d	OF DECEASED u décédé (Nom	et préno	t, First, Middle) ms) d, Hamid		\top	GRADE Grade		,	BRANCH Arme Civilia		ERVICE		de l'	URITY NUMBER Assurance Social
ORGA	NIZATION	Organis				NATION (e.g., Unit	ed Sta	fes)	DATE OF	BIRT		SEX Se	exe	
CID	(b)(6)					Pays			2 Janu					MALE
														_
														FEMALE
	RA	CE F	Race		MARIT	TAL STATUS	Êtat Cir	vil		R	ELIGION Cul	te		
,x	CAUCASOID		Caucasique	SII	NGLE	Célibataire		DIVORCED Divorcé			PROTESTANT Protestant			OTHER (Specify) Autre (Specifier)
	NEGROID		Negriode	MA	ARRIED	Marié	\vdash	SEPARATE	D		CATHOLIC Catholique		x	Sunni-Islam
	OTHER (Spi Autre (Spécifi	-		w	DOWED) Veuf		Séparé			JEWISH	Juif		
NAME	OF NEXT OF	GN	Nom du plus proche	parent			REL	ATIONSHIP TO	O DECEASI	ED	Parenté du déc	éde avec le	e su:	5
STRE	ET ADDRESS	Dom	icilé à (Rue)				СІТ	Y OR TOWN O	R STATE	(Inc	lude ZIP Code)	Ville (C	Code	postal compris)
					MEDI	CAL STATEMEN	IT.	Déclaration	n médical	e				
				CAUSE OF		f (Enter only on				,				INTERVAL BETWEEN ONSET AND DEATH Intervalle entre l'attaque et le décès
DISE	SE OB CONDI	TON DID	ECTLY LEADING TO DEA	TH.		Undeterm	ined						†	14444
			ent responsable de la mort.	,										
ANTE CAU	CEDENT SES	PRIMA Condit	ID CONDITION, IF ANY, LI RY CAUSE ion morbide, s'il y a lieu, mo primaire)									
Sympl précur la mor	seurs de	UNDE TO PR Condit	RLYING CAUSE, IF ANY, (IMARY CAUSE ion morbide, s'il y a lieu, me primaire		E									
-	R SIGNIFICAN		•										T	
	OF DEATH		AUTOPSY PERFORME	D Auto	opsie effe	ectuée	\Box	YES Oui	□ N	0 N				RROUNDING RNAL CAUSES
Condi	NATURAL		MAJOR FINDINGS OF AUTO	OPSY	Concl	usions principales	de l'aut	opsie			causes	extérieures		nt suscitées par des
	Mort naturelle										Mode	or Deat	ın :	Undetermined
\sqcup	ACCIDENT Mort accidente	lle	NAME OF PATHOLOGIS	ST No.	n du noti	nologiste								
7	SUICIDE Suicide		(b)(6)		ua beli	anturall'								
	HOMICIDE Homicide		(b)(6)	100				9 April 2	800			'ES Oui	_	Accident à Avion
DATE Date (b)(6)	OF DEATH de décès (le 2008	(day, mo e jour, le	onth, year) mois, l'année)		PLACE	OF DEATH Lieu	de déc	ès						
	THAVE	VIEWED	THE REMAINS OF THE D	ECEASED /	AND DE	ATH OCCURRED cès est survenu à l	heure	indiquée et à, la	a suite des d	causes	énumérées ci-de	S STATED	ABO	OVE.
(b)(6)	OFFICE	Nom du médicin n	nilitaire ou d	lu médici	in sanitaire	(b)(6)	Titra c	∿u dipl	ômé			
GRAI (b)(6	DF Grade			stallatio		DORESS In	stallatio	on ou adresse						
	DATE Date 9/3/2008 SIGNATURE (b)(6)													
2.6	tate conditions co	etribution !	lication which caused death, bu to the death, but not related to t die, de la blessure ou de la com pribué à la mort, mais n'avant a	he disease or	condition	causing death		e de Aourrie le	de in autre	YPY	1 1° CID	RO	1	21/88

DD1 APR 77 **2064** ACLU-RDI 5578 p.23

EXMOBIT / 2

(REMOVE, REVERSE AND RE-INSERT CARBONS BEFORE COMPLETING THIS SIDE)

	DIS	SPOSITON OF RE	MAINS				
NAME OF MORTICIAN PREPARING REMAINS	GRADE		LICENSE NUMBER AN	ID STATE	OTHER		
installation or address 436 SVC/SVD 116 26th Street, Dover AFI DE 19902	DATÉ						
NAME OF CEMETERY OR CREMATORY	LOCATION OF C	EMETERY OF					
TYPE OF DISPOSTION			DATE OF D	SPOSTION			
REG	GISTRATIO	ON OF VITAL STA	TISTICS				
REGISTRY (Town and Country)	DATE RE	GISTERED		FILE NUMBER			
·				STATE	OTHER		
NAME OF FUNERAL DIRECTOR	ADDRES	S					
SIGNATURE OF AUTHORIZED INDIVIDUAL				· spoker,			

DD FORM 2064, APR 1977 (BACK)

USAPA V1.00



DEPARTMENT OF DEFENSE ARMED FORCES INSTITUTE OF PATHOLOGY WASHINGTON, DC 20306-6000

AFIP-CME-T

All II Chille	
	PATIENT IDENTIFICATION AFIP Accessions Number Sequence
TO:	(b)(6) sequence
10.	Name (b)(6)
OFFICE OF THE ARMED FORCES MEDICAL EXAMINER	BTB MANSUR, ZIYAD HAMID
ARMED FORCES INSTITUTE OF PATHOLOGY	SSAN: Autopsy: (b)(6)
WASHINGTON, DC 20306-6000	Toxicology Accession #: (b)(6)
	Date Report Generated: April 16, 2008
CONSULTATION REPORT ON C	ONTRIBUTOR MATERIAL
AFIP DIAGNOSIS REPORT OF TO	OXICOLOGICAL EXAMINATION
Condition of Specimens: GOOD Date of Incident: (b) /2008 Date R	Received: 4/14/2008
CARBON MONOXIDE: The carboxyhements as determined by spectrophotometry with a limit saturations of 0-3% are expected for non-smokers are 10% are considered elevated and are confirmed by g	nd 3-10% for smokers. Saturations above
VOLATILES: The BLOOD AND VITRE presence of ethanol at a cutoff of 20 mg/dL. No ethanol	
CYANIDE: There was no cyanide detected cyanide is 0.25 mg/L. Normal blood cyanide concer concentrations of cyanide are greater than 3 mg/L.	
DRUGS: The BLOOD was screened for accantihistamines, barbiturates, benzodiazepines, cannadextromethorphan, lidocaine, narcotic analgesics, opsalicylates, sympathomimetic amines and verapamil immunoassay. The following drugs were detected:	binoids, chloroquine, mefloquine, cocaine, biates, phencyclidine, phenothiazines,

This document contains information EXEMPT FROM MANDATORY DISCLOSURE under the FREEDOM OF INFORMATION ACT Exemption No. 6c,d Applies

(b)(6)

(b)(6)

10-L-9126 ACLU DDII CID ROI 21490

25 . SENSITIVE

Medical Examiner

None were found.

•		4.				1
SAME PROPERTY OF	PORFORENSI	C.TO"	· ~ ~ ~ ~ ~ ~ ~ ~ ~ ~ ~ ~ ~ ~ ~ ~ ~ ~ ~	VANTACE !	ON CONTRACTOR	OTTESTING RATE
TO:		FO.				
		Incide				
ARMED FORCES INSTITUTE OF PATHOLOGY ATTN: DIVISION OF PORENSIC TOXICOLOGY		Remai				
BURLDING S4 .		Recovery/TC #: Process Date: 09 Apr 08 ME # (b)(6)				
.6825 16TH STREET, N.W. WASHINGTON, DC 20306-6000	Trocess Date. 05 Apr 08 INE #((D)(O)					
NAME OF PATIENT (Last, First, MI)		SOCIAL SEC	URITY	· AGE	SES	RACE
Mansur, Ziyad Hamid		(b)(6)		41	M	1.
(b)(6)	TIME AND DATE OF DEATH AUTORS					
CO/CO/						
OF SHAMBDICATION A	USTORY (Prescribed	or initialization	in noticette o	ocception room	diners found and	bady, etalisis stratistical
- Canada Cara	- Williams	· ·	- parent p	Constitution, Long.		The same of the sa
A TOTAL PROPERTY OF THE PARTY O	TIES TO	SPECIMEN	THUOMA.	-		BUSMOGRA
LLUNG		GASTRIC	<u> </u>		Box	
FILIVER .	9.	Adipose		. 10.		_
J. Speen	Vitreous		11.			
2 Kidney		URINE		. 12.		
7						
-INCIDENTY ACCIDENT DET	CATLS (Include pertine	ent information re	garding screet	rsite paudopsy	ordinvestigations	(eig.; Whitihopered () 196
0.1-					. (b)(6)
. Detainee		×			1	
					- 1	
}						
PRINTED MAME OF REQUEST	RR/STIT R	SIGNATU	PR WEST		ATTENDED TO	HOSE COSSESSION
(b)(6)	(b)(6)		144		17	b)(6)
(5)(5)		,		9 Apr	04	2/(0)
1545					and and a	
as a Rich ladial had religioned	CE	IAIN OF CU	STODY (CC) Tribania	A ARTHURA	eas resided en al
- REDEASED BYAS			70.17		HOUSE CHIEF	S. SECTED ANSWERSE
(b)(6)	SOMATURE .	D.BI	······	D-OCK LINELDOWN	-	SOLUTION OF THE PARTY OF THE PA
	PRANTED MARKE				}	,
	(b)(6)	-			- 	teceived
			APR 1	4 2008	40 Em	ni Comier
PRINTED RULES TO I						COLOGY TESTING
		ired	J .m 4	4 2008 C	do co	CURED STORAGE
		rage	APK	7 2000	SOU SE	ONICO C. C. C. C.
	BOHATURE					-
PERTED NAME	PRINTED NAME		v		1	. 1
SIGNITURE	SCHATURE				_	
PRINTED HAME	PRINTED HAVE					(
		1999		_	,	•

10-L-0126 ACLU DDII CID ROI 21491

ar-aloren/E



ARMED FORCES INSTITUTE OF PATHOLOGY Office of the Armed Forces Medical Examiner

1413 Research Blvd., Bldg. 102 Rockville, MD 20850 301-319-0000



FINAL AUTOPSY REPORT

Name: BTB Mansur, Ziyad Hamid

SSAN: (b)(6)

Date of Birth: (b)(6)

Date of Death: (b)(6)

Date/Time of Autopsy: 09 APR 2008 @ 1100

Date of Report: 26 AUG 2008

Autopsy No.: (b)(6)

AFIP No.: (b)(6)

Grade: Civilian, Detainee

Place of Death: Iraq

Place of Autopsy: Dover Mortuary

Dover AFB, DE

Circumstances of Death: This 41 year-old detained was being detained in Theater Internment Facility (TIF) Camp Bucca, when as reported, he was observed by another detained to be shaking while sleeping. A detained attempted to wake him and he was noted to be unresponsive. He was carried to compound guards who initiated lifesaving measures. All resuscitative measures were unsuccessful.

Authorization for Autopsy: Office of the Armed Forces Medical Examiner, IAW 10 USC 1471.

Identification: Presumptive identification via review of all accompanying paperwork. Post-mortem fingerprints taken and dental exam performed. Suitable specimen for DNA analysis obtained.

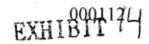
CAUSE OF DEATH: Undetermined

MANNER OF DEATH: Undetermined

FOUO



FOR OFFICIAL USE ONLY and may be exempt from mandatory disclosure under FOIA. DoD 5400.7R, "DoD Freedom of Information Act Program", DoD Directive 5230.9, "Clearance of DoD Information for Public Release", and DoD Life Fig. 5280.9, "Sensitivity and policy Received of 1492 DoD Information for Public Release" apply.



FINAL AUTOPSY REPORT: (b)(6)

BTB Mansur, Ziyad Hamid

EXTERNAL EXAMINATION

The body is that of a well-developed, well-nourished male. The body is approximately 62 ½ inches in length, weighs 152 pounds, and appears compatible with the stated age of 41 years old. The body is cold. Lividity (faint) is fixed on the posterior surface of the body except in the areas exposed to pressure. Rigor is resolving.

The scalp hair is brown/grey with male pattern baldness. Facial hair consists of a beard. The irides are indistinct. The corneae are cloudy. There are scattered petechiae of the upper right eyelid and lower left eyelid. The remaining conjunctivae are pale with no petechiae. The sclerae are white with drying artifact. The oral cavity, external nares, and external auditory canals are free of foreign material or abnormal secretions. The lips are dry. There are no petechiae of the oral mucosa

The chest is symmetric. The genitalia are those of a circumcised adult male. The pubic hair is shaved. The anus is atraumatic.

The upper and lower extremities are symmetric and without clubbing or edema. The fingernails are intact. On the right arm is a 1 x 1-inch scar. On the right knee is a 1 x 1-inch scar. On the left ankle at foot are multiple scars that measure up to 2 inches in maximum dimension.

CLOTHING AND PERSONAL EFFECTS

The body is clad in yellow pants, white pants, white underwear, and white t-shirt (cut). Two identification tags accompany the body.

MEDICAL INTERVENTION

No evidence of medical intervention is present on the body.

RADIOGRAPHS

A complete set of post-mortem radiographs is obtained and demonstrate a radioopaque fragment in the right leg (metal fragment recovered from dense fibrous tissue, photographed and placed in a labeled evidence container).

EVIDENCE OF INJURY

There is no evidence of external or internal recent injury.

INTERNAL EXAMINATION

BODY CAVITIES:

The ribs, sternum, and vertebral bodies are visibly and palpably intact. No excess fluids or adhesions are present in any of the body cavities. The organs occupy their usual anatomic positions.

HEAD (CENTRAL NERVOUS SYSTEM) and NECK:

The galeal and subgaleal soft tissues of the scalp are free of injury. There are no skull fractures. The dura mater and falx cerebri are intact. The leptomeninges are thin and delicate. The unfixed brain weighs 1380 grams and is retained for Neuropathology consultation (see Neuropathology consultation).

ruuu

<u>10-L-0126 ACL</u>U DDII CID ROI 21493

EXHIBIT 14

FINAL AUTOPSY REPORT: (b)(6)

BTB Mansur, Ziyad Hamid

3

The anterior strap muscles of the neck are homogenous and red-brown without hemorrhage (by layer-wise dissection). The thyroid cartilage and hyoid bone are intact. The larynx is lined by intact white mucosa. The tongue is free of bite marks, hemorrhage, or other injuries. The thyroid is symmetric and red-brown, without cystic or nodular change. Incision and dissection of the posterior neck demonstrates no deep paracervical muscular injury and no cervical spinal column fractures.

RESPIRATORY SYSTEM:

The upper airway is clear of debris and foreign material. The mucosal surfaces are smooth, yellow-tan and unremarkable. The right and left lungs weigh 650 and 540 grams, respectively. The pulmonary parenchyma is red-purple exuding moderate amounts of blood. The pulmonary arteries are normally developed and patent without thrombus or embolus.

CARDIOVASCULAR SYSTEM:

The heart weighs 290 grams and is contained in an intact pericardial sac. The heart is retained for cardiovascular pathology consultation (see cardiovascular consultation). The aorta and its major branches arise normally and follow the usual course and are unremarkable. The vena cava and its major tributaries return to the heart in the usual distribution and are free of thrombi.

LIVER & BILIARY SYSTEM:

The 1780 gram liver has an intact, smooth capsule and a sharp anterior border. The parenchyma is tan-brown with the usual lobular architecture. In the right dome is a 3.0 x 3.0 centimeter red nodule. No other abnormalities are seen. The gallbladder contains less than 1 milliliter of bile. The extrahepatic biliary tree is patent.

SPLEEN:

The 250 gram spleen has a smooth, intact, red-purple capsule. The parenchyma is maroon with unremarkable lymphoid follicles.

PANCREAS:

The pancreas is red-tan with a lobulated appearance. No mass lesions or other abnormalities are seen.

ADRENALS:

The right and left adrenal glands are symmetric, with bright yellow cortices and redbrown medullae. No masses or areas of hemorrhage are identified.

GENITOURINARY SYSTEM:

The right and left kidneys weigh 140 and 140 grams, respectively. The external surfaces are intact and smooth. The cut surfaces are dark-red and the cortex is delineated from the medullary pyramids. The pelves are unremarkable and the ureters are normal in course and caliber. The bladder contains scant urine. The prostate and testes are unremarkable.

10-L-0126 ACLU DDII CID RO121494

FINAL AUTOPSY REPORT: (b)(6)

BTB Mansur, Ziyad Hamid

FINAL AUTOPSY DIAGNOSES

- I. No evidence of significant recent trauma
- II. Natural disease:
 - A. Moderate dysplasia of sinoatrial nodal artery and intramural coronary arteries in crest of ventricular septum
 - B. Hemangioma of the liver
- III. Evidence of medical intervention: None
- IV. Identifying marks: As described above
- V. Post-mortem changes: As described above
- VI. Toxicology (AFIP):
 - A. VOLATILES: No ethanol detected in the blood and vitreous fluid
 - B. DRUGS: No screened drugs of abuse/medications detected in the blood
 - C. CARBON MONOXIDE: The carboxyhemoglobin saturation in the blood was less than 1%
 - D. CYANIDE: No cyanide was detected in the blood

OPINION

This 41 year-old detainee, Ziyad Hamid Mansur, was, by report, observed to be shaking while sleeping. When another person attempted to wake him, he was noted to be unresponsive. At autopsy examination, there is no evidence of recent blunt force injury, sharp force injury, or gunshot wounds. The metal fragment recovered from the right leg is consistent with remote injury. The petechiae of the eyelids are non-specific; however, asphyxia cannot be completely excluded. Cardiovascular pathology consultation was significant for dysplasia of the nodal and intramural coronary arteries. However, the correlation between sudden death and this finding in the absence of significant scarring is unclear. Microscopic examination was non-contributory. Neuropathology consultation was non-contributory. The toxicology screen was negative. With no evidence of recent injury, negative toxicology, and non-contributory microscopic examination (including the heart and brain) the cause of death is undetermined. Thus the manner of death is undetermined.

(b)(6)		(b)(6)	
			8
(b)(6)	Medical Examiner	26 Km	

10-L-0126 ACLU DDII CID ROI 21495

If additional information becomes available that necessitates a change in the cause and manner of death, EXHIBIT/4