#### FOR OFFICIAL USE ONLY

Law Enforcement Sensitive

Report Prepared By:  $\overline{b(6)}, \overline{b(7)(C)}$ 

Special Agent

Report Approved By:

b(6), b(7)(C)

Special Agent in Charge

DISTRIBUTION:

DIR, USACRC, FORT BELVOIR, VA (ORIGINAL)

AFIP DOVER PORT MORTUARY, DOVER AFB, DE

AOPS, 22D MP BN (CID), CAMP VICTORY, APO AE 09342

CDR, 22ND MP BN (CID)(FWD), CAMP VICTORY, IRAQ, APO AE 09342

(EMAIL ONLY)

CDR, 3D MP GRP (CID), FORT GILLEM, GA 30297

CDR, 86TH MP DET (CID), 22ND MP BN (CID), CAMP SLAYER, BAGHDAD,

IRAQ, APO AE 09342 (EMAIL ONLY)

FOB CDR, CAMP CROPPER, BAGHDAD, IRAQ, APO AE 09342 (EMAIL ONLY)

FSO, 22ND MP BN (CID), CAMP VICTORY, BAGHDAD, IRAQ, APO AE 09342

(EMAIL ONLY)

OPS, 22ND MP BN (CID), CAMP VICTORY, BAGHDAD, IRAQ, APO AE 09342

PM, CAMP VICTORY, IRAQ, APO AE 09344 (EMAIL ONLY)

OAFME, AFIP, ROCKVILLE, MD PMO, MNC-I, ATTN: COI**b(6), b(7)(C)**CAMP VICTORY, IRAQ APO AE 09342

(EMAIL ONLY)

CDR, 535TH MP BN, CAMP CROPPER, IRAQ, APO AE 09342 (EMAIL ONLY)

FILE

#### FOR OFFICIAL USE ONLY

Law Enforcement Sensitive

**ACLU DDII CID ROI 25833** 

CID Regulation 195-1

ROI NUMBER 0024-07-CID789-23670

PAGE 1 OF 9 PAGES

DETAILS

BASIS FOR INVESTIGATION:

About 1610, 26 May 07, this office was notified by Military Police Investigations (MPI), Theater Internment Facility (TIF), Camp Cropper, Iraq, APO AE 09342 (CCI), of the death of a detainee.

About 1659, 26 May 07, SA coordinated with SGT b(6), b(7)(C) and SGT b(7)(C) and SGT b(7)(C) and SGT b(7)(C) and SGT b(7)(C) and SGT

conducted an examination of the remains of Mr. MAHMOUD in Between 1710 and 1729, 26 May 07, SA the Emergency Room (ER), of the 31st Combat Support Hospital (CSH), CCI. Initial examination revealed Mr. MAHMOUD was in a supine position on a hospital gurney, covered in wool type construction blankets. After removal of the blankets, it was noted what appeared to be an endotracheal tube protruded from Mr. MAHMOUD's mouth with adhesive medical type tape holding the tube in place and a syringe was attached to an intravenous (IV) line. One end of the IV line was connected to an almost empty IV bag which had been placed on Mr. MAHMOUD's abdomen; the other end of the IV line was embedded in a vein in Mr. MAHMOUD's right arm. The IV line was secured to Mr. MAHMOUD's right arm with what appeared to be clear tape and a purple gauze type wrap, a small amount of blood was noted (most likely caused by insertion of the needle when Mr. MAHMOUD's IV was started). A white in color t-shirt covered the right shoulder of Mr. MAHMOUD and appeared to have been cut away during the performance of life-saving measures. Numerous adhesive leads were attached to Mr. MAHMOUD's chest and abdomen. Two large adhesive MEDTRONIC Physio-Control QUICK-COMBO Pacing/Defibrillation/ECC Electrodes had been attached to Mr. MAHMOUD's chest, one electrode was attached to the left side of his rib cage with a black wire attached to the base of the electrode which ran across Mr. MAHMOUD's abdomen. The second electrode was attached to the right side of Mr. MAHMOUD's chest and a black wire attached to the electrode's base extended down Mr. MAHMOUD's right side, where both black wires were attached together, but were disconnected from the defibrillator at the time of examination. An orange, white, and black in color bracelet which read "Insulin Dependent Diabetic" was wrapped around Mr. MAHMOUD's left wrist. A small smear of what appeared to be blood was located on the right side of Mr. MAHMOUD's abdomen. Mr. MAHMOUD had two large scars on the right side of his body, one scar appeared circular in shape and was located on Mr. MAHMOUD's right hip, and the second scar appeared oval in shape and was located on the top of Mr. MAHMOUD's right knee. Both scars were completely healed and appeared to be from old injuries Mr. MAHMOUD had sustained. Further, Mr. MAHMOUD had a large callous on the top of his right foot and was missing the fifth digit (small toe of his right foot). No physical injuries, abnormal bruising, or unusual discoloration was noted at the time of the examination. Livor Mortis was present along the posterior of Mr. MAHMOUD's appendages and torso, but

TYPED AGENT'S NAME AND SEQUENCE NUMBER

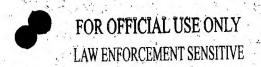
SA

SIGNAT

SI

FOR OFFICIAL ACTION DOLL CID ROL 25834

CID FORM 94 ACLU-RD4-5557 p.2 LAW ENFORCEMENT SENSITIVE



CID Regulation 195-1

ROI NUMBER

0024-07-CID789-23670

PAGE 2 OF 9 PAGES

Rigor Mortis had not set in. The only personal items with Mr. MAHMOUD's remains at the time of examination were his prescribed medications in a plastic zip-lock type bag, his ISN/Identification bracelet, the "Insulin Dependent Diabetic bracelet" Mr. MAHMOUD was wearing, and the clothing Mr. MAHMOUD had entered the 31st CSH in. No items of evidentiary value were discovered during the examination. SA (6), 6(7)(C) exposed photographs of the remains of Mr. MAHMOUD at the 31st CSH, CCI, utilizing a Kodak EasyShare V530 Zoom Digital Camera. (See Photographic Packet for details)

About 1745, 26 May 07, SA and SA b(6), b(7)(C)
MAHMOUD's remains to SFCb(6), b(7)(C)
TIF N this office, authorized release of Mr. MAHMOUD's remains to SFCb(6), b(7)(C)

TIF NCOIC, CCI, for transport to Mortuary Affairs,
Sather Air Base, Iraq. SFCb(6), b(7)(C) provided documentation pertaining to Mr. MAHMOUD's death. (See Deceased Personnel Packet for details)

coordinated with LTCb(6), b(7)(C)Primary Care Physician, About 1800, 26 May 07, SA Detainee Medical Center (DMC), 31st CSH, CCI, regarding Mr. MAHMOUD's medical treatment in the DMC. LTCb(6), b(7)(C)stated Mr. MAHMOUD had been previously diagnosed with Insulin Dependent Diabetes, High Blood Pressure, and High Cholesterol. LTC b(6), b(7)(C) stated due to the DMC's printer being down a printed Medication Profile pertaining to all medications prescribed to Mr. MAHMOUD was unavailable, but LTCb(6), b(7)(C) provided a verbal listing of all current medications prescribed to Mr. MAHMOUD which included:

Medication	Dosage	Frequency
	5 Milligrams (MG)	2 pills/twice a day
INSULIN	Not Provided	Not Provided
LISINOPRIL		Once a day
ASPIRIN	81 MG	Once a day
METFORMIN	500 MG	2 pills/twice a day
PAROXETINE/PAXIL	20 MG	Once a day
MULTI-VITAMIN	Not Provided	Once a day
FLOMAX	.4 MG	Once a day
LASIX	20 MG	Once a day
COCOR	20 MG	Once a day
ATENALOL	50 MG	Once a day
WI PLANTOR		

LTCb(6), b(7)(C) stated Mr. MAHMOUD was brought into the DMC by the trauma team and was coded between 1400 and 1434, 26 May 07, at which time, code was continued while Mr. MAHMOUD was transported by the trauma team to the 31st CSH for additional life saving measures. LTCb(6), b(7)(C) stated most of the staff who had assisted with the code for Mr. MAHMOUD had been released for the day, but

TYPED AGENT'S NAME AND SEQUENCE NUMBER

ORGANIZATION:

86th MP DET (CID) (FWD)

CAMP CROPPER, BAGHDAD, IRAQ

SIGNATURE

b(6), b(7)(C), b(7)(F)

7 Jun 07

CID FORM 94 ACLU-R1045657 p.3 LAW ENFORCEMENT SENSITIVE





CID Regulation 195-1

**ROI NUMBER** 0024-07-CID789-23670

PAGE 3 OF 9 PAGES

LTC b(6), b(7)(C) provided a list of names and stated the majority of the personnel would return to duty on 27 May 07. The personnel on duty during Mr. MAHMOUD's emergency treatment included:

Physician, DMC, 31st CSH, CCI; MAJb(6), b(7)(C)

CPTb(6), b(7)(C) Physician, DMC, 31st CSH, CCI;

coib(6), b(7)(C)Physician, DMC, 31st CSH, CCI;

MAJ b(6), b(7)(C) Physician, DMC, 31st CSH, CCI;

SPCb(6), b(7)(C) Emergency Medical Technician (EMT), DMC, 31st CSH, CCI;

EMT, 31<sup>st</sup> CSH, CCI; SPCb(6), b(7)(C)

spcb(6), b(7)(C)EMT, DMC, 31<sup>st</sup> CSH, CCI;

SPC b(6), b(7)(C)EMT, DMC, 31st CSH, CCI.

EMT, DMC, 31st CSH, CCI, who stated he had set up was able to interview SGT b(6), b(7)(C) the intubation for Mr. MAHMOUD, the medications the physicians needed during the code, and provided CPR to Mr. MAHMOUD from the DMC to the CSH. Further, SA EMT, DMC, 31st CSH, CCI, who stated he had started Mr. MAHMOUD's IV, checked Mr. MAHMOUD's blood sugar, and helped the physicians with medical supplies during the code.

About 1900, 26 May 07,  $SA^{b(6)}$ ,  $b(7)(C)_{and} SA^{b(6),b(7)(C)}$  coordinated with MAJb(6), b(7)(C)Charge (OIC), CCI, for the interview of Mrb(6), b(7)(C)son of Mr. MAHMOUD, who was present when Mr. MAHMOUD collapsed.

Between 1925 and 1955, 26 May 07, SA with assistance from Mr. b(6), b(7)(C) b(6), b(7)(C) Interpreter, L3 Communications, CCI, interviewed Mr.b(6), b(7)(C) who signed the Notification Before Questioning waiver and indicated he wanted to answer questions. Mr. b(6), b(7)(C) stated he and his father, Mr. MAHMOUD lived together at CCI. Mr. b(6), b(7)(C) tated he and Mr. MAHMOUD were sitting, talking with a group of other internees in their living area. Mrb(6), b(7)(C) stated his father was talking about the "happy bus" and about his son (NFI) who was killed six months ago. Mr. MAHMOUD was saying how he wished he could go home and protect his family because innocent people were being killed everyday. Mr. b(6), b(7)(C) stated it was around this time Mr. MAHMOUD collapsed. Mr b(6), b(7)(C) stated Mr. MAHMOUD had been sick since 1990 and when Mr. MAHMOUD's sugar levels were too high or too low he would often

TYPED AGENT'S NAME AND SEQUENCE NUMBER

ORGANIZATION 86th MP DET (CID) (FWD)

 $_{SA}b(6), b(7)(C), b(7)(F)$ 

CAMP CROPPER, BAGHDAD, IRAQ

SIGNATURE

7 Jun 07

FOR OFFICIAL ASE ONLY DOLL

CID FORM 94 ACLU-R 24-55-57 p.4

000007

CID Regulation 195-1

ROI NUMBER

0024-07-CID789-23670

PAGE 4 OF 9 PAGES

collapse, but Mr. MAHMOUD had never expressed he was sick before. Mr. b(6), b(7)(C) tated he rushed to Mr. MAHMOUD who stated "I'm so sick, I think I'm dying". Mr. b(6), b(7)(C) stated a group of people helped him carry Mr. MAHMOUD out of Building 1 (their assigned living area), but he was unsure who those people were because he was focused on his father. Mr. b(6), b(7)(C) stated Mr. MAHMOUD was not conscious or talking while being carried to the gate and Mr. b(6), b(7)(C) stated Mr. MAHMOUD's skin color had changed completely. Mr. MAHMOUD was taken to the hospital, but Mr. b(6), b(7)(C) was not allowed to go to the hospital with Mr. MAHMOUD. Mr. b(6), b(7)(C)stated, the Chief (NFI) of the compound had told him Mr. MAHMOUD was going to be okay; but later Mr. b(6), b(7)(C) was brought from where he lives to an interview room, where he was informed Mr. MAHMOUD had died. During the interview Mr. b(6), b(7)(C) prepared a rough sketch of Building 1 and stated the group of internees had been talking in the back corner where both Mr. MAHMOUD's and Mr. b(6), b(7)(C) bedding was located at the time of Mr. MAHMOUD's collapse. (See Notification Before Questioning and Rough Sketch of Building 1 for details)

AGENT'S COMMENT:

During the course of the interview Mr. b(6), b(7)(C) appeared sad, sniffled often, and seemed to have been crying prior to the interview, but Mr. b(6), b(7)(C) lid not cry during the interview. Mr. b(6), b(7)(C) appeared extremely concerned about his family being notified of their father's death. Mr. b(6), b(7)(C) stated two of his brothers were currently attending the Solamania Police Academy. Mr. b(6), b(7)(C) requested his brothers be notified of Mr. MAHMOUD's death in order to notify their mother (NFI) who resides in Ramadi, Iraq. Further, the "happy bus" is a common phrase used by internees of CCI and refers to the bus used to transport released personnel out of CCI and back to their families.

About 1910, 26 May 07, SA b(6), b(7)(C) coordinated with SGT b(6), b(7)(C) Radio Transmitter and Operator (RTO), 324th MP BN, Tactical Operations Center (TOC), Camp Remembrance II, CCI, and obtained a copy of the video file of the incident where Mr. MAHMOUD collapsed and the medical emergency began.

#### AGENT'S COMMENT:

Attempts to obtain data from or open the video file from the CD failed every attempt and a new copy will be obtained for review by this office.

About 1413, 27 May 07, SA coordinated with DMC personnel to determine each staff member's role in the life saving measures performed on Mr. MAHMOUD.

LTCb(6), b(7)(C) stated she assisted with "bagging" the victim (resuscitation efforts);

MAJ b(6), b(7)(C) stated he conducted chest compressions and assisted CPT b(6), b(7)(C) with the Advanced Cardiac Life Support (ACLS) cards;

TYPED AGENT'S NAME AND SEQUENCE NUMBER

ORGANIZATION

86th MP DET (CID) (FWD)

CAMP CROPPER, BAGHDAD, IRAQ

SIGNATURE

(6), b(7)(C)

 $_{SA}b(6), b(7)(C), b(7)(F)$ 

7 Jun 07

CID FORM 94 ACLU-R04.5557 p.5 AW ENFORCEMENT SENSITIVE

000008

'CID Regulation 195-1

ROI NUMBER

0024-07-CID789-23670

PAGE 5 OF 9 PAGES

DETAILS

CPT b(6), b(7)(C) stated he was the code leader, he noted Mr. MAHMOUD's pupils were fixed and dilated, he intubated Mr. MAHMOUD, and followed the instructions provided on the ACLS cards;

COL b(6), b(7)(C) stated he assisted with transferring Mr. MAHMOUD from the litter and he pulled medical information from the DMC/CSH database as necessary during Mr. MAHMOUD's treatment;

MAJ stated he assisted with compressions, bagging Mr. MAHMOUD, and with the ACLS cards;

SPC b(6), b(7)(C) stated he went to the compound to retrieve Mr. MAHMOUD and assisted with transporting Mr. MAHMOUD from the compound to the DMC;

SPC b(6), b(7)(C) stated he responded to the compound, a litter was brought in, at which time Mr. MAHMOUD was conscious, but then lost consciousness, a check of Mr. MAHMOUD's pupils revealed they were fixed and dilated, at which point Mr. MAHMOUD was loaded on the litter and transported to the DMC via ambulance (which took approximately one minute);

SPC b(6), b(7)(C) stated he started Mr. MAHMOUD's IV, loaded Mr. MAHMOUD onto the litter and assisted with transporting Mr. MAHMOUD to the DMC for emergency treatment.

#### AGENT'S COMMENT:

ACLS cards are a set of instructions which provide specific steps which should be taken during the treatment of adult victims of cardiac arrest or other cardiopulmonary emergencies. All the physicians agreed Mr. MAHMOUD did not exhibit any signs of life from the time he entered the DMC through the time he was transported to the CSH. Further, SPC b(6), b(7)(C) B1st CSH, DMC, CCI, was not on duty at the time and would be interviewed at a later date regarding her role in the medical treatment provided to Mr. MAHMOUD at the DMC on 26 May 07.

About 1430, 27 May 07, SA coordinated with SGT who provided a copy of the Guard-Roster for Compound 2, 26 May 07, detailing all personnel on duty at the time of Mr. MAHMOUD's death.

Between 1450 and 1614, 27 May 07, SA onducted interviews of Compound 2 guard force personnel who were on duty 26 May 07, regarding their observations and roles pertaining to the death of Mr. MAHMOUD. The following guard force personnel were verbally interviewed and observed Mr. MAHMOUD being carried out of Building 1:

SSGb(6), b(7)(C) 634<sup>th</sup> BSB, CCI, stated he was the shift leader and was in the Command Post (CP) when he observed a lot of detainees in one area in Zone B. SSGb(6), b(7)(C) exited the CP and

TYPED AGENT'S NAME AND SEQUENCE NUMBER

ORGANIZATION

86th MP DET (CID) (FWD)

 $_{SA}b(6), b(7)(C), b(7)(F)$ 

CAMP CROPPER, BAGHDAD, IRAQ

SIGNATURE

AIE \_

EXHIBIT

b(6), b(7)(C)

7 Jun 07 POR OFFICIAL ASE ONLY DOIL CID ROL 25838

OR OF ENFORCEMENT SENSITIVE



ROI NUMBER

... 0024-07-CID789-23670

PAGE 6 OF 9 PAGES

DETAILS

heard a lot of verbal communication and noise coming from Zone B. He radioed the CP and requested the camera to Building 1 be flipped on.  $SSG_{b(6)}$ , b(7)(C) was informed there was a large gathering in a corner of Building 1. The CP radioed there appeared to be a "beat down" occurring in the compound. The guards covered down and started ordering everyone out of the building at which point people started "pouring" out of Building 1. SSG b(6), b(7)(C) stated four detainees had grabbed the victim and carried him to the Sally Port saying "he's sick, he's sick". SSG b(6), b(7)(C) called the CP to make sure the building was clear and had the door to building I locked. Everyone was ordered to the recreation yard and the living zone was locked. A head count was started of all detainees present from the compound. SSG b(6), b(7)(C) stated four guards and the Chief of the compound accompanied him into the living area to inspect for any signs of a struggle, but the search met with negative results. Upon completion of the search SSGb(6), b(7)(C) observed trauma taking the victim out of the compound and the head count had been completed, minus the detainee who had been taken out for medical treatment. SSGb(6), b(7)(C) stated the TOC had burned a compact disk of the video regarding this incident. Further, SSG b(6), b(7)(C) stated he was notified the detainee had died, but no information was provided to the detainees at the time of notification since the son needed to be notified first.

634th BSB, CCI, stated he received a radio call from Cat Walk A who SPCb(6), b(7)(C)stated there was yelling and screaming coming from Zone B and it appeared a "beat down" was in progress. SPCb(6), b(7)(C) stated the detainees' son and a couple other detainees brought the victim out to the Sally Port. The detainees were sent to the recreation yard, a head count was called for, and Zone B was locked down. SPCb(6), b(7)(C) stated he went inside to check for signs of a struggle, but did not find any signs indicating struggle had occurred. The Medics arrived, loaded the detainee on a litter, and the litter was loaded on a wheeled cart. SPCb(6), b(7)(C) stated it looked like the detainee was already dead since his eyes were rolled back in his head. The detainee was transported to the DMC and the guard force was later notified the detainee had died. SPCb(6), b(7)(C) stated the guards were unable to release the information regarding the detainees death until the son had been notified.

SGTb(6), b(7)(C) 534<sup>th</sup> BSB, CCI, stated he had received a radio call from a Cat Walk guard requesting the camera in Building 1 be turned on. SGT b(6), b(7)(C) stated he observed what appeared to be a meeting of approximately 20 – 25 detainees in the back of Building 1. SGT b(6), b(7)(C)<sub>stated</sub> everything appeared peaceful and he dispatched his observations to the Cat Walk via radio. SGTb(6), b(7)(C) stated he had continued to watch the camera for about 2 to 3 more minutes when he noticed a group in the back right corner. of building 1. The group appeared appeared to be pushing and swinging. SGT b(6), b(7)(C) tated he notified the zone representative and informed him of what appeared to be a "beat down" in progress. SGTb(6), b(7)(C) called the TOC and requested they record what was occurring in Building 1. SGTb(6), b(7)(C) stated the camera showed numerous people exiting the building and three detainees carrying another detainee on a blanket to the door. SGT b(6), b(7)(C) notified the zone Representative of his observations. The detainee being carried was taken to the Sally Port and SGT b(6), b(7)(C) notified medical personnel and the Detainee Operations Center (DOC), CCI.

TYPED AGENT'S NAME AND SEQUENCE NUMBER

b(6), b(7)(C), b(7)(F)

ORGANIZATION

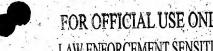
86th MP DET (CID) (FWD)

CAMP, CROPPER, BAGHDAD, IRAQ

SIGNATUR

7 Jun 07

FOR OFFICIAL ONLD DIL FICIAL USE ONLY ENFORCEMENT SENSITIVE



# FOR OFFICIAL USE ONLY LAW ENFORCEMENT SENSITIVE

## AGENT'S INVESTIGATION REPORT

CID Regulation 195-1

ROI-NUMBER

0024-07-CID789-23670

PAGE 7 OF 9 PAGES

The following guard force personnel were verbally interviewed and provided no information which would assist with this investigation:

634th Base Support Battalion (634th BSB), CCI;

634<sup>th</sup> BSB, CCI;

634<sup>th</sup> BSB, CCI; sgtb(6), b(7)(C

324<sup>th</sup> MP BN, CCI; sp(b(6), b(7)(C)

spcb(6), b(7)(C)634<sup>th</sup> BSB, CCI;

SPCb(6), b(7)(C)634<sup>th</sup> BSB, CCI;

sgtb(6), b(7)(C)634<sup>th</sup> BSB, CCI;

634th BSB, CCI; spcb(6), b(7)(C)

634th BSB, CCI; spcb(6), b(7)(C)

SPCb(6), b(7)(C)634<sup>th</sup> BSB, CCI;

.634<sup>th</sup> BSB, CCI. sgtb(6), b(7)(C)

AGENT'S COMMENT:

SAb(6), b(7)(C) arrived to Compound 2 and assisted SAb(6), b(7)(C) with the remaining Cat Walk and CP guard interviews. Several personnel on the guard roster were not on duty or were on special assignments and would be canvassed at a later date.

About 1450, 27 May 07, SA<sup>b(6), b(7)(C)</sup>coordinated with SSGb(6), b(7)(C) NCOIC, Patient Administration Division (PAD), 31st CSH, CCI, and obtained a copy of Mr. MAHMOUD's medical treatment record. (See Medical Record for details)

About 1503, 27 May 07, SAb(6), b(7)(C) coordinated with Dr. (MAJ) b(6), b(7)(C) Physician, 31st CSH, CCI, who related he received the victim from the DMC, CCI. Mr. MAHMOUD had already received two doses of epinephrine, had been intubated, and was being administered Cardio Pulmonary Resuscitation (CPR) upon o(6), b(7)(C) stated he continued treatment utilizing an Automated Electronic Defibrillator arrival to the CSH. Dr.

TYPED AGENT'S NAME AND SEQUENCE NUMBER

ORGANIZATION 86<sup>th</sup> MP DET (CID) (FWD)

b(6), b(7)(C), b(7)(F)

CAMP CROPPER, BAGHDAD, IRAQ

SIGNATURE

7 Jun 07

CID FORM 94 ACLU-RD105557 p.8 R OFFICIAL USE ONLY LAW ENFORCEMENT SENSITIVE

000011

CID Regulation 195-1

ROI NUMBER 0024-07-CID789-23670

PAGE 8 OF 9 PAGES

(AED). Dr subsequently discontinued treatment and pronounced Mr. MAHMOUD deceased at 1459, 26 May 07. Dr (6), b(7)(C) stated the duration of treatment was about 40 minutes and after a review of Mr. MAHMOUD's medical history, Dr (6), b(7)(C) concluded it was his opinion Mr. MAMOUD's death was natural.

About 1719, 27 May 07, SA b(6), b(7)(C) sent a Request For Assistance (RFA) to Special Agent in Charge (SAC) b(6), b(7)(C) Aberdeen Proving Ground (APD) CID, MD, requesting attendance at, and collection of all pertinent documentation generated from Mr. MAHMOUD's autopsy. A copy of Mr. MAHMOUD's medical records were included for review by the Armed Forces Institute of Pathology (AFIP).

About 1215, 29 May 07, SA coordinated with SPC b(6), b(7)(C) United States Air Force (USAF) Trauma Team Member, CCI, who stated an ambulance run report was completed for each emergency call an ambulance responds to. SPC b(6), b(7)(C) further stated the ambulance run reports were maintained in the DMC, but were only able to be released at night while the trauma team was on duty.

and SPC b(6), b(7)(C) About 0235, 30 May 07, SA coordinated with SGT b(6), b(7)(C)b(6), b(7)(C) Trauma Team, 329th Medical Company (329th MC) (Ambulance), United States Army Reserve Center #3, 1928 Road, Erie, PA 54656-4054, who provided a copy of the Ambulance Run Report, 28 May 07, pertaining to Mr. MAHMOUD's medical emergency transport. SGT b(6), b(7)(C) stated he and SPC b(6), b(7)(C) (the ambulance driver) arrived to the DMC, CCI, after being notified of an assault. SGT b(6), b(7)(C) stated upon arrival to the DMC, the ambulance crew was notified it was not an assault, but a heart attack. DMC personnel had already intubated Mr. MAHMOUD, were conducting CPR, administering medications, and had shocked Mr. MAHMOUD once with the defibrillator paddles. DMC personnel released Mr. MAHMOUD to the trauma team for transport to the 31<sup>st</sup> CSH. SGT b(6), b(7)(C) stated CPR was conducted continuously en route to the 31<sup>st</sup> CSH by himself and SGTb(6), b(7)(C) Upon arrival to the 31<sup>st</sup> CSH, Mr. MAHMOUD's care was transferred to the 31st CSH, who had been notified and were standing by for a heart attack patient. SGTb(6), b(7)(C) stated at no time during transport did Mr. MAHMOUD respond or have any vital signs: SPCb(6), b(7)(C) stated she was the driver of the ambulance and she and SGTb(6), b(7)(C) had been called off stand by for an assault. Upon arrival to the DMC SPCb(6), b(7)(C) observed life saving procedures had been started. SPCb(6), b(7)(C) stated she and SGTb(6), b(7)(C) stood by until Mr. MAHMOUD was released for transport to the 31st CSH. SPC b(6), b(7)(C) received a white sheet of paper detailing all medical treatment provided by the DMC from SPC b(6), b(7)(C) SPC b(6), b(7)(C) stated during transport SGT b(6), b(7)(C) conducted chest compressions while SGT b(6), b(7)(C) continuously bagged the patient. The patient was brought into the 31st CSH and SPCb(6), b(7)(C) provided the piece of paper to a Physician on the Emergency Room (ER) staff at the 31st CSH. SPCb(6), b(7)(C) stated she did not know the Physician's name. SPC b(6), b(7)(C)<sub>was</sub> unable to describe the Physician and was not aware of what happened to the piece of paper containing all treatment conducted by the DMC. (See copy of Emergency Care Services Report for details)

TYPED AGENT S NAME AND SECOLINGE NOMBER	ORGANIZATION 86 <sup>th</sup> MP DET (CID) (FWD)
	CAMP CROPPER, BAGHDAD, IRAQ
b(6), b(7)(C)	7 Jun 07
CID FORM 94 FOR OFFICE	LUSE ONLY



# FOR OFFICIAL USE ONLY LAW ENFORCEMENT SENSITIVE



## AGENT'S INVESTIGATION REPORT

ROI NUMBER

0024-07-CID789-23670

CID Regulation 195-1

PAGE 9 OF 9 PAGES.

DETAILS

About 1520, 7 Jun 07, SA conducted additional canvass interviews of Compound 2 guard force personnel who were on duty 26 May 07, regarding their observations and roles pertaining to the death of Mr. MAHMOUD. The following Soldiers were verbally interviewed and provided no information which would assist with this investigation:

SPCb(6), b(7)(C)634<sup>th</sup> BSB, CCI;

SPCb(6), b(7)(C) 534<sup>th</sup> BSB, CCI;

SGT<sub>b</sub>(6), b(7)(C) 634<sup>th</sup> BSB, CCI;

TYPED AGENT'S NAME AND SEQUENCE NUMBER

b(6), b(7)(C), b(7)(F)

ORGANIZATION

86th MP DET (CID) (FWD)

CAMP CROPPER, BAGHDAD, IRAQ

SIGNATURE

 $\overline{b}(6), b(7)(C)$ 

7 Jun 07

ID BOI 25042

CID FORM 94 ACLU-傑的で第57 p.10

FOR OFFICIAL USE ONLY
LAW ENFORCEMENT SENSITIVE

000013

#### PERSONAL DATA REPORT

#### GENERAL INFORMATION

Dossier: {D2B0A52F-2CEB-49A4-95D7-

D81E507FB26E}

Enroll Date: 1/14/2006 5:25:08 AM

Enrollment IRQ:43RD MP:TIF:ABU GHRAIB

Station:

Person Type:

Title:

Name (F,M,L,T): NAFFA IBRAHIM MAHMOUD ()

Full Name:

Native Full

Name:

WMD Category:

Operational Status:

Occupation:

National ID #: b(6), b(7)(C)

Gender: MALE

Race:

Hair Color: BALD

Eye Color: BROWN

Build: MEDIUM/AVERAGE

Height (in):

Min: 67

Max:

Weight (lb):

Min: 164

Max:

#### PERSONAL DATA

Birthdate: 02JAN1954

Death Date:

Religion: ISLAM-SUNNI

Primary IRAQ

Nationality:

2nd Nationality:

Ethnicity: ARAB

Marital Status: MARRIED

Personnel Status: CIVILIAN

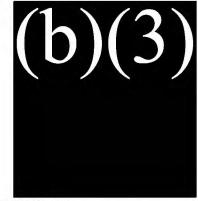
WATCH LIST

**ALIASES** 

PLACE OF BIRTH

Birthplace: RAMADI, , ANBAR, IRAQ

#### **PHOTOGRAPH**



ON ALERT? NO

Duplicate Record: See BAT GUID 76F22D53-E3A1-4861-8214-E951D8BCADBA

FOR OFFICIAL USE ONLY

0024 07 CID789 23670

LAW ENFORCEMENT SENSITIVE

**ID NUMBERS** 

ID Number Type

**ID Number** 

ISN

b(6), b(7)(C)

CAPTURE TAG

7898

CAPTURE INFORMATION

**Evacuation Date:** 

MP Number:

Capture Date: 040445ZJAN2006

Capture Unit: 2MEF

Place: IRAQ, ANBAR, ANBAR, RAMADI,

Documents: PERSONAL ID, DRIVERS LICENSE, MISC PAPERS, PASSPORT

Circumstances: WEAPONS CACHE LOCATED ON FAMILY LAND, SUSPECTED INVOLVEMENT IN

INSURGENT ACTIVITIES

Weapons/Equip: CD, WATCH.

INDIVIDUAL STATUS INFORMATION

JITF-CT Classification

U.S. Relationship Status

DoD Relationship Status

PASSPORT INFORMATION

Type

Number

Expiration Issue Date Date

Country

Authority

PERSONAL TRAITS

LANGUAGE(S)

Language Name:

Language Proficiency

Is Native Language

ARABIC, MODERN STANDARD Comments:

NATIVE PROFICIENCY

YES

ADDRESSES

**EMPLOYMENT HISTORY** 

- PRESENT; ; CONSTRUCTION SUPERVISOR; ; ; ; ; ; ;

MILITARY SERVICE HISTORY

- PRESENT; AR; PRIVATE; ; ; ; ; ; ; ;

PHONE NUMBERS

Type

Area Code

Phone #

Ext.

VEHICLE INFORMATION

**RELATIVES** 

Relation

First

Middle

Last

Maiden

Birthdate

#### **EPW SCREENING REPORT**

**PERSONAL** 

MP Number:

**Evacuation Date:** 

Screening DTG: 162300ZJAN2006

Name (F,M,L,T): NAFFA IBRAHIM MAHMOUD ()

Gender: MALE


Service/ID #: b(6), b(7)(C)

Birthdate: 02JAN1954

Marital Status: MARRIED

Status: CIVILIAN

**PHOTOGRAPH** 



ON ALERT? NO

Duplicate Record: See BAT GUID 76F22D53-E3A1-4861-8214-

E951D8BCADBA

ALIASES

PLACE OF BIRTH

Birthplace: RAMADI, , ANBAR, IRAQ

**ID NUMBERS** 

ID Number Type

**ID Number** 

ISN

b(6), b(7)(C

CAPTURE TAG

7898

CAPTURE INFORMATION

**Evacuation Date:** 

MP Number:

Capture Date: 040445ZJAN2006

Capture Unit: 2MEF

Place: IRAQ, ANBAR, ANBAR, RAMADI,

Documents: PERSONAL ID, DRIVERS LICENSE, MISC PAPERS, PASSPORT

Circumstances: WEAPONS CACHE LOCATED ON FAMILY LAND, SUSPECTED INVOLVEMENT IN

**INSURGENT ACTIVITIES** 

Weapons/Equip: CD, WATCH.

DETENTION INFORMATION

Present: NO

Arrival Date:

Location:

Detainee Review Board Date:

ICRC Level:

MI Hold: NO

Reason:

Prosecution

Value:

**000016**<sub>1 of 3</sub>

ACLU-RDI 5557 p.13

LAW ENFORCEMENT SENSITIVE

#### FOR OFFICIAL USE ONLY

0024 07 010789 23670

LAW ENFORCEMENT SENSITIVE

Place to be Released:

Black List: NO

HVT: NO

. Prior Unit

Coordination:

Civil Affairs

Coordination:

Special Instructions:

Group Name:

Tribe:

Meets Sec Def

Criteria:

Special Handling Requirements:

Source Type:

Special Status:

FUD:

MQ: NO

MQ Response:

Reason for Hold:

Special Interest

Group:

SIG Status:

SIG Justification:

KB Status:

Operation:

Comments: DNA13JAN2006

MILITARY SERVICE HISTORY

- PRESENT; AR; PRIVATE; ; ; ; ; ; ; ; ;

CIVILIAN SERVICE HISTORY

- PRESENT; ; CONSTRUCTION SUPERVISOR; ; ; ; ; ; ;

LANGUAGE(S)

Language Name:

Language Proficiency

Is Native Language

ARABIC, MODERN STANDARD

NATIVE PROFICIENCY

YES

ADMIN

Comments:

Screener: B1432/

Approaches: DIRECT.

ASSESSMENT

Cooperation: 2

Personalities: C

LAW ENFORCEMENT SENSITIVE

#### LAW ENFORCEMENT SENSITIVE

0024 07 CID 789

Intelligence: AVG+

Knowledge: C

Physical Cond: GOOD

Mental State: ALERT

Education: 6 YEARS.

REMARKS

Remarks: KNOWLEDGEABILITY: CAPTURING UNIT BELIEVES DETAINEE KNOWS DETAILED INFORMATION ABOUT A WEAPONS CACHE FOUND NEAR HIS HOME WHICH MAY

BE HIS PROPERTY.

COMMENTS: DETAINEE WAS DETAINED BY COALITION FORCES AT HOME BECAUSE 5 MORTAR ROUNDS AND THREE RPG'S WERE DISCOVERED ACROSS THE STREET AT A WATER PUMP STATION FROM HIS HOME. NEIGHBORS WHO LIVED AT THE WATER PUMP STATION SAID DETAINEE AND HIS FAMILY HAVE NUMEROUS PEOPLE OVER AT NIGHT AND WHEN CF PATROL NEAR THAT HOME. THE LIGHTS ALWAYS TURN OFF. DETAINEE WAS FIRST ASKED BIOGRAPHICAL INFORMATION IOT ESTABLISH A BASELINE OF TRUTHFULNESS TO FUTURE QUESTIONING. DETAINEE APPEARED TO BE HONEST ABOUT BIOGRAPHICAL INFORMATION. DETAINEE DENIES HE IS INVOLVED IN ATTACKS AGAINST CF , ISF OR IRAQI CIVILIANS. DETAINEE SAID HE IS NOT A MEMBER OF AN INSURGENT CELL OR GROUP. DETAINEE SAYS INSURGENTS KILLED HIS SON WHO WORKED AS AN IP. THEY KILLED HIS SON FIVE MONTHS AGO. DETAINEE DOES NOT KNOW WHO OWNED THE WEAPONS FOUND ACROSS THE STREET NEAR THE PUMP STATION. DETAINEE SAYS THE GOVERNMENT OWNS THE LAND NEXT TO THE PUMP STATION. DETAINEE HAS TWELVE CHILDREN AND ITS POSSIBLE MANY OF HIS CHILDREN'S FAMILY ARE VISITING HIS HOME DURING THE DAY. DETAINEE DID NOT APPEAR TO BE DECEPTIVE. DETAINEE ANSWERED QUESTIONS IN THE SAME WAY AS IN PREVIOUS INTERROGATIONS. THERE IS NOT ENOUGH EVIDENTIARY SUPPORT TO PLACE DETAINEE ON MI HOLD. THERE ARE NO DIIR;S OR SWORN STATEMENTS WHICH IMPLICATE DETAINEE IN ACF ACTIVITIES. BASED UPON THE STRENGTH OF THE PACKET AND RESPONSES OF DETAINEE, HE DOES NOT POSSESS INFORMATION THAT MEETS CURRENT PIR'S. IF DETAINEE SHOULD BE INTERVIEWED AGAIN, THEN THE RECOMMENDED APPROACHES WOULD BE FEAR OF INCARCERATION FUTILITY, WE KNOW ALL AND DIRECT QUESTIONING.

PIR:

IR:

**PERSONAL** 

**EPW SCREENING REPORT** 

MP Number:

**Evacuation Date:** 

Screening DTG: 160500ZJAN2005

Name (F,M,L,T): **b(6), b(** 

Gender: MALE


Service/ID #: b(6), b(7)(C)

Birthdate: 02JAN1979

Marital Status: MARRIED

Status: CIVILIAN

**PHOTOGRAPH** 



ON ALERT? NO

ALIASES

PLACE OF BIRTH

Birthplace: , RAMADI, ANBAR, IRAQ

**ID NUMBERS** 

ID Number Type

**ID Number** 

ISN

b(6), b(7)

CAPTURE TAG

7896

CAPTURE INFORMATION

**Evacuation Date:** 

MP Number:

Capture Date: 041045ZJAN2006

Capture Unit: 2MEF

Place: IRAQ, ANBAR, RAMADI, , 38SLB3990599491

Documents: PERSONAL PROPERTY

Circumstances: WEAPONS CACHE LOCATED ON FAMILY LAND, SUSPECTED INVOLVEMENT IN

**INSURGENT ACTIVITIES** 

Weapons/Equip: NONE

**DETENTION INFORMATION** 

Present: NO

Arrival Date:

Location: BCF

Detainee Review Board Date:

MI Hold: NO

Reason:

ICRC Level:

Prosecution NO

Value:

Place to be Released:

Black List: NO

HVT: NO

#### FOR OFFICIAL USE ONLY

0024 07 010789 23670

LAW ENFORCEMENT SENSITIVE

Prior Unit Coordination:

Civil Affairs

Coordination:

Special Instructions:

Group Name:

Tribe:

Meets Sec Def

Criteria:

Special Handling Requirements:

Source Type:

Special Status:

FUD:

MQ: NO

MQ Response:

Reason for Hold:

Special Interest Group:

0.000

SIG Status:

SIG Justification:

KB Status: Operation:

.

Comments: DNA13JAN2006

MILITARY SERVICE HISTORY

PRESENT; AR; TRAINEE; INFANTRY; ; ; ; ; IRAQ; ; ; ;

CIVILIAN SERVICE HISTORY

04MAR2003 - 04JAN2006; CARPENTER; ; ; ; ; IRAQ; RAMADI; ; ;

LANGUAGE(S)

Language Name:

Language Proficiency

Is Native Language

ARABIC, MODERN STANDARD

NATIVE PROFICIENCY

YES

Comments:

**ADMIN** 

Screener: J5411/C21998

Approaches: DIRECT; LOVE OF FAMILY

**ASSESSMENT** 

Cooperation: 2

Personalities: D

Intelligence: AVG

Knowledge: C

Physical Cond: GOOD

FOR OFFICIAL PACENTY DDIESELAW ENFORCEMENT SENSITIVE

0000202 of 3

[22.30.224.40]

FOR OFFICIAL USF ONLY

0024 07 CID789 23670

Mental State: ALERT

LAW ENFORCEMENT SENSITIVE

Education: 7 YEARS

REMARKS

Remarks: KNOWLEDGEABILITY; THE DETAINEE, A 26 YEAR OLD SUNNI MUSLIM, HAS LIMITED (VILLAGE) LEVEL KNOWLEDGE OF A WEAPONS CACHE FOUND IN THE VICINITY OF

COMMENTS: THE DETAINEE WAS CAPTURED IN A RAID TARGETING A REPORTED WEAPONS CACHE. THE WEAPONS WERE LOCATED ON LAND ADJACENT TO THE DETAINEE'S. SOURCE REPORTING INDICATED THAT THE DETAINEE AND HIS BROTHER WERE RESPONSIBLE FOR PLACING THE WEAPONS AT THE LOCATION. THE DETAINEE WAS FIRST QUESTIONED ABOUT HIS BIOGRAPHIC INFORMATION. THIS WAS DONE IN ORDER TO DEVELOP A BASELINE OF RESPONSES. THIS BASELINE WILL THEN BE UTILIZED TO MEASURE THE DETAINEE'S TRUTHFULNESS IN FUTURE QUESTIONING. THE DETAINEE EXHIBITED NO SIGNS OF DECEPTION DURING THE BIOGRAPHIC QUESTIONING. QUESTIONING NEXT FOCUSED UPON THE DETAINEE'S POSSIBLE INVOLVEMENT WITH THE WEAPONS CACHE. THE DETAINEE INDICATED THAT HE HAD NOTHING TO DO WITH THE WEAPONS FOUND IN THE REAR AREA OF A NEIGHBORS HOME. HE INDICATED THAT HE COULD NOT EXPLAIN WHY HE AND HIS FAMILY WERE SUSPECTED TO HAVE A CONNECTION TO THE WEAPONS. WHEN PRESSED ON THE ISSUE OF THE WEAPONS AND HOW THE CAME TO BE NEAR HIS HOME HE STEADFASTLY DENIED ANY CONNECTION TO THE WEAPONS. THE DETAINEE'S RESPONSES WERE CONSISTENT WITH THOSE OBSERVED DURING THE BIOGRAPHIC QUESTIONING, INDICATING HE WAS BEING TRUTHFUL. BASED UPON THE STRENGTH OF THE PACKET AND THE DETAINEE'S RESPONSES, FURTHER EXPLOITATION IS NOT REQUIRED. THE DETAINEE DOES NOT POSSESS INFORMATION THAT MEETS CURRENT PIR REPORTING REQUIREMENTS.

THE DETAINEE RESPONDED WELL TO DIRECT QUESTIONING. HOWEVER IN THE EVENT THAT THE DETAINEE BECOMES HESITANT, THEN THE SUGGESTED APPROACH WOULD BE THAT OF LOVE OF FAMILY. THE DETAINEE EXPRESSED CONCERN FOR HIS WIFE AND CHILD BEING HOME WITHOUT A MAN.

PIR:

IR:

PERSONAL DATA REPORT

#### **GENERAL INFORMATION**

Dossier: {1ED8E59E-D29F-44D2-A923=

10FA09DA3600}

Enroll Date: 1/14/2006 2:11:43 AM

Enrollment IRQ:43RD MP:TIF:ABU GHRAIB

Station:

Person Type:

Title:

Name (F,M,L,T): D(6)

Full Name:

Native Full

Name:

WMD Category:

Operational

Status:

Occupation:

National ID #: b(6), b(7)(C)

Gender: MALE

Race:

Hair Color: BLACK

Eye Color: BROWN

Build: MEDIUM/AVERAGE

Height (in):

Min: 67

Max:

Weight (lb):

Min: 164

Max:

#### PERSONAL DATA

Birthdate: 02JAN1979

Death Date:

Religion: ISLAM-SUNNI

Primary IRAQ

Nationality:

2nd Nationality:

Ethnicity: ARAB

Marital Status: MARRIED

Personnel Status: CIVILIAN


WATCH LIST

ALIASES

PLACE OF BIRTH

Birthplace: , RAMADI, ANBAR, IRAQ

**PHOTOGRAPH** 



ON ALERT? NO

LAW ENFORCEMENT SENSITIVE

**ID NUMBERS** 

ID Number Type

**ID Number** 

ISN

b(6), b(7)(C)

CAPTURE TAG

7896

CAPTURE INFORMATION

**Evacuation Date:** 

MP Number:

Capture Date: 041045ZJAN2006

Capture Unit: 2MEF

Place: IRAQ, ANBAR, RAMADI, , 38SLB3990599491

Documents: PERSONAL PROPERTY

Circumstances: WEAPONS CACHE LOCATED ON FAMILY LAND, SUSPECTED INVOLVEMENT IN

**INSURGENT ACTIVITIES** 

Weapons/Equip: NONE

INDIVIDUAL STATUS INFORMATION

JITF-CT Classification

U.S. Relationship Status

DoD Relationship Status

PASSPORT INFORMATION

Type

Number

Issue Date Date

Expiration

Country

Authority

PERSONAL TRAITS

LANGUAGE(S)

Language Name:

Language Proficiency

Is Native Language

ARABIC, MODERN STANDARD NATIVE PROFICIENCY

YES

Comments:

ADDRESSES

**EMPLOYMENT HISTORY** 

04MAR2003 - 04JAN2006; CARPENTER; ; ; ; ; IRAQ; RAMADI; ; ;

MILITARY SERVICE HISTORY

PRESENT; AR; TRAINEE; INFANTRY; ; ; ; ; IRAQ; ; ; ;

PHONE NUMBERS

Type

Area Code

Phone #

Ext.

**VEHICLE INFORMATION** 

**RELATIVES** 

Relation

First

Middle

Last

Maiden

Birthdate

### FOR OFFICIAL USE ONLY

0024-07-CID789-23670



# PHOTOGRAPH PACKET



NUMBER	DESCRIPTION OF PHOTOGRAPHS
1	Photograph depicting 360 view of Mr. MAHMOUD's covered remains
2	Photograph depicting 360 view of Mr. MAHMOUD's covered remains
3	Photograph depicting 360 view of Mr. MAHMOUD's covered remains
4	Photograph depicting 360 view of Mr. MAHMOUD's covered remains
5	Photograph depicting collected prescription medications of Mr. MAHMOUD
6	Photograph depicting Mr. MAHMOUD's medications and ISN/Identification bands
7	Photograph depicting Mr. MAHMOUD's ISN band
8	Photograph depicting Mr. MAHMOUD's ISN band
9.	Photograph depicting Mr. MAHMOUD's ISN band
10	Photograph depicting Mr. MAHMOUD's identification band
11	Photograph depicting Mr. MAHMOUD's identification band
12	Photograph depicting the right side of Mr. MAHMOUD's face, head, and neck
13	Photograph depicting Mr. MAHMOUD's head, face, shoulders, and upper chest
14	Photograph depicting the left side of Mr. MAHMOUD's face, head, and neck
15	Photograph depicting view of the left side of Mr. MAHMOUD's body
16	Photograph depicting view of the left side of Mr. MAHMOUD's body
17	Photograph depicting view of the left side of Mr. MAHMOUD's body
18	Photograph depicting view of the left side of Mr. MAHMOUD's body
19	Photograph depicting view of the left side of Mr. MAHMOUD's body
20	Photograph depicting view of the left side of Mr. MAHMOUD's body

#### FOR OFFICIAL USE ONLY - LAW ENFORCEMENT SENSITI

0024-07-CID789-23670



# PHOTOGRAPH PACKET



21	Photograph depicting view of Mr. MAHMOUD's left calf and foot
22	Photograph depicting view of Mr. MAHMOUD's lower extremities
23	Photograph depicting close up view of Death Tag on Mr. MAHMOUD's right foot
24	Photograph depicting view of Mr. MAHMOUD's left foot
25	Photograph depicting view of Mr. MAHMOUD's right foot and four toes
26	Photograph depicting close up view of Mr. MAHMOUD's right foot and four toes
27	Photograph depicting 360 view of right side of Mr. MAHMOUD's body
28	Photograph depicting 360 view of right side of Mr. MAHMOUD's body
29	Photograph depicting 360 view of right side of Mr. MAHMOUD's body
30	Photograph depicting 360 view of right side of Mr. MAHMOUD's body
31	Photograph depicting 360 view of right side of Mr. MAHMOUD's body
32	Photograph depicting close up view of intravenous (IV) port in Mr. MAHMOUD's right arm
33	Photograph depicting close up view of IV port in Mr. MAHMOUD's right arm
34	Photograph depicting close up view of IV port in Mr. MAHMOUD's right arm
35	Photograph depicting a stain on the right side of Mr. MAHMOUD's abdomen
36	Photograph depicting close up of the stain on the right side of Mr. MAHMOUD's abdomer
37	Photograph depicting Mr. MAHMOUD's upper torso with attached medical equipment
38	Photograph depicting close up of Mr. MAHMOUD's face and neck with attached medical
39	equipment  Photograph depicting the left side of Mr. MAHMOUD's face, neck, and chest with
40	attached medical equipment  Photograph depicting left side of Mr. MAHMOUD's lower torso with attached medical equipment

#### FOR OFFICIAL USE ONLY - LAW ENFORCEMENT SENSITIVE

0024-07-CID789-23670



# PHOTOGRAPH PACKET



41		Photograph depicting Mr. MAHMOUD's lower extremities		
42		Photograph depicting Mr. MAHMOUD's left knee and thigh	(A)	
43		Photograph depicting Mr. MAHMOUD's left knee and thigh		
44		Photograph depicting Mr. MAHMOUD's left leg		
45		Photograph depicting the right side of Mr. MAHMOUD's lower	er torso, hip, ar	nd upper thigh
46	,	Photograph depicting Mr. MAHMOUD's right leg		4
47		Photograph depicting Mr. MAHMOUD's right leg	1	144
48		Photograph depicting Mr. MAHMOUD's right calf and foot		4.4
49		Photograph depicting body bag at autopsy with Mr. MAHMC	OUD inside.	
50		Photograph depicting items found with Mr. MAHMOUD.	· · · · · · · · · · · · · · · · · · ·	
51		Photograph depicting Mr. MAHMOUD's back.		
52	- 1	Photograph depicting Mr. MAHMOUD's front.	v	
53		Photograph denicting Mr. MAHMOLID's face		

#### LAW ENFORCEMENT SENSITIVE

0024 07 010789 23670

From: CDR, 324th MP BN, CAMP REMEMBRANCE II, Iraq

To: CDR, 16th MP BDE, Camp Victory, Iraq

Info:

Subject: SIR

1. Category: 2

2. Type of incident: Detainee Death

3. Date/time of incident: 261355DMAY07

4. Location: Compound 2B, Camp Remembrance II, FOB Cropper, Iraq

5. Personnel involved:

A. SUBJECT: (DETAINEE)

(1) NAME: Naffa Ibrahim Mahmoud (a) ISN: b(6), b(7)(C)

(b) DOB: 01 January 1954

(c) SEX: Male

(d) PLACE OF BIRTH: Ramadi, Iraq (e) MARITAL STATUS: Married

(f) RELIGION: Sunni

(g) DATE OF CAPTURE: 04 January 2006

(h) CIRCUMSTANCES OF CAPTURE: Weapons cache located on family land; Suspected involvement

in insurgent activities

- 6. **Summary of incident:** At 261355DMAY07 in Compound 2B, detained suffered a medical emergency. The detained was carried to the zone sally port and transported to the DMC where CPR was administered. The detainee was moved to the 31st CSH where additional life support measures were administered. Medical personnel were unable to revive the detainee. The official time of death was pronounced at 1459. Positive identification of detainee of the official time of death was pronounced at 1459. achieved at 1510.
- 7. Remarks: Preparations are being made to transfer the remains of detainee (66), b(7)(C) to Mortuary Affairs following release by CID. DMC records show that the detainee was a diabetic with high blood pressure and high cholesterol.
- 8. Publicity: None
- 9. Commander reporting: LTC 324th Military Police Battalion, Commanding
- 10. Point of contact: Battle Captain, DSN 243-4320
- 11. Downgrading instruction: None

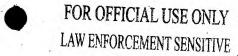
	LAW ENFORCEMENT SENSITIVE	1898.
EVIDENCE/PROPERTY CL For use of this form see AR 190-45 and AR 1 Criminal Investigation Command		MPR/CID SEQUENCE NUMBER  CRD REPORT/CID ROI NUMBER
HECEIVING ACTIVITY HOLD ARBN.	LOCATION	
IAME, GRADE AND TITLE OF PERSON FROM WHOM RE	CEIVED ADDRESS (Include Zip	b(6), b(7)
OTHER		
LB 39915 99421	REASON OBTAINED WEAPON C ON PROPE	
TEM QUANTITY	DESCRIPTION OF ARTICL Include model, serial number, condition and unu	es .
6 ID'S		•
2 I WATCH	-6	
PER	9=-	
1 1 60		
Papers		
and the same of th		
	CHAIN OF CUSTODY	PURPOSE OF CHANGE
DATE RELEASED BY	RECEIVED BY	OF CUSTODY
\$3 FAN b(6), b(7)(	C) $b(6), b(7)$	AROF
$\phi_{6}$ b(6), b(7)(C	b(6), b(7)(6)	D = 3 /4 / 2/
5 12.5AN b(6), b(7)(C	b(6), b(7)	(C)
b(6), b(7)(C)	) E 5 b(6), b(7)(	C) AG
b(6), b(7)(	(c) $(b(6), b(7))$	(C)
b(6), b(7)(C)	(C) $[b(6), b(7)]$ $[b(6), b(7)(C)]$	AG
h(6) h(7)(0		
JAN (C), b(7)(C)		- Exploit
( Tw) b(6) b(7)	(1) $(1)$ $(2)$	

DA FORM 4137, 1 JUL 76

USAPPC V1.00

			W ENFORCEMENT SENSITIVE  CHAIN OF CUSTODY (Continued)	· · · · · · · · · · · · · · · · · · ·
ITEM NO.	DATE:	RELEASED BY	RECEIVED BY	PURPOSE OF CHANGE OF CUSTODY
00	26My	b(6), b(7)(C)	b(6), b(7)(C)	Rel for detainer
$O \mid :$	2007	b(6), b(7)(C)	= b(6), b(7)(C) = 14	Rel for detainer
a 2	<u>(</u> બિયવ	b(6), b(7)(C)	b(6), b(7)(C)	Rel Fox Jefanes
D	2007	$b(6), b(7)(C)_{556-2}$	NAME $b(6)$ , $b(7)(C)$ SIGNATURE	death
		NAME, GRADE OR TITLE	NAME, GRADE OR TITLE	
		SIGNATURE	SIGNATURE	
	-	NAME, GRADE OR TITLE	NAME, GRADE OR TITLE	
		SIGNATURE	SIGNATURE	
	**	NAME, GRADE OR TITLE	NAME, GRADE OR TITLE	
		SIGNATURE	SIGNATURE	
		NAME, GRADE OR TITLE	NAME, GRADE OR TITLE	
		SIGNATURE	SIGNATURE	
		NAME, GRADE OR TITLE	NAME, GRADE OR TITLE	
	•	SIGNATURE	SIGNATURE	
*		NAME, GRADE OR TITLE	NAME, GRADE OR TITLE	
			FINAL DISPOSAL ACTION	
	O OWNER O	R OTHER (Name/Unit)		
STROY _ HER (S	inecify)	Acceptance of the Control of the Con	· · · · · · · · · · · · · · · · · · ·	· · · · · · · · · · · · · · · · · · ·
	, , , ,	Fil	NAL DISPOSAL AUTHORITY	
M(S)		ON THIS DOCUM	ENT, PERTAINING TO THE INVESTIGATION INVO	LVING (Grade)
•	(Name)	* ×	(Organization)	(IS) (ARE) NO LONGER
QUIRED A	AS EVIDENCI		NTED ABOVE. (If article(s) must be retained, do no	ot sign, but explain in separate
(.	l yped/Printe	d Name, Grade, Title)	(Signature)	(Date)
	F(0) 110TE-		TO DESTRUCTION OF EVIDENCE	D DV TUE EMPENOE
		AT ITEM NUMBER(S) SENCE, ON THE DATE INDICATED ABOV	(WAS) (WERE) DESTROYED	D BT THE EVIDENCE
(7	Typed/Printe	d Name, Organization)	ACLUDOU	(Signature)
LU-F	RDI 55	o/ p.26	OR OFFICIAL USE ONLY	EXF 65.27

FOR OFFICIAL USE ONLY





- o. The Fatient Administration Division (FAD) section will make copies of the following medical records:
  - a. Sr ooo Chronological Record of Medical Care
  - b. DA 3894 Hospital Report of Death
  - c. DA 2173 Statement of Medical Examination
  - d. SF 523A Disposition of Body
  - e. DA 3910 Death Tag

A DD 2004 Certificate of Death will not be used in the MINC-1 AOK following the death of detainees IAW FRAGO 194 06 Feb 07. This is applicable at all echelons of medical care to include role/level I, II, III, and Mortuary Affairs.

		LAW ENFO	RCEMENT	SENSI	TIVE		ST.	
LIACOLTAI DEDAD	T OF DEA	TU	NAME	AND LC	CATION OF	HOSPITA	L	
HOSPITAL REPORT FOR USE OF THIS FORM, SEE AR 40400; THE PROPONENT	AGENCY IS OFFICE	E OF THE SURGEON GENER	IAL. 3/5FC	5H	CAMP	CRUPPE	ER IRAQ	
Prepare, in one copy only, Items 1 thro Print or type entries.	Instru	uctions - Medical (	Officer in att Send for	endanc m, with y, for i	e will: hout delay to necessary ac	the Regis	trar or Administrative Officer or preparation of required	
	SECTION	A - ATTENDING N	AEDICAL OF	FICER'S	S REPORT			
			AL DATA			- <u></u>		
1. PATIENT DATA (Patient's ward plate will be used to imprint identifying data if available) (b)(6)				b)(6)	H (Hour-day-m	3. MEDICAL EXAMINER/ CORONER'S CASE  YES NO  5. CHAPLAIN NOTIFIED		
(b)(6)	6. NAME, ADDRESS AND RELATIONSHIP OF RELATIVE OR FRIEND PRESENT AT DEATH							
Patient's name (Last, first, middle initial Social Security Account No., Register N	l) Grade, lumber and	Ward Number		<b></b>				
	CAUS	E OF DEATH					APPROXIMATE INTERVAL BETWEEN ONSET AND DEATH	
7a. DISEASE OR CONDITION DIRECTLY LEADING DEATH /This does not mean the mode of dying, e.g. heart failure, asthenia, etc. It means the disease, in or complication which caused death!	g., njury,	O for as a consequence of the ARKHYI	82			40 minutes		
7b. ANTECEDENT CAUSES (Morbid conditions, if a giving rise to the above cause, stating the underlying condition last)	O for as a consequence of the state of the s	ence of)						
8. OTHER SIGNIFICANT CONDITIONS CONTRIBUTED TO THE DEATH, BUT NOT RELATED TO THE DISE OR CONDITION CAUSING IT	5 7Ni	100 x	ι <b>ε</b>					
9. DATE  10. TYPED OF IN ATTENDAN  (b)(6)  2007  (b)(6)		E AND GRADE OF MED	ical officer 11. signature of medical officer in attendance (b)(6)					
	S	ECTION B - ADMI	NISTRATIVE	ACTI	ON			
TYPE OF ACTION		HOUR	DA	/	MONTH	YEAR	INITIALS OF RESPONSIBLE DEFICER	
12. TELEGRAM TO NEXT OF KIN OR OTHER AUTH	ORIZED PERSO	V				3.557 453		
13. POST ADJUTANT GENERAL NOTIFIED						383 33 3		
14. IMMEDIATE CO OF DECEASED NOTIFIED	- 1999 - 1999 - 1999 - 1999 - 1999 - 1999 - 1999 - 1999 - 1999 - 1999 - 1999 - 1999 - 1999 - 1999 - 1999 - 199		*****		2010			
15. INFORMATION OFFICE NOTIFIED								
16. POST MORTUARY OFFICER NOTIFIED	- 12 - 12 - 12 - 12 - 12 - 12 - 12 - 12							
17. RED CROSS NOTIFIED								
18. OTHER (Specify)	59 - 3200		8					
19.		2452-645c		P1 - 12 - 12 - 12 - 12 - 12 - 12 - 12 -				
	44 - 11 (24 - 12 )	SECTION C - REC	CORD OF AL	TOPSY				
20. AUTOPSY-PERFORMED (If yes, give date and place)								
YES NO								
22. PROVISIONAL PATHOLOGICAL FINDINGS								
			( <del>-</del> 1)		<b>:</b> ■	£		
	AME AND GRAI	DE OF PHYSICIAN PERF	ORMING	25. SI	GNATURE OF PH	IYSICIAN PER	FORMING AUTOPSY	
AUTOPSY	3.00	22 244 25						

DA FORM 3894, OCT 72

REPLACES DA FORM 8-257, 1 JAN 61, WHICH WILL BE USED.

27. TYPED NAME AND GRADE OF REGISTRAR

USAPA V2.01

28. SIGNATURE OF REGISTRAR

26. DATE

0024 -07-CID789

#### NOTIFICATION BEFORE QUESTIONING

**Date and Time** 

1919

26 May 07

Location

86<sup>TH</sup> Military Police Detachment (CID)

Camp Cropper CID Office

Camp Cropper, Iraq

I am a criminal investigator with the United States military. Before I ask you any questions, I want to be sure you understand the following:

- You do not have to answer any question or say anything. Even if you have already spoken to other authorities, you do not have to speak to me now.
- If you do speak with me, anything that you say may be used against you in a court in the United States or Iraq.
- If you decide to speak with me now, you may stop answering questions at any time.
  - Yes, I am willing to answer questions.
  - No, I am not willing to answer any questions.

b(6), b(7)(C)

Signature of Interviewee

b(6), b(7)(C)

Mr b(6), b(7)(C)
ISN: b(6), b(7)(C)

b(6), b(7)(C)

b(6), b(7)(C)Printed hame of investigator

FOR OFFICIAL USE ONLY - LAWACTORCEMENT FOR CITE ROL 25862

FOR OFFICIAL USE ONLY Door
LAW ENFORCEMENT SENSITIVE Closed + locked
no one can use it

Father's bed

Son's bud S

FOR OFFICIAL USE ONLY LAW ENFORCEMENT SENSITIVE

Building 1

AC b(6), b(7)(C)

Entry

EXHIBIT

ACLU DDII CID ROL25863.

5Ab(6), b(7)(C)

Zis Hand=

# Exhibit(s) 7, 8

Pages 000034 thru 000066 referred to:

COMMANDER
USAMEDCOM
ATTN: FOIA OFFICE, STOP 76
1216 STANLEY ROAD, 2<sup>ND</sup> FLOOR
FORT SAM HOUSTON, TX 78234-5049

CHRONOLOGICAL RECORD OF EDICAL CARE LAW ENFOR

Patient: (b)(6) Facility: (b)(6)

Date:(b)(6) 2007 0803 AST Clinic: CROPPER HOSPITAL

2007 1346 AST

Appt Type: ROUTN Provider (b)(6)

AutoCites Refreshed by (b)(6)

**Problems** diarrhea

DIABETIC FOOT ULCER LEFT

visit for: examination

CHRONIC DIARRHEA OF UNKNOWN ORIGIN

DIABETIC FOOT ULCER DIABETES MELLITUS DIABETIC HYPOGLYCEMIA

**Active Medications** 

No Active Medications Found.

Allergies

No Allergies Found.

Screening Written by (b)(6)

2007 0803 AST

Appointment Reason For Visit: DIABETES MELLITUS;

Selected Reason(s) For Visit:

DIABETES MELLITUS (Follow-Up) Comments:

Vitals

Vitals Written by (b)(6)

2007 1057 AST

BP: 121/65, HR: 57, RR: 16, T: 98 °F,

SO Note Written by (b)(6)

2007 1350 AST

Chief complaint

The Chief Complaint is: IDDM f/u

History of present illness

The Patient is a 26 year old male.

Pt is 53 yo male with h/o DM for 18 yrs. +Polyuria and polydipsia. +Nocturia 2-3x/d. +Polyphagia. +Blurry vision. +Numbness and burning pain in his feet. He states his feet are occassionally cold. His right 5th digit was removed a few years ago b/c he had a wart that was infected then it became necrotic.

# Physical findings

Vital signs:

° Current vital signs reviewed.

Neck:

\* Thyroid showed no abnormalities.

Lungs:

° Clear to auscultation.

Cardiovascular system:

Heart Rate And Rhythm: "Normal.

Heart Sounds: "Normal.

Murmurs: "No murmurs were heard.

Edema: Not present.

Arterial Pulses: \* Equal bilaterally and normal DP 2+ b/l

Abdomen:

Visual Inspection: • Abdomen was abnormal on visual inspection +Diastasis recti

Auscultation: Abdominal auscultation revealed no abnormalities.

Palpation: "Abdominal palpation revealed no abnormalities.

Abdominal Aorta: "Normal.

NATIONAL-POW/INTERNEE

Sex: M

Sponsor:

(b)(6)FMP/SSN: DOB:

(b)(6)1980 K78 FOREIGN Tel H: Tel W: Rank: Unit:

Outpt Rec. Rm:

MC Status:

PCat:

No Insurance:

WS:

CS:

PCM:

Tel. PCM:

CHRONOLOGICAL RECORD OF MEDICAL CARE

STANDARD FORM 600 (REV. 5)

rescribed by GSA and ICMR

**HEALTH RECORD** 

2007 0803

(b)(6)

TH (NOROH) (WBKXAI)

CHRONOLOGICAL RECORD OF EEDICAL CARE

Clinic: CROPPER SPITAL Provider: (b)(6)

# Musculoskeletal system:

Foot:

General/bilateral: • Feet showed abnormalities +Hyperkeratotic lesion on dorsum of right foot on the 3rd metatarsal and on the right lateral malleolus.

A/P Written by (b)(6)

2007 1206 AST

1. DIABETES MELLITUS

Comments: Eyes: Last Optometry exam: (b)(6) 106. +h/o mild proliferative DR b/l.

Heart: On 81 mg Aspririn

BP: Goal < 130/80. Current BP: 121/65. On lisinopril 10mg, atenolol 50mg

Kidneys: Cr 0.6 (b)(6) 07). On ACE-I

A1C: Goal <7.0 07) 7.9

Lipids: LDL goal <100 (28Mar07) TC 132, HDL 27, TG 186, LDL 68. Pt started on zocor or (b)(6) 07. Will recheck lipids in 3mos.

Podiatry: +Numbness/burning. right 5th toe removed secondary to infected wart/necrosis. Eucerin lotion and neurontin ordered.

NPH AM/PM: 38/22. Increased am dose to 42u and pm to 26u.

Reg AM/PM: 6/4

Disposition Written by (b)(6)

2007 1351 AST

Released Without Limitations

Follow up: as needed.

Discussed: Diagnosis, Medication(s)/Treatment(s), Alternatives, Potential Side Effects with Patient who indicated understanding.

Injury & Illness: Not Work Related; Not Battle Related; Category: All Other, Medical/Surgical Cause: Non-Battle Illness

Appointment Class: Outpatient

E&M Code: 99213 - Estab Outpatient Expanded H&P - Low Complexity Decisions

**Signed By** @ (b)(6) 2007 1352

(b)(6)

(b)(6)Rank: Tel H: FMP/SSN: Unit: Tel W: (b)(6)1980 DOB: Outpt Rec. Rm: CS: K78 FOREIGN PCat: NATIONAL-POW/INTERNEE PCM: WS: MC Status: Tel. PCM: Insurance: No

FOR OFFICIAL USE UNLY

STANDARD FORM 600 (REV. 5)

ACLU-RDI 5557 p.33 THIS INFORMATION IS A VIOLATION OF FEDERAL LAW. VIOLATORS WILL BE PROSECUTED.

000035

CHRONOLOGICAL RECORD OF EDICAL CARE

HEALTH RECORD

Patient: (b)(6) Facility:

2007 0833 AST Clinic: CROPPER HOSPITAL

Appt Type: ROUTN Provider: (b)(6)

AutoCites Refreshed by (b)(6)

2007 0833 AST

**Problems** diarrhea

DIABETIC FOOT ULCER LEFT

visit for: examination

CHRONIC DIARRHEA OF UNKNOWN ORIGIN

DIABETIC FOOT ULCER DIABETES MELLITUS

**Active Medications** 

No Active Medications Found.

Allergies

No Allergies Found.

Screening Written by (b)(6)

2007 0833 AST

Appointment Reason For Visit: DIABETIC HYPOGLYCEMIA;

Selected Reason(s) For Visit:

DIABETIC HYPOGLYCEMIA (New) Comments:

Vitals

Vitals Written by (b)(6)

2007 0833 AST

BP: 136/78, HR: 64, T: 97.6 °F, Pain Scale: 0 Pain Free

SO Note Written by (b)(6)

2007 0852 AST

Reason for Visit

Called by Medic to Compound 1 to evaluate insulin dependent diabetic s/p glucagon injection for hypoglycemia. Per medic report, detainee appeared lethargic and unable to respond to commands upon her arrival. By report he had attempted to drink juice prior to medic's arrival. Due to his altered mental status, she administered glucagon IM. Upon my arrival to compound approximately 2 minutes later, pt standing with assistance. He reported that he was feeling slightly better but wanted to lie down and sleep. Initial FS prior to glucagon was 22. Was immediately repeated, read "lo." Pt brought to DMC for monitoing. Repeat FS 8 minutes s/p glucagon was 50. At this point, pt much more coherent and stating he was feeling better, able to carry on conversation. FS repeated over the next hour, continued to gradually increase to 129. Pt able to eat Marc meal, reported feeling back to baseline and requested to return to camp.

# Physical findings

General appearance:

• General appearance: 3 minutes s/p glucagon: initially pt pale, tremulous. Able to stand with assistance. Able to slowly On repeat exam, pt coherent, conversant, ambulatory, tolerating po answer simple question appropriately.

Lungs:

Lungs: CTA b/l

Cardiovascular system:

Cardiovascular system: RRR no murmur

A/P Written by (b)(6)

2007 0853 AST

1. DIABETIC HYPOGLYCEMIA

Comments: Pt counselled to continue to eat regularly, seek medical attention if becomes symptomatic. Insulin medic to f/u for afternoon insulin today

Disposition Written by (b)(6)

2007 0854 AST

Name: CROP, (b)(6)

Sex:

Sponsor:

(b)(6)

 $_{\text{FMP/SSN:}}$  (b)(6) DOB: 1980

Tel H: Tél W: Rank:

Unit: Outpt Rec. Rm:

Tel. PCM:

K78 FOREIGN PCat: NATIONAL-POW/INTERNEE CS:

PCM:

MC Status:

No Insurance:

WS:

FUR OFFICIAL USE ONE POLOGICAL RECORD OF MEDICAL CARE

STANDARD FORM 600 (REV. 5)

HE PRIVACY ACT OF 1974 (PL-93-579 HINGUET PRINCE

ACLU-RDI 5557 p.34 THIS INFORMATION IS A VIOLATION OF FEDERAL LAW, VIOLATORS WILL BE PROSECUTED.

0024 07 CID789 23670

HEALTH RECORD

CHRONOLOGICAL RECORD OF DICAL CARE

2007 0833 (b)(6)

Facility (TF31 SH4NORTH) (XBKXA1)

Clinic: CROPPER SPITAL Provider: (b)(6)

**Released Without Limitations** 

Follow up: as needed.

"Discussed: Diagnosis, Medication(s)/Treatment(s), Alternatives, Potential Side Effects with Patient who indicated understanding.

Injury & Illness: Not Work Related; Not Battle Related; Category: All Other, Medical/Surgical Cause: Non-Battle Illness

Appointment Class: Outpatient

E&M Code: 99212 - Estab Outpatient Focused H&P - Straightforward Decisions

Signed By (b)(6) 2007.0854 (b)(6)

			24 4 C. N		
Name:CROP, (b)(6)				<sub>OP</sub> (b)(6)	
	Sex: M		Sponsor: CRO	$\mathcal{P}_{P}(D)(D)$	
FMP/SSN: (b)(6)	· Tel H;		Rank:		
DOB: (b)(6) 1980	Tel W:		Unit:		
PCat: K78 FOREIGN	CS:		Outpt Rec. Rm:		
, NATIONAL-POW/INTE	RNEE		**************************************		
MC Status:	WS:		PCM:		
Insurance: No			Tel. PCM:		
i <del>ndranda fan helfen Tigerskaar - fan</del> 1900 - 1900 - 1900 - 1900 - 1900 - 1900 - 1900 - 1900 - 1900 - 1900 - 1900 - 1900 - 1900 - 1900 - 1900 - 1900 - 1900 - 1900 - 1900 - 1900 - 1900 - 1900 - 1900 - 1900 - 1900 - 1900 - 1900 - 1900 - 1900 - 1900 - 1900 - 1900 - 1900 - 1900 - 1900 - 1900 - 1900 - 1900 - 1900 - 1900 - 1900 - 1900 - 1900 - 1900 - 1900 - 1900 - 1900 - 1900 - 1900 - 1900 - 1900 - 1900 - 1900 - 1900 - 1900 - 1900 - 1900 - 1900 - 1900 - 1900 - 1900 - 1900 - 1900 - 1900 - 1900 - 1900 - 1900 - 1900 - 1900 - 1900 - 1900 - 1900 - 1900 - 1900 - 1900 - 1900 - 1900 - 1900 - 1900 - 1900 - 1900 - 1900 - 1900 - 1900 - 1900 - 1900 - 1900 - 1900 - 1900 - 1900 - 1900 - 1900 - 1900 - 1900 - 1900 - 1900 - 1900 - 1900 - 1900 - 1900 - 1900 - 1900 - 1900 - 1900 - 1900 - 1900 - 1900 - 1900 - 1900 - 1900 - 1900 - 1900 - 1900 - 1900 - 1900 - 1900 - 1900 - 1900 - 1900 - 1900 - 1900 - 1900 - 1900 - 1900 - 1900 - 1900 - 1900 - 1900 - 1900 - 1900 - 1900 - 1900 - 1900 - 1900 - 1900 - 1900 - 1900 - 1900 - 1900 - 1900 - 1900 - 1900 - 1900 - 1900 - 1900 - 1900 - 1900 - 1900 - 1900 - 1900 - 1900 - 1900 - 1900 - 1900 - 1900 - 1900 - 1900 - 1900 - 1900 - 1900 - 1900 - 1900 - 1900 - 1900 - 1900 - 1900 - 1900 - 1900 - 1900 - 1900 - 1900 - 1900 - 1900 - 1900 - 1900 - 1900 - 1900 - 1900 - 1900 - 1900 - 1900 - 1900 - 1900 - 1900 - 1900 - 1900 - 1900 - 1900 - 1900 - 1900 - 1900 - 1900 - 1900 - 1900 - 1900 - 1900 - 1900 - 1900 - 1900 - 1900 - 1900 - 1900 - 1900 - 1900 - 1900 - 1900 - 1900 - 1900 - 1900 - 1900 - 1900 - 1900 - 1900 - 1900 - 1900 - 1900 - 1900 - 1900 - 1900 - 1900 - 1900 - 1900 - 1900 - 1900 - 1900 - 1900 - 1900 - 1900 - 1900 - 1900 - 1900 - 1900 - 1900 - 1900 - 1900 - 1900 - 1900 - 1900 - 1900 - 1900 - 1900 - 1900 - 1900 - 1900 - 1900 - 1900 - 1900 - 1900 - 1900 - 1900 - 1900 - 1900 - 1900 - 1900 - 1900 - 1900 - 1900 - 1900 - 1900 - 1900 - 1900 - 1900 - 1900 - 1900 - 1900 - 1900 - 1900 - 1900 - 1900 - 1900 - 1900 - 1900 - 1900 - 1900 - 1900 - 1900 - 1900 - 1900 - 1900 - 1900 - 1900 - 1900 - 1900 - 1900 - 1900 - 1900 - 1900		AT ATTACKED AT A TOTAL	15 TT 15	menters to be considerable and the state of	

FUK UFFICEARONOLOGIAL RECORD OF MEDICAL CARE

STANDARD FORM 600 (REV. 5)

ACLU-RDI 5557 p.38

Patient: CROP, (b)(6) Facility: (b)(6)

2007 1449 AST Clinic: CROPPER HOSPITAL

Appt Type: ROUTN Provider: (b)(6)

AutoCites Refreshed by (b)(6)

2007 1449 AST

**Problems** 

diarrhea

DIABETIC FOOT ULCER LEFT.

visit for: examination

CHRONIC DIARRHEA OF UNKNOWN ORIGIN

DIABETIC FOOT ULCER

**Active Medications** 

No Active Medications Found.

Allergies

No Allergies Found.

Screening Written by (b)(6)

2007 1449 AST

Appointment Reason For Visit: DIABETES MELLITUS;

Selected Reason(s) For Visit:

DIABETES MELLITUS (New) Comments:

<u>Vitals</u>

Vitals Written by (b)(6)

2007 1449 AST

BP: 160/52, HR: 56, RR: 12, Pain Scale: 0 Pain Free

SO Note Written by (b)(6)

2007 1459 AST

Reason for Visit

Pt with IDDM, peripheral neuropathy, HTN here for f/u. Was seen few weeks ago for a foot lesion, treated by wound care team. Pt reports lesion seems to be slowly improving.

Physical findings

General appearance:

General appearance: WDWN no distress, MMM

Lungs:

Lungs: CTA b/l

Cardiovascular system:

Cardiovascular system: RRR no murmur

Musculoskeletal system:

General/bilateral: • Musculoskeletal system: right foot with healing foot lesion, no erythema, no induration.

A/P Written by

2007 1500 AST

1. DIABETES MELLITUS

Comments: Pt doing well overall. Systolic BP mildly elevated today. Will repeat next week. Due to see optometry in June 07. No new consults required. Labs drawn today

Disposition Written by (b)(6)

2007 1500 AST

Released Without Limitations

Follow up: as needed.

Discussed: Diagnosis, Medication(s)/Treatment(s), Alternatives, Potential Side Effects with Patient who indicated understanding.

Injury & Illness: Not Work Related; Not Battle Related; Category: All Other, Medical/Surgical Cause: Non-Battle Illness

Appointment Class: Outpatient

Name: CROP (b)(6)

Sex:

Sponsor:

CROP (b)(6)

DOB: 4

FMP/SSN:

1980

Tel H: Tel W: Rank:

Unit:

PCat: K78 FOREIGN NATIONAL-POW/INTERNEE CS:

Outpt Rec. Rm:

MC Status: Insurance: No WS:

PCM: Tel. PCM:

INL CHRONOLOGICAL RECORD OF MEDICAL CARE

STANDARD FORM 600 (REV. 5) Prescribed by GSA and ICMR

THIS INFORMATION IS PROTECTED BY THE PRIVACY ACT OF 1974 (PL-93-579) AND AND THE ACLU-RDI 5557 p.36

FOR OFFICIAL USE ONLY

0024 07 CID789 23670

HEALTH RECORD (b)(6)

2007 1449

Facility: TF 3 H (NORTH) (WBKXA1)

SECRETARY NOLOGICAL RECORD OF MEDICAL CARE

Clinic: CROPPER SPITAL Provider: (b)(6)

E&M Code: 99212 - Estab Outpatient Focused H&P - Straightforward Decisions

Signed By @ (b)(6)

2007 1500

(b)(6)

Name:CROP, (b)(6)

1980

FMP/SSN: (b)(6)

DOB:

Insurance:

K78 FOREIGN PCat:

NATIONAL-POW/INTERNEE MC Status: No:

Tel H: Tel W: CS:

Sponsor:

Rank:

Unit: Outpt Rec. Rm:

PCM: Tel. PCM:

FOR OFFICIAL USE ONLY CHRONOLOGICAL RECORD OF MEDICAL CARE

STANDARD FORM 600 (REV. 5)

LAW ENFORCEMENT SENSITIVE

<sub>CROP</sub> (b)(6)

WS:

THIS INFORMATION IS PROTECTED BY THE PRIVACY ACT OF 1974 (PL-93-579).

Page 2 of 2

OGICAL RECORD OF MEDICAL CARE HEALTH RECORD Patient: CROP, (b)(6) 2007 1138 GST Appt Type: ROUTN Provider (b)(6) Facility: (b)(6) Clinic: CROPPER HOSPITAL AutoCites Refreshed by (b)(6) 2007 1138 GST **Problems** diarrhea DIABETIC FOOT ULCER LEFT visit for: examination CHRONIC DIARRHEA OF UNKNOWN ORIGIN **Active Medications** No Active Medications Found. Allergies No Allergies Found. Screening Written by (b)(6) 2007 1138 GST Appointment Reason For Visit: DIABETIC FOOT ULCER; Selected Reason(s) For Visit: DIABETIC FOOT ULCER (New) Comments: SO Note Written by (b)(6) 2007 1141 GST Reason for Visit Pt with IDDM, reports callous to right foot with yellowish discharge for the past week. No fever, no pain. Has hx of diabetic neuropathy with toe amputation. Physical findings General appearance: General appearance: well appearing no distress Musculoskeletal system: General/bilateral: • Musculoskeletal system: right foot: lateral malleolus with large callous, excoriated in center with scant clear yellow fluid discharge, No induration, no erythema. A/P Written by (b)(6)2007 1143 GST . DIABETIC FOOT ULCER Comments: wound cleaned, bacitracin applied, dressed. Will f/u in wound care in 2 days Disposition Written by 2007 1143 GST **Released Without Limitations** Follow up: as needed. Discussed: Diagnosis, Medication(s)/Treatment(s), Alternatives, Potential Side Effects with Patient who indicated understanding. Injury & Illness: Not Work Related; Not Battle Related; Category: All Other, Medical/Surgical Cause: Non-Battle Illness Appointment Class: Outpatient E&M Code: 99212 - Estab Outpatient Focused H&P - Straightforward Decisions Signed By @ 2007 1143 Name: CROP, (b)(6) Sponsor: Sex: FMP/SSN: (b)(6)Tel H: Rank: DOB: (b)(6) Unit: Tel W: 1980 Outpt Rec. Rm: CS: K78 FOREIGN PCat: NATIONAL-POW/INTERNEE

FOR OFFICIAL USE ONLYHRONOLOGICAL RECORD OF MEDICAL CARE

PCM:

Tel. PCM:

STANDARD FORM 600 (REV. 5)

WS:

MC Status:

Insurance: No

Name: CRO

FMP/SSN: (b)(6)

DOB: (b)(6) 1980 Tel H: Tel W: Rank:

PCat: NATIONAL-POW/INTERNEE

CS: K78 FOREIGN

Unit:

Outpt Rec. Rm:

MC Status: Insurance: No WS:

PCM: Tel. PCM:

CHRONOLOGICAL RECORD OF MEDICAL CARE

STANDARD FORM 600 (REV. 5)

THIS INFORMATION IS PROTECTED BY THE PRIVACY ACT OF 1974 (PL-93-579).

	HRECORD	OR OFFIC	A STATE OF THE PARTY OF THE PAR	MHRONOLOGI	CAL RECO	RDOF	DICAL CARE PITAL Provider: (b	1)(6)	
(6) 200	6 1404 L		CEMENT SENS	RTH) (WBKXA1)	· Cimie: ·C	ROPPER	(L	)(0)	
	<del></del>			3.•			₩ }	974 SG-	
	Disposition Writt	3	- <del>-                                  </del>	2006 1559 AS	ST ST	8*6		<del>1</del> 32	
	Released Withou Follow up: as no	eeded.		RC	9.10.1 M	<b>2</b> 7	• In the second of the sec		
				ent(s), Alternatives, le Related; Category					
	Appointment Clas	s: Outpatien	<b>t</b>		9,2				
20	E&IVI Code: 9921	Z - Estab Ou	itpatient Focuse	ed H&P - Straightfor	ward Decisions	5		<b>왕-</b> 함	
	Signed By @ (b)	2006 15	<u>559</u>						
	(6)	(b)(6)			78	<b>4</b> 0	# 13 <sup>*</sup>		:
·•		92 37				1.4-17 7.4-5		28 N. 38	
	CHANGE HISTOI	RY			34				
	The following A/	P Note Was	Overwritten b	v (b)(6)		1559 AST:	deve Messies of A/D		
26	A/P section was la entered/updated b	Marian Marian marine		2006 1127 AST.	1559 ASI - S	ee above.Prev	vious Version of A/P	section was	2%
	1. CHRONIC DIA Comments: Poss			RIGIN y induced diarrhea.	ESR submited	to rule-out IB	S.		
									76
3.40	\$\frac{1}{2}	2860 - 18 <sup>50</sup> 94				9		92 8•0	
	3.							5 P) 5 P) 1 P) 1 E	
				<b>₹</b>	<u> </u>	76	*		
•					9 <b>.</b> €12	2/3		•	
	1=							**	
	63*			8.			2 2 2 7		10 m 10 m 10 m
	÷1		223				NEX)	.e XII	
54	A.S.							÷	
				··				<b>*</b> 0 €	
		₩	• <del>*</del>			Paris Company		€	
		<b>*</b>					33 33	3: 3:	
	172		77 78 19			₹ <b>1</b>			3 <u>5</u> :
n T	7.9			20 20 20 20 20 20 20 20 20 20 20 20 20 2					
					*3			9 <b>4</b> 9	
	#A	<u></u>	<b>⊹•</b>			40	*		
€.		**		**				100 100 100 100 100 100 100 100 100 100	şi
				<b>3</b>			** **		
			<b>1</b> ₹				26 <b>5</b> 7	*	
					•.1			<b>€</b> /4	
	/I= \								
ame:C	ROP, (b)(6)						/h\/G\		F
AD/CCNI.	(b)(6)	( <b>*</b>	Sex: Tel H:	M	Spor Ran		<sub>ROP,</sub> (b)(6)	<b>3</b> %	
иР/SSN: ов: <b>(b)</b> (		i Tg+	Tel W:		Uni			<u>-</u>	
Cat:	K78 FOREIGN		CS:	955E	Out	pt Rec. Rm:		₹8	

CHRONOLOGICAL RECORD OF MEDICAL CARE

STANDARD FORM 600 (REV. 5)

HEALTH RECORD

Signed By @

2006 1511

EDICAL CARE

#### (b)(6)Patient: CROP, (b)(6) Appt Type: ROUTN 2006 1245 AST Date: Provider: (b)(6) Clinic: CROPPER HOSPITAL Facility (b)(6) AutoCites Refreshed by (b)(6) 2006 1511 AST **Problems** diarrhea DIABETIC FOOT ULCER LEFT **Active Medications** No Active Medications Found. Allergies No Allergies Found. Screening Written by (b)(6) 2006 1245 AST Appointment Reason For Visit: Blood Analysis - Blood Drawn (Use To Order); Selected Reason(s) For Visit: Blood Analysis - Blood Drawn (Use To Order) (New) Comments: A/P. Written by 2006 1511 AST 1. visit for: examination Comments: Please see diabetes clinic SF600 in patient hard chart. Disposition Written by 2006 1511 AST Released Without Limitations Follow up: as needed. Discussed: Diagnosis, Medication(s)/Treatment(s), Alternatives, Potential Side Effects with Patient who indicated understanding. Injury & Illness: Not Work Related; Not Battle Related; Category: Misc/Administration/Follow-Up Cause: Non-Battle Illness Appointment Class: Outpatient E&M Code: 99211 - Established Outpatient Minimal Service

RECORD OF

Name:CROP, (b)(6) CROP, (b)(6) EMP/SSN: Tel H: Rank: DOB (b)(6) Tel W: 'Unit: 1980 Outpt Rec. Rm: CS: K78 FOREIGN PCat: NATIONAL-POW/INTERNEE PCM: WS: MC Status: Tel. PCM: Insurance: No

FOR OFFICIAL USE ONLYCHRONOLOGICAL RECORD OF MEDICAL CARE

STANDARD FORM 600 (REV. 5)
Prescribed by CSA and ICMR

HEALT	TH RECORD LAW ENFORCEMENTS	EMPRONOLOGICAL R	ECORD OF	EDICAL CARE	
	Patient: CROP.  (b)(6)  Facility: (b)(6)	(b) Date: (6) 2006 1324 AST Clinic: CROPPER HOSPITAL		Appt Type: ROUTN Provider: (b)(6)	
	AutoCites Refreshed by (b)(6)	2006 1555 AST	22	#: •	
	Problems No Problems Found.		£2.	~	
13. Eli	Active Medications		•3	a e e e e e e e e e e e e e e e e e e e	
<b>12</b> ,	No Active Medications Found.  Altergies		æ æ		
<b>y</b> c.	No Allergies Found.	• •		9887 Yo	
;=(	Screening Written by (b)(6)	2006 1324 AST	<b>4</b> 5		
	Appointment Reason For Visit: diarrhea;	<b>y</b>			
	Selected Reason(s) For Visit:				* 15.
	diarrhea (New) Comments: Vitals		žit		
	Vitals Written by (D)(6)	2006 1300 AST			
	BP: 103/61, HR: 57, RR: 15, T: 98.9 °F,		28		
Sa.	SO Note Written by (b)(6)	2006 1604 AST	3	<b>∷</b>	$\sigma^{i}_{i}$
	History of present illness  The Patient is a 26 year old male.				
	° Encounter Background Information: I vomiting. Mild diffuse abdominal pain, cram left foot for the past 3 months. Pt states that Past medical/surgical history Reported History:	py. No fever. Eating and drinking			
	Past medical history PMHx: IDDM N	Meds: Insulin ALL: NKDA			
	Physical findings		£ <b>4</b>		
9.57 00 525	Vital signs:  ° Current vital signs reviewed: stable	<b>~</b>			
30	General appearance:  ° Patient was alert. ° Patient appeared acute distress.  Pharynx:	d well developed. ° Patient app	eared well nou	urished. ° Patient appeared t	o be in no
	Oropharynx: "Normal.  Neck:		<del>1</del> 0	5	
	Neck: Supple, No LAD	•	₹.	•	
	Lungs:  ° Respiration rhythm and depth was no were heard. No crackles	ormal. ° Normal breath sounds	/voice sounds.	° No wheezing was heard.	° No rhonchi
	Cardiovascular system:				
<b>S</b> :	Heart Rate And Rhythm: "Normal. Heart Sounds: "Normal.			ž.	***
	Murmurs: * No murmurs were heard.  Abdomen:				
	Abdomen was soft and nondist	ne abdomen above the umbilicut sover the mass. Pt states that i			ges. Feels
Name:C	(b)(6)	- 100-000 *** *** *** *** *** *** *** *** *	era rejec	71 3 7 2 3	
rame:C	Sex:	M	Sponsor:	(b)(6)	
FMP/SSN:			Rank:		
DOB: (b)(e)	6) 980 Tel W: K78 FOREIGN CS:		Unit: Outpt Rec. Rr	n: •	<b>%</b>
	NATIONAL-POW/INTERNEE	<b>☆</b>			
MC Status: Insurance:		T TIOTO ONTT TI	PCM: Tel. PCM:		iga iga iga igap — the Specimen Antolis de secont — igapet

CHRONOLOGICAL RECORD OF MEDICAL CARE

STANDARD FORM 600 (REV. 5)

LAW ENFORCEMENT SENSITIVE

CHRONOLOGICAL RECORD OF EDICAL CARE

(b)(6)

1324

(WBKXA1)

Clinic: CROPPER SPITAL Provider: (b)(6)

No abdominal tenderness.

Hepatic Findings: \* Liver was normal to palpation. Splenic Findings: ° Spleen was normal to palpation.

Musculoskeletal system:

Foot:

Left foot: • Examined: callus with open sore on the left lateral malleolus. No drainage from sore. No erythema. No fluctuance. No TTP

A/P Written by

2006 1608 AST

1. diarrhea

Comments: Most likely viral in origin.

Will obtain baseline labs today and obtain a stool sample. Will send stool sample for fecal pH, fecal leukocytes, stool culture, O&P. Loperamide prn.

Encouraged pt to drink fluids.

2. DIABETIC FOOT ULCER LEFT

Comments: Cleaned wound today, applied bacitracin and applied dressing.

Will place a 72 hour consult to Podiatry for further evaluation.

Disposition Written by (b)(6)

2006 1608 AST

Released Without Limitations

Follow up: as needed . - Comments: Will f/up with lab results.

Discussed: Diagnosis, Medication(s)/Treatment(s), Potential Side Effects with Patient who indicated understanding. Injury & Illness: Not Work Related; Not Battle Related; Category: All Other, Medical/Surgical Cause: Non-Battle Illness

Appointment Class: Outpatient

E&M Code: 99213 - Estab Outpatient Expanded H&P - Low Complexity Decisions

Signed By @ (6) 2006 1608 (b)(6)

			₩ >= \property		1/3 jú	The state of the s
Name:CROP, (b)(6)	20 T		is the second of		(b)(6)	
(h)(G)		Sex: M		Sponsor: CRC	op, (~)(~)	16
FMP/SSN: (b)(6)		Tel H:		Rank:	3 <b>L</b>	E SAIR
DOB: (b)(6) 1980		Tel W:	324 324	Unit:	<b>1</b> •	
PCat: K78 FOREIGN		CS:	5. (1. 1. 1. 1. 1. 1. 1. 1. 1. 1. 1. 1. 1. 1	Outpt Rec. Rm:		200 10 10 10
NATIONAL-POWA	INTERNEE .	32	Q1			
MC Status:		WS:	-%;	PCM:	<i>₹</i>	
Insurance: No	<b>*</b> .			Tel. PCM:	* ( :2: 4:5:2	
(g			11 1/			2

FOR OFFICIAL USE UNLY

CHRONOLOGICAL RECORD OF MEDICAL CARE

STANDARD FORM 600 (REV. 5)

		DECODE OF	المائنات المساطات	LCADE	90 BS 35 BS A	7 DE 900	বে কী
I RECORD I AW FNFORCEMENT CI	NICHRONOLOGICALI	CECURD OF	EDICA	LCARE	25.00	ye 1 5 5 T	
ENTER DIVIONING IN DI		5.3 74				•	48
	(a)	# S# S#		\$3 \$3			
atient: MAHMOUD, NAFFA IBRAHIM	Date: (6) 2006 0742 AS	T	Appt Type: F Provider: (b	ROUTN V(C)	ŧ.		
acility: (b)(6)	Clinic: ABU HOSPITAL		Provider: (D	)(0)			
							c
utoCites Refreshed by (b)(6)	2006 1035 AST	15 <b>.</b> €6.	] 30				1.5
roblems						:3	
lo Problems Found. ctive Medications		74		23 <b>t</b> a			
to Active Medications Found.					(ia	<b>3</b>	
llergies			K	€) 28		73	
lo Allergies Found.					12) 12)		
(b)(6)		The state of the s		DEE			•
creening Written by	2006 0742 AST			11 2		\$44	
ppointment Reason For Visit: DIABET	ES MELLITUS; ESSENTIAL H	YPERTENSION	<u>1;</u> _			**	92
			• ***	S <b>X</b> E	ASS.		
elected Reason(s) For Visit:	nents:	•					
IABETES MELLITUS (Follow-Up) Comn SSENTIAL HYPERTENSION (Follow-Up		M on 22 Feb06	÷			*	\$
				37 <b>4</b> 35		24	
	2006 1035 AST			50 E		50	
3P: 170/92, HR: 92, RR: 14, T: 98.7 °F, (	UZ. 90,	ı.	室 養	#9	53 <b>3</b>		Ĕ
O Note Written by (b)(6)	2006 1041 AST		200	<b>5</b> 6			
istory of present illness	2000 104 1 A31	•			36 36	•	
The Patient is a 52 year old male.							
° Encounter Background Information	: In for follow up of his HTN and	l his diabetes. I	s on Lisinop	ril 10mg po a	ind metf	ormin	
50mg po bid.							
			22				
			82		S 48		
° No systemic symptoms. ° No eye	symptoms. ° No neck symptom	s. ° No cardiov	ascular sym	ptoms. ° No	pulmon	ary	
° No systemic symptoms. ° No eye ymptoms. ° No gastrointestinal symptom	symptoms. ° No neck symptomns. ° No genitourinary sympton	s. ° No cardiov ns. ° No muscu	ascular sym Ioskeletal sy	ptoms. ° No mptoms.	pulmon	ary	
° No systemic symptoms. ° No eye ymptoms. ° No gastrointestinal symptom hysical findings Seneral appearance:	ns. ° No genitourinary sympton	ns. ° No muscu	loskeletal sy	mptoms.			
<ul> <li>No systemic symptoms. No eye ymptoms. No gastrointestinal symptom</li> <li>hysical findings</li> <li>General appearance: Patient wa</li> </ul>	ns. ° No genitourinary sympton is awake. ° Patient was alert. °	ns. ° No muscu Patient was ori	loskeletal sy ented to time	mptoms. e, place, and	person.	° Patie	nt
<ul> <li>No systemic symptoms. No eye ymptoms. No gastrointestinal symptom hysical findings</li> <li>leneral appearance:</li> <li>General appearance:</li> <li>Patient was appeared well developed.</li> </ul>	ns. ° No genitourinary sympton is awake. ° Patient was alert. °	ns. ° No muscu Patient was ori	loskeletal sy ented to time	mptoms. e, place, and	person.	° Patie	nt
"No systemic symptoms. "No eye ymptoms. "No gastrointestinal symptom hysical findings eneral appearance:  • General appearance: "Patient wa appeared well developed. "Paactive.	ns. ° No genitourinary sympton is awake. ° Patient was alert. °	ns. ° No muscu Patient was ori	loskeletal sy ented to time	mptoms. e, place, and	person.	° Patie	nt
<ul> <li>No systemic symptoms. No eye mptoms. No gastrointestinal symptom hysical findings</li> <li>eneral appearance: <ul> <li>General appearance:</li> <li>Patient wa appeared well developed.</li> <li>Paactive.</li> </ul> </li> <li>Normal.</li> </ul>	ns. ° No genitourinary sympton is awake. ° Patient was alert. °	ns. ° No muscu Patient was ori	loskeletal sy ented to time	mptoms. e, place, and	person.	° Patie	nt
"No systemic symptoms. "No eye ymptoms. "No gastrointestinal symptom hysical findings eneral appearance:  General appearance: "Patient wa appeared well developed. "Paactive.  ead:  Normal. eck:	ns. ° No genitourinary sympton is awake. ° Patient was alert. °	ns. ° No muscu Patient was ori	loskeletal sy ented to time	mptoms. e, place, and	person.	° Patie	
° No systemic symptoms. ° No eye ymptoms. ° No gastrointestinal symptom hysical findings eneral appearance:  • General appearance: ° Patient wa appeared well developed. ° Paactive.  ead:  ° Normal. eck:  ° Normal.	ns. ° No genitourinary sympton is awake. ° Patient was alert. °	ns. ° No muscu Patient was ori	loskeletal sy ented to time	mptoms. e, place, and	person.	° Patie	
° No systemic symptoms. ° No eye opposed on the symptoms. ° No gastrointestinal symptom the symptom th	ns. ° No genitourinary sympton is awake. ° Patient was alert. °	ns. ° No muscu Patient was ori	loskeletal sy ented to time	mptoms. e, place, and	person.	° Patie	nt
"No systemic symptoms. "No eye omptoms. "No gastrointestinal symptom hysical findings eneral appearance:  • General appearance:  • General appearance: "Patient wa appeared well developed. "Paactive.  ead:  "Normal.  eck:  "Normal.  hest:  "Normal.  ardiovascular system:	ns. ° No genitourinary sympton is awake. ° Patient was alert. °	ns. ° No muscu Patient was ori	loskeletal sy ented to time	mptoms. e, place, and	person.	° Patie	nt
"No systemic symptoms. "No eye proposes." No gastrointestinal symptom hysical findings eneral appearance:	ns. ° No genitourinary sympton is awake. ° Patient was alert. °	ns. ° No muscu Patient was ori	loskeletal sy ented to time	mptoms. e, place, and	person.	° Patie	nt
"No systemic symptoms. "No eye ymptoms. "No gastrointestinal symptom hysical findings ieneral appearance:  • General appearance: "Patient wa appeared well developed. "Paactive.  lead:  "Normal. leck:  "Normal. hest:  "Normal. sardiovascular system:	ns. ° No genitourinary sympton is awake. ° Patient was alert. °	ns. ° No muscu Patient was ori	loskeletal sy ented to time	mptoms. e, place, and	person.	° Patie	
"No systemic symptoms. "No eye proportions. "No gastrointestinal symptom hysical findings eneral appearance:  "General appearance:  "General appearance:  "Patient wa appeared well developed. "Paactive.  ead:  "Normal.  eck:  "Normal.  hest:  "Normal.  hest:  "Normal.  Apical Impulse: "Normal.  Thrill: "No thrill.  Murmurs: "No murmurs were heard.	ns. ° No genitourinary sympton is awake. ° Patient was alert. ° tient appeared well nourished.	ns. ° No muscu Patient was ori	loskeletal sy ented to time	mptoms. e, place, and	person.	° Patie	
"No systemic symptoms. "No eye ymptoms. "No gastrointestinal symptom hysical findings eneral appearance:  • General appearance:  • General appearance:. "Patient wa appeared well developed. "Paactive.  ead:  "Normal.  eck:  "Normal.  hest:  "Normal.  hest:  "Normal.  Apical Impulse: "Normal.  Apical Impulse: "Normal.  Thrill: "No thrill.  Murmurs: "No murmurs were heard Edema: "Not present.	ns. ° No genitourinary sympton is awake. ° Patient was alert. ° tient appeared well nourished.	ns. ° No muscu Patient was ori	loskeletal sy ented to time	mptoms. e, place, and	person.	° Patie	
"No systemic symptoms. "No eye ymptoms. "No gastrointestinal symptom hysical findings eneral appearance:  General appearance:  General appearance:  Patient wa appeared well developed. "Paactive.  ead:  Normal.  eck:  Normal.  hest:  Normal.  hest:  Normal.  Apical Impulse: "Normal.  Apical Impulse: "Normal.  Thrill: "No thrill.  Murmurs: "No murmurs were heard.  Edema: "Not present.  Arterial Pulses: "Equal bilaterally and	ns. ° No genitourinary sympton is awake. ° Patient was alert. ° tient appeared well nourished.	ns. ° No muscu Patient was ori	loskeletal sy ented to time	mptoms. e, place, and	person.	° Patie	
"No systemic symptoms. "No eye symptoms. "No gastrointestinal symptoms thysical findings general appearance:  "General appearance:  "General appearance: "Patient wa appeared well developed. "Paactive.  lead:  "Normal.  leck:  "Normal.  cardiovascular system:  Heart Rate And Rhythm: "Normal.  Apical Impulse: "Normal.  Thrill: "No thrill.  Murmurs: "No murmurs were heard.  Edema: "Not present.  Arterial Pulses: "Equal bilaterally and	ns. ° No genitourinary sympton is awake. ° Patient was alert. ° tient appeared well nourished.	ns. ° No muscu Patient was ori	loskeletal sy ented to time	mptoms. e, place, and	person.	° Patie	
"No systemic symptoms. "No eye symptoms. "No gastrointestinal symptom hysical findings eneral appearance:  General appearance: General appearance: General appearance: Normal developed. Pa active.  ead: Normal.  hest: Normal.  hest: Normal.  Heart Rate And Rhythm: Normal.  Apical Impulse: Normal.  Thrill: No thrill.  Murmurs: No murmurs were heard Edema: Not present.  Arterial Pulses: Equal bilaterally and bdomen: Normal.  Normal.  lusculoskeletal system:	ns. ° No genitourinary sympton is awake. ° Patient was alert. ° tient appeared well nourished.	ns. ° No muscu Patient was ori	loskeletal sy ented to time	mptoms. e, place, and	person.	° Patie	
"No systemic symptoms. "No eye symptoms. "No gastrointestinal symptoms thysical findings general appearance:  General appearance: General appearance: General appearance: General appearance: General appearance: Patient wa appeared well developed. "Paactive.  lead: Normal. leck: Normal. leck: Normal. cardiovascular system: Heart Rate And Rhythm: "Normal. Apical Impulse: "Normal. Thrill: "No thrill. Murmurs: "No murmurs were heard Edema: "Not present. Arterial Pulses: "Equal bilaterally and bilaterally bilateral: "Musculoskeletal system: General/bilateral: "Musculoskeletal	ns. ° No genitourinary sympton is awake. ° Patient was alert. ° tient appeared well nourished.	ns. ° No muscu Patient was ori	loskeletal sy ented to time	mptoms. e, place, and	person.	° Patie	
"No systemic symptoms. "No eye symptoms. "No gastrointestinal symptoms thysical findings general appearance:  General appearance: General appearance: General appearance: General appearance:  Normal developed. "Pa active.  lead: Normal.  leck: Normal.  cardiovascular system: Heart Rate And Rhythm: "Normal. Apical Impulse: "Normal. Thrill: "No thrill. Murmurs: "No murmurs were heard Edema: "Not present. Arterial Pulses: "Equal bilaterally and bilaterally bilateral: "Musculoskeletal bilateral" bilateral: "Musculoskeletal bilate	ns. ° No genitourinary sympton is awake. ° Patient was alert. ° tient appeared well nourished.	ns. ° No muscu Patient was ori	loskeletal sy ented to time	mptoms. e, place, and	person.	° Patie	
"No systemic symptoms. "No eye symptoms. "No gastrointestinal symptoms thysical findings general appearance:  "General appearance:  "General appearance:  "Normal developed. "Pa active.  lead:  "Normal.  leck:  "Normal.  cardiovascular system:  Heart Rate And Rhythm: "Normal.  Apical Impulse: "Normal.  Thrill: "No thrill.  Murmurs: "No murmurs were heard Edema: "Not present.  Arterial Pulses: "Equal bilaterally and bilaterally bilateral: "Musculoskeletal bilateral" bilateral: "Musculoskeletal bilateral" bilateral: "Musculoskeletal bilateral: "Musculoskeletal bilateral" bilateral: "Musculoskeletal bil	ns. ° No genitourinary sympton is awake. ° Patient was alert. ° tient appeared well nourished.	ns. ° No muscu Patient was ori	loskeletal sy ented to time	mptoms. e, place, and	person.	° Patie	
"No systemic symptoms. "No eye symptoms. "No gastrointestinal symptome symp	ns. ° No genitourinary sympton is awake. ° Patient was alert. ° tient appeared well nourished.	ns. ° No muscu Patient was ori	loskeletal sy ented to time	mptoms. e, place, and	person.	° Patie	

Name: MAHMOUD, NAF	FAIBRAHIM	额	9 <b>5</b> 9 994	<sub>OP</sub> (b)(6)	103	
(b)(C)	Sex: M		Sponsor: CRO	Ob ( ) ( )	2003 E1	
FMP/SSN: (b)(6)	Tel H:		Rank:			92
DOB: (b)(6) 1953	Tel W:		Unit:			.*
DOB: (b)(6) 1953 PCat:	CS:		Outpt Rec. Rm:			
MC Status:	FOR OFFICIAL USE ONLY	80 No.	PCM:	.5% -5%	**************************************	A. • To
Insurance: No	FOR OFFICIAL USE ONLY		Tel. PCM:	The state of the s		

LAW ENFORCEMENT SENSITIVE

CHRONOLOGICAL RECORD OF MEDICAL CARE

STANDARD FORM 600 (REV. 5) Prescribed by GSA and ICMR FIRMR (41 CFR) 201-45.505

FUR UTTILIAL USE UNLY

CID 789 23670

SHORIZONOLOGICAL RECORD OF EDICAL CARE HEALTH RECORD Clinic: CROPPER SPITAL Provider: (b)(6) Facility: TF 3 SH (NORTH) (WBKXA1) (b)(6)2006 0742 A/P Written by (b)(6) 2006 1046 AST 1. DIABETES MELLITUS Comments: Increase Metformin to 1000mg BID 2. ESSENTIAL HYPERTENSION Comments: Increase Lisinopril to 20 mg daily 2006 1047 AST Disposition Written by Released Without Limitations Follow up: 1 month(s) with PCM or sooner if there are problems. - Comments: Evaulate BP and DM control Discussed: Diagnosis, Medication(s)/Treatment(s), Alternatives, Potential Side Effects with Patient who indicated understanding.

Injury & Illness: Not Work Related; Not Battle Related; Category: All Other, Medical/Surgical Cause: Non-Battle Illness:

Appointment Class: Outpatient E&M Code: 99213 - Estab Outpatient Expanded H&P - Low Complexity Decisions

(b)

Name: MAHMOUD, NAFFA IBRAHIM  $_{CROP}$ (b)(6) Sponsor: Rank: Tel H: FMP/SSN: DOB: (b)(6) Unit: Tel W: 1953 Outpt Rec. Rm: CS: PCat: PCM: WS: MC Status: Tel. PCM: Insurance: No

FOR OFFICIAL USE ONLY

CHRONOLOGICAL RECORD OF MEDICAL CARE

STANDARD FORM 600 (REV. 5) Prescribed by GSA and ICMR

LAW ENFORCEMENT SENSITIVE

FIRMR (41 CFR) 201-45.505 THIS INFORMATION IS PROTECTED BY THE PRIVACY ACACLULD DECEMBER 141 CFR 20 TO THIS INFORMATION IS A VIOLATION OF FEDERAL LAW. VIOLATORS WITH A ENGINEERING

## FOR OFFICIAL USE ONLY LAW ENFORCEMENT SENSITIVE

MEDICATION PROFILE (b)(6)\*\*\*\* CROP \* \* \* \*

Rank: FMP/SSN: Sex: MALE Age: 1y

Allergies: Last Admission Diagnosis: chf

RX #	DRUG	STA	ATUS	QTY	FILL DATE REF	LEFT
AA62117	GLYBURIDE PO 5MG TAB			120	15 May 2007 0	of 4
AA73459	INSULIN NPH (HUMAN) SQ 10	M\Uoc	A	<u> </u>	12 May 2007 11	of 11
AA73116	LISINOPRILPO 10MG TAB	TO SECURE OF THE PARTY OF THE P	A	<b>3</b> 0	5-7-2	NR
AA63851	ASPIRINPO 81MG TBCH	33	A	30	247 12	of 3
AA64459	METFORMINPO 500MG TAB		A	120	1 - P	of 3
AA69495	PAROXETINE PO 20MG TAB		A	30		of 3
AA72226	MULTIVITAMIN TABPO TAB	nd∎ha voito	A	3 0	AND A STATE OF THE	of 3
AA72207	NAPROXENPO 500MG TAB		E ·	<b>♥</b> 4,334,7	than water than the second of	NR
AA72028	TAMSULOSINPO 0.4MG CPSR		A	30	Name of the contract of the co	of 4
AA71644	TAMSULOSINPO 0.4MG CPSR		D	3 0	27 Apr 2007 4	of 4
AA71078	GABAPENTINPO 300MG CAP		E	60	22 Apr 2007	NR ·
AA70558	GABAPENTINPO 300MG CAP		D	60	18 Apr 2007	NR
AA70557	EUCERIN (OR SUBST) TOP CF	REA G	A	1	17 Apr 2007 3	of 3
AA69407	FUROSEMIDE PO 20MG TAB		D	26	06 Apr 2007	NR
AA69496	FUROSEMIDE PO 20MG TAB		$\mathbf{A}^{\cdot}$	30	06 Apr 2007 3	of 3
AA63276	TAMSULOSINPO 0.4MG CPSR		D	3 0		of 4
AA65401	SIMVASTATINPO 20MG TAB		$\mathbf{A}$	30		of 2
AA67661	PAROXETINEPO 20MG TAB	• *	E	4	86° 19° 18° 43.0° 18° 43.0° 18° 43.0° 18° 43.0° 18° 43° 43° 43° 43° 43° 43° 43° 43° 43° 43	NR
AA67662	PAROXETINE PO 20MG TAB		D	26		NR
AA67663	LISINOPRILPO 10MG TAB		Ε.	8	14-14 (174 - 1 1 1 1 1 1 1 1 1 1 1 1 1 1 1 1 1 1	NR
AA67664	LISINOPRILPO 10MG TAB	) <b>3</b>	$\mathbf{E}$	52	er 4 \$1 19 19 to 40 19 to 40 19 19 19 19 19 19 19 19 19 19 19 19 19	NR
AA67665	FUROSEMIDE PO 20MG TAB		E	4		NR
AA67666	FUROSEMIDE PO 20MG TAB		D	26		NŖ
AA66699	LEVOTHYROXINE PO 0.15MG		D	30	45 970	of 2
AA66720	LEVOTHYROXINEPO 0.1MG TA	AB	D	30		of 2
AA65452	ATENOLOLPO 50MG TAB		A .	30		of 3
AA65356	CARMOL 40% CREAMTOP CREA		E	1	455 41.675 55 56 5000 Make 1900 5600 56	NR
AA64992	EUCERIN (OR SUBST) TOP CE	REA G	A	1		of 3
AA62116	LISINOPRILPO 10MG TAB	(g.	D	30		of 4
AA63269	SIMVASTATINPO 20MG TAB		D	30		of 2
AA62699	ATENOLOLPO 50MG TAB		D	3.0		of 3
AA54603	METFORMINPO 500MG TAB		D	120		of 3
AA54412	ASPIRINPO 81MG TBCH		D	30		of 3
AA61434	SIMVASTATINPO 20MG TAB		D	30		of 4
AA56664	ATENOLOLPO 50MG TAB		D	30		of 3.
AA:55267	GLYBURIDEPO 5MG TAB		D	120		of 3
AA60058	EUCERIN (OR SUBST) TOP CE	KEA G	D	_ <u>_</u>	17 Dec 2006 3	
AA55803	LISINOPRILPO 10MG TAB		Ď	30	14 Dec 2006 1	
AA54234	TAMSULOSINPO 0.4MG CPSR		D	30	02 Dec 2006 0	8-1-00 N N N N N N N N N N N N N N N N N N
AA54801	SIMVASTATINPO 10MG TAB	· · · · · · ·	D	60		of 2
AA54986	CLINDAMYCIN 300MGPO 300N	MG CA	E	28	10 Oct 2006	NR

Personal Data - Privacy Act of 1974 (PL 93-579)

FOR OFFICIAL USE ONLY

## FOR OFFICIAL USE ONLY 0024 07 CID 789 23670

LAW ENFORCEMENT SENSITIVE (b)(6)2007@1033 Page 1 HOSPITAL 31ST COMBAT SUPPORT (PL 93-579) Personal Data - Privacy Act of 1974 PATIENT LAB INQUIRY For: (b)(6) 07 06 - (b)(6)Report requested by: (b)(6)(b)(6)CROP, (b)(6) M/16m Req #: Military Unit: UNKNOWN Ph: (b)(6)BLOOD 07 @ 1939 (Coll) (3.5-6.0)Η 7.9 HGB A1C (b)(6)SERUM. @ 1939 (Coll) mg/dL. (100-200)132 CHOLESTEROL Interpretations: Desirable: <200 mg/dL Borderline: 200-239 mg/dL High: >239 mg/dL mg/dL Interpretations: Negative risk factor: >59 mg/dL Risk factor: <40 mg/dL  $^{\prime}$ (60 - 149)TRIGLYCERIDE. . . . . 186 Interpretations: Normal: <150 mg/dL Borderline: 150-199 mg/dL High: 200-499 mg/dL Very High: >499 mg/dL CHOL TOT/HDL. . . . . 4.8 mq/dL LDL . . . . . . . . . 68 Interpretations: Reference Ranges: LDL Cholesterol values are invalid when Triglycerides >400 mg/dL <100 mg/dL Optimal: Near Optimal: 100-129 mg/dL 130-159 mg/dL Borderline: 160-189 mg/dL High: >189 mg/dLVery High: mg/dL (30) . . . . 37 VLDL. . . . . Interpretations: VLDL not valid if Triglyceride level is >400 mg/dL (b)(6)BLOOD 07 @ 0546 (Coll) x10 3/uL (4.8-10.8)9.7 STAT WBC (4.20-6.10)x10.6/uL 3.88 RBC CNT

g/dL (12.0-18.0)HGB . . 11.6 (42-52)34.4 (80.0 - 99.0)88.6 (27.0-31.0)29.8 pg g/dL (33.0-37.0)33.7  $\times 10(3)/uL$ (130-400)PLATELETS (20.0-44.0)LYMPH%.

L=Lo H=Hi \*=Critical R=Resist S=Susc MS=Mod Susc I=Intermed []=Uncert /A=Amended Comments= (O)rder, (I)nterpretations, (R)esult

FOR OFFICIAL USE ONLY 0024 07 C10789 23670

PORT HOSPITAL TFN (b)(6) 20 Personal Data - Privacy Act of 1974 (PL 93-579) 31ST COMBAT SUPPORT HOSPITAL TFN

2007@1033

Page 2

PAL	<u>TCM                                    </u>	UAD	$-TT_{I}$	NOOTKI	
For: (b	)(6)	06	-	(b)(6)	07

ROP, (b)(6) h:	(b)(6)		Reg #: Unit: UNKNOWN
0)(6) 07 @ 0546 (Coll LYMPH#	1.5	(0.7-4.3)	BLOOD x10 3/uL
0)(6) 07 @ 0546 (Coll TAT NA+	) 143	(128-145)	SERUM mmol/L
PERFORMED ON PICOLLO  K	NOTES 1995 AND 1995 A	(3.3-4.7)	mmol/L
PERFORMED ON PICOLLO CO2	74	(18-33)	${\sf mmol/L}$
PERFORMED ON PICOLLO CL	ANALYZER . 101	(98-108)	${\sf mmol/L}$
PERFORMED ON PICOLLO GLUCOSE nterpretations:		(73-118)	mg/dl
PERFORMED ON PICOLLO CA	Variety teatre	(8.0-10.3)	mg/dL
PERFORMED ON PICOLLO BUN		(7-22)	mg/dL
PERFORMED ON PICOLLO CREAT		(0.6-1.2)	mg/dL
PERFORMED ON PICOLLO ALK PHOS nterpretations:		(26-184)	U/L
PERFORMED ON PICCOLO ALT	CHEMISTRY ANALYZER 16	(10-47)	U/L
os aposan interación establica de la composición interación des superior de la saperior des	CHEMISTRY ANALYZER 23 0.9	(16-55) (0.2-1.6)	U/L mg/dL
PERFORMED ON PICOLLO ALBUMIN PROTEIN TOTAL	ANALYZER 3.8 7.0	(3.3-5.5) (6.4-8.1)	g/dL g/dL
nterpretations: PERFORMED ON PICOLLO	ANALYZER		
======================================	====================================	=======================================	

### TUK UTTICIAL USE ONLY

### LAW ENFORCEMENT SENSITIVE

0024 07 CID789 23670

(b)(6)2007@1033 Page 3 31ST COMBAT SUPPORT HOSPITAL TFN Personal Data - Privacy Act of 1974 (PL 93-579) PATIENT LAB INQUIRY For: (b)(6)07 06 -(b)(6)Report requested by: (b)(6)(b)(6)CROP, (b)(6)M/16m Reg #: Military Unit: UNKNOWN Ph: BLOOD 07 @ 0035 (Coll) (b)(6)ng/mL (0-4.3)3.4 Interpretations: Performed on Triage Meter analyzer (5-107)ng/mL MYOGLOBIN 102.0 ng/mL (0-0.4)TROPONIN I. . . . . . . 07 @ 1825 (Coll) BLOOD ng/mL (0-4.3)3.8 CK-MB Interpretations: Performed on Triage Meter analyzer ng/mL MYOGLOBIN Η ng/mL (0-0.4)< 0.05 TROPONIN I. (b)(6)URINE 07 @ 1220 (Coll) STRAW COLOR CLEAR CLARITY 250 mg/dLGLUCOSE NEGATIVE BILIRUBIN KETONES . . . . . NEGATIVE 1.010 NEGATIVE PROTEIN NEGATIVE UROBILINOGEN. . . . (b)(6)PLASMA @ 1106 (Coll) FDPNEGATIVE (b)(6)BLOOD @ 1106 (Coll) x10 3/uL (4.8-10.8)WBC 10.0 x10 6/uL (4.20-6.10)4.18 RBC CNT g/dL (12.0-18.0) 12.4 HGB (42 - 52)37.0 HCT (80.0-99.0) 88.4 MCV (27.0-31.0) 29.7 MCH pg g/dL (33.0-37.0) 33.6 MCHC. x 10(3)/uL(130-400)203 PLATELETS (20.0-44.0)LYMPH%. x10 3/uL (0.7-4.3)LYMPH#.

R=Resist

S=Susc

/A=Amended Comments= (O)rder, (I)nterpretations, (R)esult

FOR OFFICIAL USE ONLY DOIL CICE 2582 LAW ENFORCEMENT SENSITIVE

MS=Mod Susc

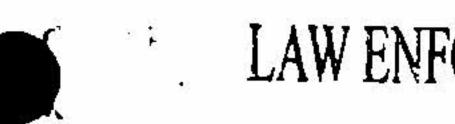
L=Lo

H=Hi

I=Intermed

### 0024 07 010789 23670

Page 4



LAW ENFORCEMENT SENSITIVE

(b)(6)2007@1033 31ST COMBAT, SUPPORT HOSPITAL TFN (PL 93-579) Personal Data - Privacy Act of 1974

PATIENT LAB INQUIRY

For: (b)(6)06 07 - (b)(6)Report requested by: (b)(6)

CROP, (b)(6) Ph:	(b)(6)	M/16m Military	Reg #: Unit: UNKNOWN
(b)(6) 07 @ 1106 (Coll			
(b)(6) 07 @ 1106 (Coll STAT BNP	) 219 H	(100)	pg/mL
b)(6) 07 @ 1106 (Coll			SERUM
STAT NA+	138	(128-145)	mmol/L
Interpretations: PERFORMED ON PICOLLO	ΔΝΔΙ.ΥΖΕΡ		
K		(3.3-4.7)	mmol/L
Interpretations:		© 2.* •	87
PERFORMED ON PICOLLO CO2	11.00 III.00 III	(18-33)	mmol/L
Interpretations:	י איז איז איז איז איז איז איז איז איז אי	»	
PERFORMED ON PICOLLO CL		(98-108)	mmol/L
Interpretations:	רוכו לינד א א באר א הרואר א הארוז זא א בארו א הארוז זא א בארו		)¥
PERFORMED ON PICOLLO GLUCOSE		(73-118)	mg/dl
Interpretations:	רובוסעד אוראר עריייט דאאבוזיט. רובוסעד אוראר אורטיס		** **
PERFORMED ON PICOLLO CA		(8.0-10.3)	mg/dL
Interpretations:			
PERFORMED ON PICOLLO BUN	4,574 AREA	(7-22)	mg/dL.
Interpretations:			
PERFORMED ON PICOLLO		/o	
CREAT	• • • • • • • • • • • • • • • • • • • •	(0.6-1.2)	mg/dL
PERFORMED ON PICOLLO	CHEMISTRY ANALYZER		
ALK PHOS	55	(26-184)	U/L
Interpretations: PERFORMED ON PICCOLO	CHEMISTRY ANALYZER	3•8 🕏	4
ALT		(10-47)	U/L
Interpretations:	~*************************************		
PERFORMED ON PICCOLO	CHEMISTRY ANALYZER	(16-55)	τι/τ.
TBILI			mg/dL
Interpretations:			54 54
PERFORMED ON PICOLLO ALBUMIN		(3.3-5.5)	a/dI.
PROTEIN TOTAL	7.8	(6.4-8.1)	g/dL g/dL
Interpretations:			
PERFORMED ON PICOLLO	ANALYZER		
¥8			元 ·

L=Lo H=Hi \*=Critical R=Resist S=Susc MS=Mod Susc I=Intermed /A=Amended Comments= (0)rder, (I)nterpretations, (R)esult

FOR OFFICIAL USE ONLY

## FOR OFFICIAL USE ONLY

LAW ENFORCEMENT SENSITIVE (b)(6)2007@1033 Page 5 31ST COMBAT SUPPORT HOSPITAL TFN (PL 93-579) Personal Data - Privacy Act of 1974 PATIENT LAB INQUIRY 06 - (b)(6) For: (b)(6) Report requested by: (b)(6)(b)(6)CROP; (b)(6) M/16m Reg #: Military Unit: UNKNOWN Ph: (b)(6)BLOOD @ 1106 (Coll) ng/mL 40-4.3) STAT CK-MB Result Comment: Critical Value reported to @1113. RF Interpretations: Performed on Triage Meter analyzer. (5-107) ng/mL MYOGLOBIN ng/mL (0-0.4)TROPONIN I. . . . . . (b)(6)BLOOD 07 @ 1102 (Coll) Order comment: last set cardiac enzymes (0-4.3)ng/mL STAT CK-MB Interpretations: Performed on Triage Meter analyzer ng/mL (5-107) MYOGLOBIN ng/mL (0-0.4)< 0.05 TROPONIN I. (b)(6)BLOOD .-07 @ 0546 (Coll) ng/mL (0-4.3)Interpretations: Performed on Triage Meter analyzer ng/mL (5-107)MYOGLOBIN (0-0.4)ng/mL < 0.04 TROPONIN I. . . . . (b)(6)PLASMA @ 2337 (Coll) NEGATIVE FDP (b)(6)BLOOD 07 @ 2246 (Coll) x10 3/uL(4.8-10.8)x10 6/uL (4.20-6.10)3.97 RBC CNT g/dL (12.0-18.0)11.7 HGB . . . (42-52)34.9 (80.0 - 99.0)88.0 (27.0-31.0)29.4 pg g/dL (33.0-37.0)MCHC. 33.4 x 10(3)/uL. (130-400)225 PLATELETS . . . . . (20.0-44.0)LYMPH%. 18 (0.7-4.3)x10 3/uL LYMPH#..... (b)(6)SERUM 07 @ 2246 (Coll) mmol/L $\cdot \cdot (128 - 145)$ STAT NA+ 141 Interpretations: PERFORMED ON PICOLLO ANALYZER (3.3-4.7)mmol/L Interpretations: PERFORMED ON PICOLLO CHEMISTRY ANALYZER R=Resist S=Susc MS=Mod Susc I=Intermed \*=Critical

FOR OFFICIAL USE ONLY

/A=Amended Comments= (0)rder, (I)nterpretations, (R)esult;

LAW ENFORCEMENTO BUILD DII CID

## FOR OFFICIAL USE ONLY

LAB INOUIRY

0024 07 610789 23670

31ST COMBAT SUPPORT HOSPITAL TFN Personal Data - Privacy Act of 1974 (PL 93-579)

(b)(6)2007@1033

Page 6

	: (b)(6) 06 - (b)	)(6) 07	i i
Report requested by: (b)(6)			
CROP (b)(6) Ph:	(b)(6)	M/16m Military	Reg #: Unit: UNKNOWN
		(18-33)	SERUM mmol/L
Interpretations: PERFORMED ON PICOLLO ANALYZEI CL	P03 - 500	(98-108)	mmol/L
PERFORMED ON PICOLLO CHEMISTI GLUCOSE	7/1	(73-118)	mg/dl
PERFORMED ON PICOLLO CHEMISTI	RY ANALYZER 9.2	(8.0-10.3)	mg/dL
PERFORMED ON PICOLLO CHEMISTI BUN	(1995년 1997년	(7-22)	mg/dL
PERFORMED ON PICOLLO ANALYZEI CREAT	0.9	(0.6-1.2)	mg/dL
PERFORMED ON PICOLLO CHEMISTI ALK PHOS		(26-184)	U/L
PERFORMED ON PICCOLO CHEMISTI ALT	1887 No. 199	(10-47)	U/L
PERFORMED ON PICCOLO CHEMISTI  AST	RY ANALYZER 38 0.6	(16-55) (0.2-1.6)	U/L mg/dL
PERFORMED ON PICOLLO ANALYZEI ALBUMIN	3.9	(3.3-5.5) (6.4-8.1)	g/dL g/dL
PERFORMED ON PICOLLO ANALYZEI (b)(6) 07 @ 2246 (Coll)	R		BLOOD
STAT CK-MB	6.3 H*	(0-4.3)	ng/mL
The state of the s	alyzer 22.0 H <0.05	(5-107) (0-0.4)	ng/mL ng/mL
(b)(6) 07 @ 1534 (Coll) TSH	0.75		SERUM uIU/mL

## FOR OFFICIAL USE ONLY 0024 07 CID 789 23670

LAW ENFORCEMENT SENSITIVE

(b)(6)2007@1033 Page 7 31ST COMBAT SUPPORT HOSPITAL TFN (PL 93-579)Personal Data - Privacy Act of 1974 PATIENT LAB INQUIRY For: (b)(6) 06 - (b)(6) 07 Report requested by: (b)(6) CROP, (b)(6) (b)(6)M/16m Reg #: Military Unit: UNKNOWN Ph: (b)(6)SERUM @ 1534 (Coll) Interpretations: (Cont'd) Hyperthyroid: <0.15 uIU/mL Hypothyroid: 7 uIU/mL Performed on Mini-Vidas analyzer pmol/L (9-20)Interpretations: Performed on Mini-Vidas analyzer (4-8.3)pmol/L Interpretations: Performed on Mini-Vidas analyzer (b)(6)BLOOD 07 @ 1805 (Coll)  $\times$ 10 3/uL (4.8-10.8)WBC x10 6/uL(4.20-6.10)<sup>.</sup> 3.58 g/dL (12.0-18.0)·HGB 10.5 (42 - 52)30.5 (80.0-99.0) 85.3 MCV (27.0 - 31.0)pg MCH . 29.3 (33.0-37.0)g/dL MCHC... 34.3 x 10(3)/uL(130-400)187 PLATELETS (20.0 - 44.0)LYMPH%.......... (0.7-4.3)x10 3/uLLYMPH#. MM/HR (0-10)ESR . . . . . . . (b)(6)SERUM \_\_\_07 @ 1805 (Coll) Order comment: TSH and T4 please uIU/mL Interpretations: Euthyroid: 0.25-5 uIU/mL Normal ranges: Hyperthyroid: <0.15 uIU/mL Hypothyroid: 7 uIU/mL Performed on Mini-Vidas analyzer (9-20)pmol/L Interpretations: Performed on Mini-Vidas analyzer pmol/L (4-8.3)Interpretations: Performed on Mini-Vidas analyzer MS=Mod Susc I=Intermed R=Resist S=Susc \*=Critical H=Hi /A=Amended Comments= (O)rder, (I)nterpretations, (R)esult

(b)(6)2007@1033 Page 8 SUPPORT HOSPITAL TFN 31ST COMBAT Personal Data - Privacy Act of 1974 (PL 93-579) INQUIRY PATIENT LAB (b)(6)06 - (b)(6) 07 For: Report requested by: (b)(6)CROP, (b)(6)M/16m Reg #: (b)(6)Military Unit: UNKNOWN Ph: FECES (b)(6)07 @ 1936 (Coll) NEGATIVE O&P Result Comment: NO OVA AND PARASITES Interpretations: This test is specific for antigens of Giardia lamblia, Crytosporidium parvum, and Entamoeba histolytica/dispar. (b)(6)STOOL (FECES) 07 @ 1936 (Coll) STOOL CU: Final Report Bacteriology Result: NO SALMONELLA, SHIGELLA, YERSINIA, AEROMONAS, CAMPYLOBACTER, OR VIBRIO ISOLATED (b)(6) 07 @ 1936 (Coll) FECES Order comment: please also guaiac FECAL LEUKOCYTE . . NEGATIVE Result Comment: NO FECAL LEUKOCYTES SEEN OCCULT BLOOD NEGATIVE (b)(6)06 @ 2100 (Coll) BLOOD (4.8-10.8)x10 3/uL WBC . . . . . . . . . x10 6/uL (4.20-6.10)g/dL (12.0-18.0)(42-52)32.9 (80.0 - 99.0)(27.0-31.0) 29.1 MCH pg g/dL (33.0 - 37.0)MCHC. .32.6x 10(3)/uL(130-400)PLATELETS . . . . . . 146 (20.0-44.0)LYMPH%....... x10 3/uL (0.7-4.3)LYMPH#...... MM/HR (0-10)(b)(6)SERUM 06 @ 2100 (Coll) mmol/L (128 - 145)Interpretations: PERFORMED ON PICOLLO ANALYZER mmol/L (3.3-4.7)Η Interpretations: PERFORMED ON PICOLLO CHEMISTRY ANALYZER .mmol/L (18-33)Interpretations:

\*=Critical R=Resist S=Susc MS=Mod Susc []=Uncert /A=Amended Comments= (0)rder, (I)nterpretations, (R)esult

100

(98-108)

mmol/L

PERFORMED ON PICOLLO ANALYZER

### FOR OFFICIAL USE ONLY

## 0024 07 CID789 23670

LAW ENFORCEMENT SENSITIVE



31ST COMBAT SUPPORT HOSPITAL TFN

(b)(6)2007@1033 Page 9

(PL 93-579)

Personal Data - Privacy Act of 1974 PATIENT LAB INQUIRY 06 - (b)(6) For: (b)(6) 07

CROP, (b)(6) Ph:		(b)(6)	M/16m Milita	Reg #: ry Unit: UNKNOWN
(b)(6) 06 @ 210				SERUM
Interpretations PERFORMED ON GLUCOSE . Interpretations	PICOLLO CHEMISTE	253 E2 E50	(73-118)	mg/dl
PERFORMED ON	PICOLLO CHEMISTE	RY ANALYZER 9.1	(8.0-10.3)	mg/dL
PERFORMED ON	PICOLLO CHEMISTE	430 (2	(7-22)	mg/dL
PERFORMED ON	PICOLLO ANALYZEI		(0.6-1.2)	mg/dL
ALK PHOS. Interpretations		13	(26-184)	U/L
	PICCOLO CHEMISTE		(10-47)	U/L
AST TBILI Interpretations		27 0.6	(16-55) (0.2-1.6)	U/L mg/dL
ALBUMIN . PROTEIN TO Interpretations	PICOLLO ANALYZER TAL	3.5 7.4	(3.3-5.5) (6.4-8.1)	g/dL g/dL
(b)(6) 06 @ 200	5 (Coll)		(3.5-6.0)	BLOOD 왕
WBC RBC CNT . HGB HCT MCV MCV MCHC PLATELETS LYMPH%	5 (Coll)	3.59 L 10.8 L 33.2 L 92.4 30.2 32.7 L	(4.8-10.8) (4.20-6.10) (12.0-18.0) (42-52) (80.0-99.0) (27.0-31.0) (33.0-37.0) (130-400) (20.0-44.0) (0.7-4.3)	

# FOR OFFICIAL USE ONLY

0024 07 011789 23670

LAW ENFORCEMENT SENSITIVE

2007@1033

Page 10

31ST COMBAT SUPPORT HOSPITAL TFN

Personal Data - Privacy Act of 1974 (PL 93-579)

PATIENT LAB INQUIRY

For: (b)(6) 06 - (b)(6) 07

For: (b)(6) 06 - (b)(6) Report requested by: (b)(6)	07	
CROP, (b)(6) Ph:	M/16m Militar	Reg #: y Unit: UNKNOWN
(b)(6) 06 @ 2005 (Coll) NA+	(128-145)	BLOOD mmol/L
PERFORMED ON PICOLLO ANALYZER  K	(3.3-4.7)	mmol/L
PERFORMED ON THE PICOLLO CHEMISTRY ANALYZER CO2 21 Interpretations:	(18-33)	mmol/L
PERFORMED ON PICOLLO CHEMISTRY ANALYZER CL	(98-108)	mmol/L
PERFORMED ON PICOLLO CHEMISTRY ANALYZER GLUCOSE 206 H Interpretations:	(73-118)	mg/dL
PERFORMED ON PICOLLO CHEMISTRY ANALYZER CA 9.4 Interpretations:	(8.0-10.3)	mg/dL
PERFORMED ON PICOLLO CHEMISTRY ANALYZER BUN 17	. (7-22)	mg/dL
Interpretations: PERFORMED ON PICOLLO ANALYZER CREAT 1.0 Interpretations:	(0.6-1.2)	mg/dL
PERFORMED ON PICOLLO CHEMISTRY ANALYZER  (b)(6) 06 @ 2005 (Coll)  TSH 0.27		SERUM uIU/mL
Interpretations: Normal ranges: Euthyroid: 0.25-5 uIU/mL Hyperthyroid: <0.15 uIU/mL Hypothyroid: 7 uIU/mL	• 3	
Performed on Mini-Vidas analyzer FT4 10	(9-20)	pmol/L
Interpretations: Performed on Mini-Vidas analyzer T3 FREE 2.8 L Interpretations: Performed on Mini-Vidas analyzer	(4-8.3)	pmol/L
(b)(6) 06 @ 2005 (Coll) CHOLESTEROL 120 Interpretations: Desirable: <200 mg/dL	(100-200)	SERUM mg/dL

Page 11

LAW ENFORCEMENT SENSITIVE

31ST COMBAT SUPPORT HOSPITAL TFN

(b)(6)2007@1033 Personal Data - Privacy Act of 1974 (PL 93 - 579)

PATIENT LAB INOUIRY

For: (b)(6) 06 - (b)(6) 07 Report requested by: (b)(6)

(b)(6)CROP, (b)(6)M/16m Req #: Military Unit: UNKNOWN Ph:

(b)(6)06 @ 2005 (Coll) SERUM

Interpretations: (Cont'd) Borderline: 200-239 mg/dL

>239 mg/dLHigh: mg/dL (40)HDL

Interpretations: Negative risk factor: >59 mg/dL Risk factor: <40 mg/dL

mg/dL (60 - 149)TRIGLYCERIDE. . .

Interpretations:

Normal: <150 mg/dL Borderline: 150-199 mg/dL High: 200-499 mg/dL Very High: >499 mg/dL CHOL TOT/HDL. . . . . .

mq/dL LDL . . . . . . . . . 66

Interpretations: Reference Ranges:

LDL Cholesterol values are invalid when Triglycerides >400 mg/dL

<100 mg/dLOptimal: Near Optimal: 100-129 mg/dL Borderline: 130-159 mg/dL160-189 mg/dL High: Very High: >189 mg/dL

(30) 'mg/dL

Interpretations:

VLDL not valid if Triglyceride level is >400 mg/dL

R=Resist S=Susc MS=Mod Susc I=Intermed \*=Critical (I)nterpretations, (R)esult Comments= (0)rder, /A=Amended



# FOR OFFICIAL USE ONLY 0024 07 CID789 23670

ISN: (b)(6)	Time Dispatched:///// Time On Site:  Time Off Site:  Time Medevac Arrived:	Date: (b)(b)	
ISN (b)(6)	Time Medevac Arrived:	Can Cible Constitution	
TOWN TOWN TO SEE TO THE SECOND ASSESSMENT OF THE SECOND			
Camp:	Medevac Call Sign: LZ Location:		
Chief Complaint:			
ΛgeSex_ <u>/ γ</u> LOC: Alert	Verbal Painful Unresponsi	VC	
Initial Vitals	2nd Vitals	3.3.3.3rd Vitals	
Blood Pressure <u>(</u> )	Blood Pressure	Blood Pres	sure
Pulse	Pulse	Pulse_v	
Respiration Rate 2/2	Respiration Rate	Respiration	Rate
Temp_/	Temp	Temp_	
SPO2 (2)	SPO2	SPO2	
ast Medical History:			
Allergies: (())(()			
Current Medications: 133			
ssessment: / / / / / / / / / / / / / / / / / / /	inci CA ciris Dino, ave		Statis
lan: CTD Struck	with company and Defending		2)/(2/12
atient Outcome:			
reatment Rendered On Scene/Reconin			
ha! Disposition: RTC: Sick call			
anslator Present: Yes: No:	FOR OFFICIAL USE ONLY	The state of the s	
P Support: Yes: No:	LAW ENFORCEMENT SENSITIVE		
REPARED BY (Signature & Title). (6)	DEPARTMENT/SERVIACELI	JODI GARDI	25891

#### I AW ENGODCEMENT CENCITIVE

#### CONVOY LIST OF REMAINS OF DECEASED PERSONNEL

#### PRIVACY ACT STATEMENT

AUTHORITY: 10 USC Sections 1481 through 1488, EO 9397, Nov. 1943 (SSN).

PURPOSE AND USE: This form is used to establish initial identification of deceased personnel.

DISCLOSURE: Personal information provided on this form is given on a voluntary basis. Failure to provide this information, however, may result in improper identification of the deceased person and person making visual identification.

1. FROM		2. TO			3. DATE PREPARE	D 4. PAGE
Cam Remembrance II	200 20 <b>0</b> 200 200 200 200 200 200 200 200 200 2	Mortuary Affairs	70 XXX XX	a व	(YYYYMMDD) 2007 (b)(6)	
Camp Cropper, Iraq	0 PM 0 1 1 2 1 2 1 1 1 1 1 1 1 1 1 1 1 1 1 1	Sather Airbase, B		DENT /If!	2007 (b)(6)	OF 1 PAGES
5. VEHICLE/AIRCRAFT ID NUMBER	6. EVACUATION NUMBER	7. TENTATIVELY II  a. NAME (Last, First,		b. GRADE	r <del>a na garaga na filikataya</del>	d. ORGANIZATION
		Mahmoud, Naffa Ibi	· · · · · · · · · · · · · · · · · · ·	Sunni	0. 00.	Detainee
	546 18 <del>5</del> 8	ISN (b)(6)				
			2. 2. 2.			
			<u></u>			75 100 100 100 100 100 100 100 100 100 10
				,		
			a posteroldžim džianoskidanos išadelim vos dvi	,		
				1,0		
			<b>X</b>			
					•	
82 7-						
3.7		<b>©</b> :				
	3/2/8					
		3.* 		_		
8. AIRCRAFT/VEHICLE	9. AIRCRAFT/VEHICI					
a. TIME	a. NAME (Last, Figst) M 2(b)(6)	yd¢le Initial)		b. <b>GRADE</b> (b)(6)	c. ORGANIZATION 324th MP BN	
a. 11171C			*	; (D)(O)	32 SECTION 12	e. DATE SIGNED
b. DATE (YYYYMMDD) 2007 (b)(6)	·					( <u>үүүүммдд)</u> (b)(6)
10. AIRCRAFT/VEHICLE ARRIVED	a. NAME (Last, First, M	liddle Initial)		b. GRADE	c. ORGANIZATIO	ON .
a. TIME	d. SIGNATURE			( <del>1</del> 87)		e. DATE SIGNED
b. DATE (YYYYMMDD)				•(,)		(YYYYMMDD)

DD FORM 1075, JUL 1998

PREVIOUS EDITION MAY BE USED.

**APD PE v1.00** 

	T ATA ATT	TOTAL CONTINUE	0024 QVacci	
	LAW ENFO	RCEMENT SENSITIVE	The stage of the	1.789 236
		USCITATION RECO		
	For use of this form,	see MEDCOM Circular 40-5		
PART 1 - Complete this report immediately follows  1. DATE: (b)(6)	wing the event. Place the original 2. LOCATION OF RES			ng supervisor/OIC.
\\\\\\\\\\\\\\\\\\\\\\\\\\\\\\\\\\\\\\			Ward: Wire	to []
3. PATIENT STATISTICS:		CCU NICU	PICU ED PA	ACU L OR
Age: NA Gender: M	_ Diagnostic/Proced	1		
Height (in): NA	Outpatient Clinic:			
Weight (lbs): NA Weight (kg): NA	Other (Specify):			
4. INITIAL CONDITION:	5. INITIAL RHYTHM:			
CONSCIOUS? BREATHING?	Asystole	Pulseless Electrica	al Activity	
Yes No Yes No	Bradycardia	Ventricular Fibrilla	ition	₩ - 31
PULSE?	Perfusing Rhythm	☐ Ventricular Tachy	cardia	
Yes No Pulse Site:	RETURN OF SPONTAN	EOUS CIRCULATION (RO	sc).	
WITNESSED ARREST? (b)(6)	Returned at:		Never Achieved	
Yes No Unknown	J			
	Unsustained ROSC	:	] > 20 min	
MONITORED AT ONSET?				
X Yes No	TIME CPR STOPPED:	459 DUE TO:	ROSC DNR	Death
6. IMMEDIATE CAUSE OF ARREST/EVENT: (Check One)	7. RESUSCITATION AT	TEMPTED:	8. EVENT TIMES: (The ti	
(Check One)	YES (Check all tha	t apply)	Resuscitation Council in-hospita	l chain of survival.)
Hypotension/Hypovolemia		nt 🔲 Cardiac Massage	Collapse/Arrest Onset:	Time (Military)
Lethal Arrhythmias	Chest Compression		CPR Started:	1410
☐ Metabolic			1st Defibrillation:	200
Myocardial Infarction or Ischemia	NO (Check one)	·*************************************	Airway Achieved:	
Respiratory Depression		(BLS/ALS not needed)	1st Dose Epinephrine:	Ima FT
Trauma	Do Not Resuscitate	¥ 10 10 10 10 10 10 10 10 10 10 10 10 10	Code Team Called:	2-1 mg -iV
Unknown		Prior to Resuscitation	☐ Yes ☐ No	1Amp 50.1V
X Other: Detainer to Dévaince Assa	A series of the			(6)
9. INTERVENTIONS:				
CHECK THOSE IN PLACE AT START OF RESUSCITAT	ION) (CHECK THOSE IN	VITIATED DURING RESUSCITATIO	N, NOTE TIME) COMME	INTS
IV Access Gauge: Site	Time(s	1410_/		
Endotrachael Tube Size: 4.5	Time(s)	1410./		1
Mechanical Ventilation	Time(s)	)· <u></u>		
Arterial Line	Time(s)	/		
Central Venous Line	Time(s)			
Pulmonary Artery Catheter	Time(s)	·		
Nasogastric Tube	Time(s)			
Pacing Device (Specify):	Time(s)			
Implantable Defibrillator/Cardioverter	☐ Time(s)			
Other (Specify):	Time(s)			
ATIENT DISPOSITION FOLLOWING RESUSC	ITATION:		SCALE: (Post-resuscitation	
Mortuary		Circle appropriate score EYE OPENING	for each parameter, then	
ATIENT IDENTIFICATION (For typed or written en	ries note: Name-last, first.	4 - Spontaneously	MOTOR RESP 6 - Obeys ve	rbal commands
oiddle initial; grade; DOB; hospital or medical facility)	<u></u>	3 - To voice		painful stimulus
NAFFA IBRAHIM N	JAH MOUD	2 - To pain 1 - No response	• 1	s from pain stimulus ecorticate posturing
(b)(6)		VERBAL RESPONSE	2 - Extension	, decerebrate
		5 - Oriented, converses 4 - Disoriented, convers		-88 E E
	• 12	3 - Inappropriate respon	entropies and the second secon	(CIII

inappropriate responses

2 - Incomprehensible sounds

MEDCOM FORM 679-R (TEST) (MCHO) JUN 03FOR OPHCOME ENTHONS ARE OBSOLETE A ALL DELLA D

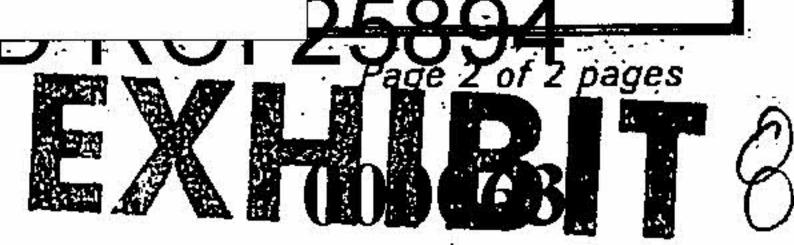
ACLU-RDI 5557 p.60

LAW ENFORCEMENT SENSITIVE

1	\$2 <b>.6</b> 49	E	VILERGE!	1CA KE	SUSCH	MAHON	RECOR	D - PA	1 2	(b) (	6)	(b) (6)	ş.
	TIVIE (Military):	1435	1440	1441	1442	1443	1444	1445	1447	1449	145	1456	1455
986	BLOOD PRESSURE			•						3			
	HEART RATE		• 1			•							
-	PULSE PALPABLE (Y/N)	•	-										
		./									1.7		
V	COMPRESSION (* = CPR)	المرابع	V	V-	1.		· · ·	V		· V			
T	RHYTHM	VAb							,			1945104	p
	DEFIBRILLATION (Joules: 200, 300, 360)	x2		χl	-					In the section and a section	XI		
<u>ب</u>	CARDIOVERSION												,
-	(Joules: 50, 100, 200, 300, 360)	•										1	
	PACING PERFORMED (V)			Art Senstration for the Control of t									
. [	RESPIRATIONS	bagged	i»								-		
	TEMPERATURE		•										
- 1	VALVE MASK w/100% 0₂ (√)	V		~	V	V	V	١	V	レ	V	1	V
	INTUBATED (V)	i		V	~	V	i	V	V	V	V		V
R N	MASK (Specify)												
	% OXYGEN (O <sub>2</sub> )	100	**************************************				:			tigat de este			
Y	PULSE Ox / O2 SATS	95	95	95	95	95	95	95	95				
VI .	Note dose and route.												
E  -	AMIODARONE		-										**************************************
	ATROPINE												
n 1	DOPAMINE		× 6										
r	EPINEPHRINE				•		<b>V</b>			V		\ \ \ \ \ \ \ \ \ \ \ \ \ \ \ \ \ \ \	
5	LIDOCAINE												• •
V	PROCAINAMIDE			<u> </u>								<b>1.</b>	1000
>	VASOPRESSIN				40ma			2002 	-	•			40Mg
_  -	POTASSIUM (K)		, ,		J		All bellion						
7 H	GLUCOSE CALCAN												
<b>Ş</b>  -	CALCIUM (Ca) MAGNESIUM (Mg)									•			, ,
	PH							MERCHANIC E			•		
								95.000 00000 		•			<b></b>
2	pCO <sub>2</sub>	1944) 152					9 <b>e</b> 8	.5 .61		tigg grans			
3	pCO <sub>2</sub>	•				χη (192 <u>0) - Σί</u> (1 <b>.Σ</b> )	\$ <b>•</b> \$						*1

MEDCOM FORM 679-R (TEST) (MCHO) JUN 03

FOR OFFICIAL USE ONLY LAW ENFORCEMENT SENSITIVE



EWERGENCY RESUSCITATION RECORD - PART 2 TIME (Military): . BLOOD PRESSURE HEART RATE PULSE PALPABLE (Y/N) COMPRESSION (\* = CPR) RHYTHM dsustale DEFIBRILLATION (Joules: 200, 300, 360) CARDIOVERSION (Joules: 50, 100, 200, 300, 360) PÁCING PERFORMED (V) RESPIRATIONS TEMPERATURE VALVE MASK  $\langle \checkmark \rangle$ . w/100% 02 INTUBATED **(√)** MASK (Specify) % OXYGEN (O2) 3 PULSE Ox / Oz SATS Note dose and route. M AMIODARONE ATROPINE DOPAMINE EPINEPHRINE LIDOCAINE PROCAINAMIDE ··· VASOPRESSIN POTASSIUM (K) GLUCOSE CALCIUM (Ca) MAGNESIUM (Mg)  $pCO_2$ G  $pO_2$ HCO<sub>3</sub> COMMENTS: (b)(6)NURSE (Signature & Title) PHYSICIAN (Signature & Title) (b)(6)MEDCOM FORM 679-R (TEST) (MCHO) JUN 03 FOR OFFICIAL USE ONLY

FOR OFFICIAL USE ONLY

ACLU-RDI 5557 p.62

LAW ENFORCEMENT SENSITIVE



610/89-45670

113	FOR OFFICIAL USE ONLY 0024 07 C1D789 23
PREVIOUS EDITION IS USA	
MEDICAL RECO	RD CHRONOLOGICAL RECORD OF MEDICAL CARE
DATE	SYMPTOMS, DIAGNOSIS, TREATMENT, TREATING ORGANIZATION (Sign each entry)
5	MIDHUE ACED MALE BROUGHT TO EMT & being "Found down"
5) -7	in carpoind. Resaciphen began as serve. His known 140
1500	Nepholic systems including Dishele - initial B5 = 66, 91000 aup D5
	BS-> 223 ACLS on some - dehb x1, lakhated, by Epi
· · · · · · · · · · · · · · · · · · ·	18ge IV DA. In Epiver IV.
	Upar arrive to sur a 1435 pt unasponsive, CPR in pugass
	7 AMBU/ET hb. Generally atracmone
	Repili fixed, dilated
	- Breath souls clear bilat & assistance.
	- No jedes.
	- Placed on AED - shock x/ @ 3Go (VF16) -> asyst
	CPR continued - In Epi - CPR (per ACLS) - Wasupressin -
	ALLS/AED Marchy - Epi
	Alls protocol proceeded & 24 minutes ato response -
	- no signs of actively or fibrillation
	pronovned @ 1459. (b)(6)
	CAMP CROPPER FRAD
	CAMP CROPPER TRAP
IOSPITAL OR MEDICAL	FACILITY DEPART./SERVICE RECORDS MAINTAINED AT
SPONSOR'S NAME	SSN/ID NO. RELATIONSHIP TO SPONSOR

PATIENT'S IDENTIFICATION: (For typed or written entries, give: Name - last, first, middle; ID No or SSN; Sex; Date of Birth; Rank/Grade.)

(b)(6)

CHRO

CHRONOLOGICAL RECORD OF MEDICAL CARE

Medical Record

STANDARD FORM 600 (REV. 6-97)
Prescribed by GSA/ICMR
FIRMR (41 CFR) 201-9.202-1

REGISTER NO.

CAMP CRUPPER, EME

WARD NO.

HOSPITAL REPORT OF THIS FORM, SEE AR 40400; THE PROPONENT AGENC	F DEATH	HE SURGEON GENERA	A DEL SINE EDERATE DAS	E AND E	OCATION OF		L ER IRAQ
Prepare, in one copy only, Items 1 through Print or type entries.	Instructio	ons - Medical C	of the	ttendan form, wi	ce will: thout delay to necessary a	o the Regis	trar or Administrative Officer or preparation of required
S	ECTION A -	ATTENDING M		OFFICER	'S REPORT		
1. PATIENT DATA (Patient's ward plate will identifying data if available) (b)(6)	ill be used to	PERSONA imprint	0 <del>0</del> 0 20	88 Y	TH (Hour-day-n		3. MEDICAL EXAMINER/ CORONER'S CASE  YES NO
(b)(6)			4. RELIG			<u> </u>	5. CHAPLAIN NOTIFIED  YES NO
			6. NAM		사이 전환하다	ELATIONS	IIP OF RELATIVE OR FRIEND
	en e	**************************************		6 <b>6</b> 0	2,3		
Patient's name (Last, first, middle initial) Gr Social Security Account No., Register Numb	ade, per and War	d Number					
The second secon	CAUSE O	F DEATH	•				APPROXIMATE INTERVAL BETWEEN ONSET AND DEATH
7a. DISEASE OR CONDITION DIRECTLY LEADING TO DEATH (This does not mean the mode of dying, e.g., heart failure, asthenia, etc. It means the disease, injury, or complication which caused death)	300 5.00 5.00 5.00 5.00 5.00 5.00 5.00 5	r as a conseque					40 minutes
7b. ANTECEDENT CAUSES (Morbid conditions, if any, giving rise to the above cause, stating the underlying condition last)	DUE TO (0. (1)  H 4/1	RETENSIO	ence of)			•	
8. OTHER SIGNIFICANT CONDITIONS CONTRIBUTING TO THE DEATH, BUT NOT RELATED TO THE DISEASE OR CONDITION CAUSING IT	a.	FTABOLIC	5 YA	DRO.	μE		
9. DATE  (b)(6)  10. TYPED DR PRIN IN ATTENDANCE (b)(6)	ITED NAME ANI	O GRADE OF MEDIC	CAL OFFICER	(b)(		EDICAL OFFIC	ER IN ATTENDANCE
	SECT	ION B - ADMIN	ISTRATIN	E ACT	ION		
TYPE OF ACTION		HOUR .	· D	AY	MONTH	YEAR	INITIALS OF RESPONSIBLE OFFICER
12. TELEGRAM TO NEXT OF KIN OR OTHER AUTHORIZE	D PERSON						
13. POST ADJUTANT GENERAL NOTIFIED  14. IMMEDIATE CO OF DECEASED NOTIFIED	The support of the state of the		•				
15. INFORMATION OFFICE NOTIFIED.							
16. POST MORTUARY OFFICER NOTIFIED	1.20 1.20 1.20 1.20 1.20 1.20 1.20 1.20				10 10011-1-1-1-1 1-1-1-1-1-1-1-1-1-1-1-1	5.3 E.C. C.	
17. RED CROSS NOTIFIED							
18. OTHER (Specify)			·	, i			
19.		5- 	•	55. 20.	24 - 456 L-469 FOCENS - COTOCK - 45 - 45	ļ	
		CTION C - REC	ORD OF A		554 L - 2014 C (2014 C)		
20. AUTOPSY PERFORMEO (If yes, give date and place)  YES NO	5 <b>4</b> <b>5</b> %	## ## ## ## ## ## ## ## ## ## ## ## ##		21. A	UTOPSY ORDER	ED. BY (Signati	n <i>e)</i>
22. PROVISIONAL PATHOLOGICAL FINDINGS	9	© (C)					
		;; <b>I</b> \$	Œ			≅•	
23. DATE 24. TYPED NAME AUTOPSY	AND GRADE OF	PHYSICIAN PERFO	RMING	25. 8	SIGNATURE OF PI	HYSICIAN PER	FORMING AUTOPSY
26. DATE 27. TYPED NAME A	AND GRADE OF	REGISTRAR		. 28. 5	SIGNATURE OF R	EGISTRAR	

DA FORM 3894, OCT 72

REPLACES DA FORM 8-257, 1 JAN 61, WHICH WILL BE USED.

**USAPA V2.01** 

#### AGENT'S INVESTIGATION REPORT

CID Regulation 195-1

**ROI NUMBER** 

0024-07-CID789-23670

PAGE 1 OF 1 PAGES

DÉTAILS

About 1600, 8 Jun 07, this office received the Preliminary Autopsy Report from the Armed Forces Institute of Pathology (AFIP) concerning the autopsy of Mr. MAHMOUD which revealed the cause of death was hypertensive atherosclerotic cardiovascular disease and the manner of death was natural. The findings of the AFIP were consistent with the findings of this office. (See Preliminary Autopsy Report)

About 1530, 2 Jul 07, SA b(6), b(7)(C) interviewed SGT b(6), b(7)(C) 634<sup>th</sup> Brigade Support Battalion (BSB), 324<sup>th</sup> Military Police (MP) Battalion (BN), Camp Cropper, Iraq, APO AE 09342 (CCIZ), who was part of the on duty guard force on the afternoon of 26 May 07. SGT b(6), b(7)(C) stated he was the cat walk Non-Commissioned Officer-in-Charge (NCOIC) and due to the location of the incident he could not see what was going on during the incident. (See Canvass Interview Worksheet)

About 0955, 3 Jul 07, SA<sup>b(6)</sup>, b(7)(C) interviewed SPC b(6), b(7)(C) 324<sup>th</sup> MP BN, CCIZ, who stated he was part of the on duty guard force on the afternoon of 26 May 07, and was not in a position to observe or be involved in the incident.

About 1555, 11 Jul 07, this office received the Final Autopsy Report, which included the toxicology report and certificate of death, from the AFIP. Review of the report confirmed the cause of death was hypertensive atherosclerotic cardiovascular disease and the manner of death was natural. Their findings are consistent with the findings of this investigation. (See Final Autopsy Report, Toxicology Report, and Death Certificate)

About 0845, 22 Aug 07, SA**b(6)**, **b(7)(C)** Camp Cropper CID Office, CCIZ, interviewed SPC **b(6)**, **b(7)(C)** 31<sup>st</sup> Combat Support Hospital (CSH), CCIZ, who stated she observed other on scene personnel perform life saving measures but did not participate herself.

About 0900, 18 Sep 07, this office received the digital autopsy photographs from the AFIP. (See Photograph Packet) ///Last Entry///

TYPED AGENT'S NAME AND SEQUENCE NUMBER sab(6), b(7)(C), b(7)(F)

 $\overline{6}$ ), b(7)(C)

ORGANIZATION

86<sup>th</sup> MP DET (CID) (FWD)

CAMP CROPPER, BAGHDAD, IRAQ

TE 40 Comt 07

CLU DDII CID ROI 25898

FOR OFFICIAL USE ONLY

ACLU+R. D. 65 57 p. 65

## Exhibit(s) 10

Pages 000068 thru 000070 referred to:

COMMANDER
USAMEDCOM
ATTN: FOIA OFFICE, STOP 76
1216 STANLEY ROAD, 2<sup>ND</sup> FLOOR
FORT SAM HOUSTON, TX 78234-5049



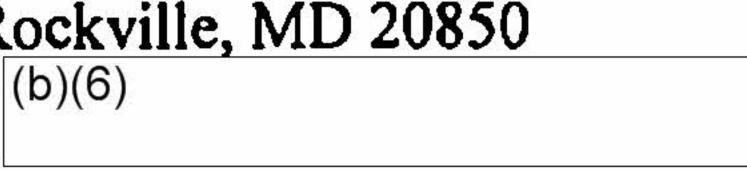
0024 07 CID789 23670





### ARMED FORCES INSTITUTE OF PATHOLOGY Office of the Armed Forces Medical Examiner

1413 Research Blvd., Bldg. 102 Rockville, MD 20850





#### PRELIMINARY AUTOPSY REPORT

Name: Mahmoud, Naffa Ibrahim

ISN: (b)(6)

Date of Birth: (b)(6)

1954 2007

Date of Death (b)(6)

Date/Time of Autopsy: (b)(6) 2007

@0730

Date of Report: 2 June 2007

Autopsy No.: (b)(6)

AFIP No.: Pending Rank: Iraqi civilian Place of Death: Iraq

Place of Autopsy: Port Mortuary, Dover

AFB, DE

Circumstances of Death: This 53 year-old Iraqi detainee reportedly collapsed while speaking with his son, who is also a detainee, at Compound 2B, Camp Remembrance II, Theatre Internment Facility, Camp Cropper, Bagdad, Iraq.

Authorization for Autopsy: Office of the Armed Forces Medical Examiner, IAW 10 **USC 1471** 

Identification: Accompanying documentation establishes presumptive identification

CAUSE OF DEATH: Hypertensive atherosclerotic cardiovascular disease

MANNER OF DEATH: Natural

FOR OFFICIAL USE ONLY and may be exempt from mandatory disclosure under FOIA. DoD 5400.7R, "DoD Freedom of Information Act Program", DoD Directive 5230.9, "Clearance of DoD Information for Public Release", and DoD Instruction 5230.29, "Security and Policy Review of DoD Information for Public Release" apply.

These findings are preliminary, and subject to modification pending further investigation and laboratory testing.

## FOR OFFICIAL USE ONLY

## I AWENFORCEMENT SENSITIVE

AUTOPSY REPORT (b)(6)
Mahmoud, Naffa

#### PRELIMINARY AUTOPSY DIAGNOSIS

- I. Hypertensive atherosclerotic cardiovascular disease:
  - A. Coronary artery calcifying atherosclerosis
    - 1. Left coronary artery with 95% stenosis
    - 2. Left anterior descending artery with 99% stenosis
    - 3. Left circumflex artery with 75% stenosis
    - 4. Right coronary artery with 95% stenosis
  - B. Subendocardial fibrosis, anterior wall of the left ventricle, 1.5 x 1.0 x 0.5 centimeters
  - C. Cardiomegaly, 580 grams
  - D. Granular kidneys
- II. Evidence of medical therapy:
  - A. Endotracheal tube appropriately positioned and secured with tape
  - B. Five electrocardiogram pick ups on the anterior torso
  - C. Two defibrillator pads appropriately positioned on the anterior torso
  - D. Intravenous catheter in the right antecubital fossa secured with purple tape
  - E. Puncture mark to the left antecubital fossa
  - F. Bilateral anterior rib fractures
- III. Post-mortem changes:
  - A. Lividity fixed on the posterior surface of the body except where exposed to pressure
  - B. Rigor passing to an equal degree in all extremities
  - C. Body cold
- IV. Identifying marks:
  - A. Brown papule on the right upper cheek, 1/8-inch
  - B. Well healed scar to the lateral and upper surface of the right thigh
  - C. Well healed scar above the right knee, 1-1/2 x 1-inches
  - D. Firm, raised subdermal nodule to the anterior surface of the right foot, 1/2-inch
  - E. Missing right 5<sup>th</sup> toe
- V. Toxicology: pending





### AUTOPSY REPORT (b)(6) Mahmoud, Naffa

ADDITIONAL PROCEDURES

- Documentary photographs are taken by OAFME staff photographers.
- Full body radiographs and computed tomography are obtained.
- Specimens retained for toxicology testing and/or DNA identification are: Blood, vitreous, bile, urine, gastric contents, brain, heart, lung, liver, spleen, kidney, adipose and psoas muscle.
- The dissected organs are forwarded with the body:
- Selected portions of organs are retained in formalin, with preparation of histological slides.
- Personal effects are released to the appropriate mortuary operations representatives

(b)	(6)		(b)(6)	
	/I- \ /O\			
	(b)(6)	Medical Examiner	(b)(6)	Medical Examiner

#### FOR OFFICAL USE ONLY

LAW ENFORCEMENT SENSITIVE 0024 07 CID 789 23670

#### **CANVASS INTERVIEW WORKSHEET**

SA <b>b(6)</b> , <b>b(7)(C)</b>	
	conducted canvass interviews of the following
	pertaining to this investigation as annotated in the
remarks section below.	

Q: Were you working on 26 Mayor, Blds 1.	(magn. 128 of 1400)
Q: Did you see MM. I 13 Tahin NAFRA Mg H Q: Did you see any one assuult MM. Maho Q: Did the incident appear to be natural?	MOUN allapse?
Q: Didyon see any one assuult ma. Maho	noul.?
Q: Did the incident appear to be natural?	
Q: Are for folling the troth, ? b(6), b(7)(C)	
b(6), b(7)(C)	3.505 07

	U(U), U(T)(C)	3505 07
Rank, Name	$\leq b(6), b(7)(C)$ (6), b(7)(C)	0955
SSN b	(6), b(7)(C)	
Unit/Home Address	B-10 1st g & 1481 8mg	324TH MP BN
Sponsor's Info		
Remarks	Cut work 8, new was a contract Call for made, like	diusetic
	مورد به در مانگذری در در می و میشاهدی در در است. مورد به در مانگذری در در میشاهدی در در در است.	
	4	
	\\	

Rank, Name	b(6), b(7)(C)	7)(C) 2 J	2507
SSN	b(6), b(7)(C)	1530	<u> </u>
Unit/Home Address	634 M BSB	32474 MD	BN CC12
Sponsor's Info			
Remarks	Catwalk No Did not see as Was not in my will ny duting	ing Signt, du	national interpret

## Exhibit(s) 12

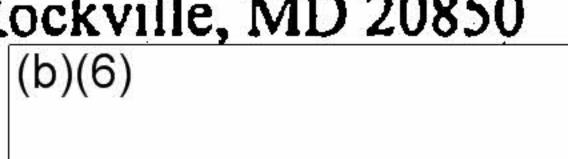
Pages 000072 thru 000083 referred to:

COMMANDER
USAMEDCOM
ATTN: FOIA OFFICE, STOP 76
1216 STANLEY ROAD, 2<sup>ND</sup> FLOOR
FORT SAM HOUSTON, TX 78234-5049



## ARMED FORCES INSTITUTE OF PATHOLOGY Office of the Armed Forces Medical Examiner

1413 Research Blvd., Bldg. 102 Rockville, MD 20850





#### FINAL AUTOPSY REPORT

Name: Mahmoud, Naffa Ibrahim

ISN: (b)(6)

Date of Birth: (b)(6)

Date of Death: (b)(6) 2007

Date/Time of Autopsy: (b)(6) 2007

1954

@0730

Date of Report: 28 June 2007

Autopsy No.: (b)(6)

AFIP No.: (b)(6)

Rank: Iraqi detainee
Place of Death: Iraq

Place of Autopsy: Port Mortuary, Dover

AFB, DE

Circumstances of Death: This 53 year-old Iraqi detainee reportedly collapsed while speaking with his son, who is also a detainee, at Compound 2B, Camp Remembrance II, Theatre Internment Facility, Camp Cropper, Bagdad, Iraq.

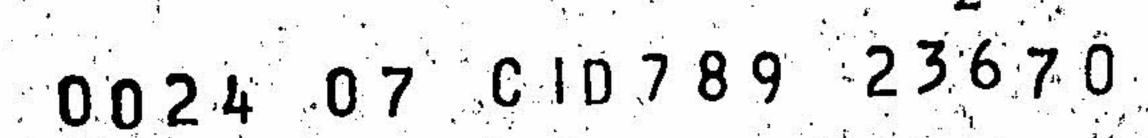
Authorization for Autopsy: Office of the Armed Forces Medical Examiner, IAW 10 USC 1471

Identification: Accompanying documentation establishes presumptive identification

CAUSE OF DEATH: Hypertensive atherosclerotic cardiovascular disease

MANNER OF DEATH: Natural

FOR OFFICIAL USE ONLY and may be exempt from mandatory disclosure under FOIA. DoD 5400.7R, "DoD Freedom of Information Act Program", DoD Directive 5230.9, "Clearance of DoD Information for Public Release", and DoD Instruction 5230.29, "Security and Policy Review of DoD Information for Public Release" apply.



# FINAL AUTOPSY DIAGNOSES

### I. Hypertensive atherosclerotic cardiovascular disease:

- A. Coronary artery calcifying atherosclerosis
  - 1. Left coronary artery with 95% stenosis (gross observation)
  - 2. Left anterior descending artery with 99% stenosis (gross observation)
  - 3. Left circumflex artery with 75% stenosis (gross observation)
  - 4. Right coronary artery with 95% stenosis (gross observation)
- B. Transmural cardiac myocyte replacement fibrosis, anterior wall of the left ventricle,  $1.5 \times 1.0 \times 0.5$  centimeters
- C. Cardiomegaly (580 grams) with cardiac myocyte hypertrophy,
- D. Hypertensive changes of the kidneys

#### II. Evidence of medical therapy:

- A. Endotracheal tube appropriately positioned and secured with tape
- B. Five electrocardiogram pick ups on the anterior torso
- C. Two defibrillator pads appropriately positioned on the anterior torso
- D. Intravenous catheter in the right antecubital fossa secured with purple tape
- E. Puncture mark to the left antecubital fossa
- F. Bilateral anterior rib fractures

# III. Post-mortem changes:

- A. Lividity fixed on the posterior surface of the body except where exposed to pressure
- B. Rigor passing to an equal degree in all extremities
- C. Body cold

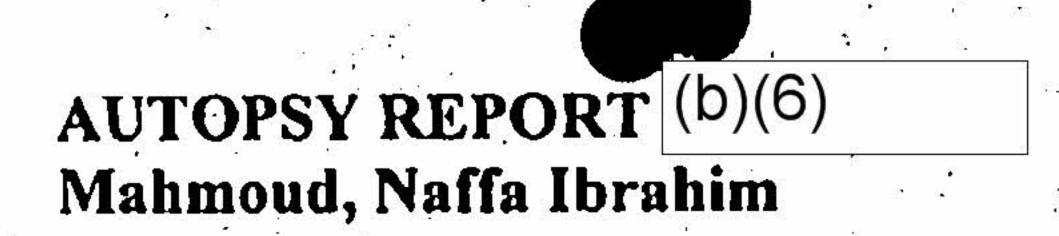
#### IV. Identifying marks:

- A. Brown papule on the right upper cheek, 1/8-inch
- B. Well healed scar to the lateral and upper surface of the right thigh
- C. Well healed scar above the right knee, 1-1/2 x 1-inches
- D. Firm, raised subdermal nodule to the anterior surface of the right foot, 1/2-inch
- E. Missing right 5<sup>th</sup> toe

#### V. Toxicology:

- A. Volatiles (blood and vitreous fluid): No ethanol detected
- B. Screened medications and screened drugs of abuse (blood): None detected
- C. Carbon monoxide (blood): carboxyhemoglobin saturation less than 1%
- D. Cyanide (blood): None detected





0024 07 CID789 23670

# VI. Microscopy:

- A. Heart: extensive transmural myocyte replacement fibrosis; mild myocyte hypertrophy
- B. Coronary vessels: calcifying atheromas, with one section demonstrating 90 % stenosis
- C. Kidney: obsolescent glomeruli; arterosclerosis; arteriolosclerosis; interstitial fibrosis
- D. Lung: vascular congestion, otherwise unremarkable
- E. Liver: vascular congestion, otherwise unremarkable

0024 07 CID789 23670

# EXTERNAL EXAMINATION

The body is that of a well-developed, well-nourished appearing Male whose appearance is consistent with the reported age of 53 years. The body is 68 inches in length and weighs 178 pounds. Lividity is fixed on the posterior aspect of the body except where exposed to pressure. Rigor is equal in all extremiteis. The body temperature is cold.

The head and the face are atraumatic. There is a 1/8-inch brown papule on the left cheek. The scalp is covered with closely shaved brown and grey hair with male patterned baldness. The irides are brown, the corneae are clear, the conjunctivae are unremarkable, and the sclerae are white. The external auditory canals are unremarkable. The ears are unremarkable. The nares and the lips are unremarkable. The nose and maxillae are palpably intact. The teeth are natural with multiple remotely absent. The neck is straight, and the trachea is midline and mobile.

The chest is unremarkable. The abdomen is soft with no palpable masses. The genitalia are those of a normal adult circumcised male. The testes are present and free of masses. Pubic hair is present in a normal distribution. The back is unremarkable. The buttocks and anus are unremarkable.

The upper and lower extremities are symmetric and without clubbing or edema. There is a 1-1/2 x 1-1/4-inche well healed scar on the upper lateral surface of the right thigh. A 1-1/2-inch x 1-inch well healed scar on the right knee. A ½-inch firm flesh colored nodule is on the dorsum of the foot. The right 5<sup>th</sup> toe is absent.

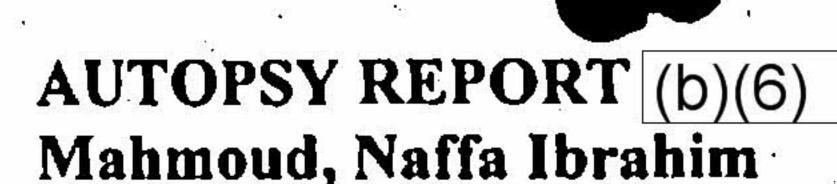
There is a personal effects bag secured to the left wrist. A paper identification tag is secured to the right wrist. The left wrist has an orange band with the words "Insulin Dependent Diabetic." A Dover Port Mortuary identification tag is secured to the left ankle.

# **CLOTHING AND PERSONAL EFFECTS**

The following clothing items and personal effects accompany the body at the time of autopsy:

- White shirt, previously cut and partially wrapped around the right arm
- Yellow trousers
- White boxer shorts
- Three passports
- Four picture identifications
- Five miscellaneous papers
- Watch inscribed "Ricoh"
- Compact disc with pictured cover
- Various medications in plastic bags with dosing instructions, to include:
  - o Paxil 20 milligrams
  - o Lisinopril 10 milligrams
  - o Glyburide 5 milligrams





o Tamsulosin 0.4 milligrams

0024 07 CID789 23670

- o Multivitamins
- o Lasix 20 milligrams
- o Metformin 500 milligrams
- o Aspirin 81 milligrams

#### MEDICAL INTERVENTION

- Endotracheal tube appropriately positioned and secured with white tape
- Vascular catheter in the right antecubital fossa secured with purple tape and connected to IV tubing
- Puncture site in the left antecubital fossa
- Two defibrillator pad on the anterior torso
- Five electrocardiogram pick-ups on both shoulders and the left upper thigh
- Bilateral anterior rib fractures
  - o Right anterior 3<sup>rd</sup> through 5<sup>th</sup>
  - o Left anterior 3<sup>rd</sup> through 5<sup>th</sup>

#### RADIOGRAPHS

A complete set of postmortem radiographs is obtained and demonstrates no traumatic injuries.

# EVIDENCE OF INJURY

There is no evidence of recent injury. A complete dissection of the back, buttocks and posterior extremities reveals no intramuscular hemorrhage.


#### INTERNAL EXAMINATION

### HEAD:

The galeal and subgaleal soft tissues of the scalp are free of injury. The calvarium is intact, as is the dura mater beneath it. Clear cerebrospinal fluid surrounds the 1520 gram brain, which has unremarkable gyri and sulci. Coronal sections demonstrate sharp demarcation between white and gray matter, without hemorrhage or contusive injury. The ventricles are of normal size. The basal ganglia, brainstem, and cerebellum are free of injury or other abnormalities. The arterial system is anatomically normal and there is mild atherosclerosis of the internal carotid arteries. There are no skull fractures. The atlanto-occipital joint is stable.

#### **NECK:**

Layer by layer dissection of the anterior neck is performed. The anterior strap muscles of the neck are homogenous and red-brown, without hemorrhage. The thyroid cartilage and hyoid are intact. The larynx is lined by intact white mucosa. The thyroid is symmetric and red-brown, without cystic or nodular change. The tongue is free of bite marks, hemorrhage, or other injuries.



AUTOPSY REPORT (b)(6)
Mahmoud, Naffa Ibrahim

0024 07 CID789 23670

# **BODY CAVITIES:**

The ribs, sternum, and vertebral bodies are visibly and palpably intact. No excess fluid is in the pleural, pericardial, or peritoneal cavities. The organs occupy their usual anatomic positions.

#### RESPIRATORY SYSTEM:

The right and left lungs weigh 890 and 700 grams, respectively. The external surfaces are smooth and deep red-purple. The pulmonary parenchyma is diffusely congested and edematous. No mass lesions or areas of consolidation are present.

#### CARDIOVASCULAR SYSTEM:

The 580 gram heart is contained in an intact pericardial sac. The epicardial surface is smooth, with moderate fat investment. The coronary arteries are present in a normal distribution. Cross sections of the vessels show 95 % calcifying atherosclerotic stenosis of the left coronary artery, 99% calcifying atherosclerotic stenosis of the entire left anterior descending artery, 75% calcifying atherosclerotic stenosis of the proximal left circumflex artery and 95% calcifying atherosclerotic stenosis of the right coronary artery. The myocardium of the anterior wall of the left ventricle is replaced by transmural fibrosis, 1.5 x 1.0 x 0.5-centimeters. The valve leaflets are thin and mobile. The anterior, lateral, posterior and interventricular walls of the left ventricle are 0.8-centimeter, 1.2-centimeters, 1.4-centimeters and 1.3-centimeters respectfully. The right ventricular wall is 0.2-centimeters. The endocardium is smooth and glistening. The aorta gives rise to three intact and patent arch vessels and has diffuse calcifying atheromas. The renal and mesenteric vessels are unremarkable.

#### LIVER & BILIARY SYSTEM:

The 1640 gram liver has an intact, smooth capsule and a sharp anterior border. The parenchyma is tan-brown and congested, with the usual lobular architecture. No mass lesions or other abnormalities are seen. The gallbladder contains 5-milliliters of green-black bile and no stones. The mucosal surface is green and velvety. The extrahepatic biliary tree is patent.

#### SPLEEN:

The 300 gram spleen has a smooth, intact, red-purple capsule. The parenchyma is maroon and congested, with distinct lymphoid follicles.

#### PANCREAS:

The pancreas is firm and yellow-tan, with the usual lobular architecture. No mass lesions or other abnormalities are seen.

#### ADRENALS:

The right and left adrenal glands are symmetric, with bright yellow cortices and redbrown medullae. No masses or areas of hemorrhage are identified.



### GENITOURINARY SYSTEM:

The right and left kidneys weigh 140 and 180 grams, respectively. The external surfaces are intact and diffusely granular. The cut surfaces are red-tan and congested, with uniformly thick cortices and sharp corticomedullary junctions. The pelves are unremarkable and the ureters are normal in course and caliber. White bladder mucosa overlies an intact bladder wall. The bladder contains approximately 30 milliliters of clear yellow urine. The prostate is normal in size, with lobular, yellow-tan parenchyma. The seminal vesicles are unremarkable. The testes are free of mass lesions, contusions, or other abnormalities.

#### GASTROINTESTINAL TRACT:

The esophagus is intact and lined by smooth, grey-white mucosa. The stomach contains approximately 300 milliliter of tan viscous fluid with whole black beans. The gastric wall is intact. The duodenum, loops of small bowel, and colon are unremarkable. The appendix is present.

# MUSCULOSKELETAL:

No non-traumatic abnormalities of muscle or bone are identified.

# MICROSCOPIC EXAMINATION

- Heart: extensive transmural myocyte replacement fibrosis; mild myocyte hypertrophy
- Coronary vessels: calcifying atheromas, with one section demonstrating 90 % stenosis
- Kidney: obsolescent glomeruli; arterosclerosis; arteriolosclerosis; interstitial fibrosis
- Lung: vascular congestion, otherwise unremarkable
- Liver: vascular congestion, otherwise unremarkable

#### **TOXICOLOGY**

- Volatiles (blood and vitreous fluid): No ethanol detected
- Screened medications and screened drugs of abuse (blood): None detected
- Carbon monoxide (blood): carboxyhemoglobin saturation less than 1%
- Cyanide (blood): None detected

# ADDITIONAL PROCEDURES

- 1. Documentary photographs are taken by OAFME staff photographers.
- 2. Full body radiographs and computed tomography are obtained.
- 3. Specimens retained for toxicology testing and/or DNA identification are: Blood, vitreous fluid, bile, urine, gastric contents, brain, heart, lung, liver, spleen, kidney, adipose tissue and psoas muscle.
- 4. The dissected organs are forwarded with the body.
- 5. Selected portions of organs are retained in formalin.
- 6. Personal effects are released to the appropriate mortuary operations representatives.



### **OPINION**

This 53-year-old Male Iraqi detainee, Naffa Ibrahim Mahmoud, died from hypertensive atherosclerotic cardiovascular disease. The decedent had documented insulin dependent diabetes mellitus and essential hypertension. The decedent had significant narrowing of the coronary arteries, a prior healed myocardial infarction, a large heart and changes to the heart and kidneys consistent with hypertension. Toxicology analyses are negative for ethanol, screened drugs of abuse, screened medication and cyanide. Toxicology analysis for carbon monoxide is less than 1%. The manner of death is natural.

1 1 1 1 1 1 1 1 1 1 1 1 1 1 1 1 1 1 1			15 15		93 **
(b)(6)		**************************************	(b)(6)		<i>P</i> 77
			40.		
		,B v	(1.) (0)		
(b)(6)	Medical Examiner		(b)(6)	Medical Examiner	•
			75		•9



#### DEPARTMENT OF DEFENSE ARMED FORCES INSTITUTE OF PATHOLOGY WASHINGTON, DC 20306-6000

REPLY TO ATTENTION OF

AFIP-CME-T

OFFICE OF THE ARMED FORCES MEDICAL EXAMINER ARMED FORCES INSTITUTE OF PATHOLOGY WASHINGTON, DC 20306-6000.

PATIENT	IDENTIFICATION
كري المستحديد والمناور أن رامل و عنها ومبدور	

AFIP Accessions Number Sequence

(b)(6)

(b)(6)

Name

MAIIMOUD, NAFFA IBRAHIM

(b)(6)

SSAN:

Autopsy:

Toxicology Accession #: (b)(6)

Date Report Generated: June 7, 2007

AFIP DIAGNOSIS

REPORT OF TOXICOLOGICAL EXAMINATION

Condition of Specimens:

Date of Incident (b)(6) 2007 Date Received: (b) /2007

CARBON MONOXIDE: The carboxylemoglobin saturation in the blood was less than 1% as determined by spectrophotometry with a limit of quantitation of 1%. Carboxyhemoglobin saturations of 0-3% are expected for non-smokers and 3-10% for smokers. Saturations above 10% are considered elevated and are confirmed by gas chromatography.

VOLATILES: The BLOOD AND VITREOUS FLUID were examined for the presence of ethanol at a cutoff of 20 mg/dL. No ethanol was detected.

CYANIDE: There was no cyanide detected in the blood. The limit of quantitation for cyanide is 0.25 mg/L. Normal blood cyanide concentrations are less than 0.15 mg/L. Lethal' concentrations of cyanide are greater than 3 mg/L.

DRUGS: The BLOOD was screened for acetaminophen, amphetamine, antidepressants, antihistamines, barbiturates, benzodiazepines, cannabinoids, chloroquine, mefloquine, cocaine, dextromethorphan, lidocaine, narcotic analgesics, opiates, phencyclidine, phenothiazines, salicylates, sympathomimetic amines and verapamil by gas chromatography, color test or immunoassay. The following drugs were detected:

None were found.

(b)(6)

Office of the Armed Forces Medical Examiner

This document contains information EXEMPT FROM MANDATORY DISCLOSURE under the FREEDOM OF INFORMATION AGT Exemption No. 6c, d Applies

\* FOR OFFICIAL USE ONLY

AME AND WISION OF FORENS	IC TOXICOLO	31X (32XXX	AFB Port N	Mortuary	<u> </u>	<b>对</b>
TQ:	FORWARD	Daver				
ARMED PORCES INSTITUTE OF PATHOLOGY	tech	dent : OIF			28 43	
ATTN: DIVISION OF FORENSIC TOXICOLOGY	Rett	nains/Case# ([	0)(6)	(b)(C)	*	· · · · · · · · · · · · · · · · · · ·
BUILDING 54 6875 LGTTI STREET, N.W.	Rec	cess Date (b)(6	) 07 N	<sub>1E #:</sub> (b)(6)		
WASHINGTON, DC 20306-6000	<u></u>					
NAME OF PATIENT (Last, First, Mt)	SOCIAL SECURI	TV#	AGE	SEX	70.4	(SD: 10. Vo.
	(b)(6)		AGE	JEA.	I I I	CE GARAGE
Mahmous Natta	(D)(O)			<u> </u>		<u>, , , , , , , , , , , , , , , , , , , </u>
DATE OF INCIDENT/ ACCIDENT	TIME ANT	DATE OF DE	ATTI		UTOPSY#	
(b)(6)				(b)(6)	· · · · · · · · · · · · · · · · · · ·	
MEDICATION HISTORY (Prescribe	d or administered, in p	atient's passessi	on, containe	syound near bo	dy, etalismin	44.0
THE COMPANY OUNTERS	SPECIMEN/.'AM	OUNT : TOR	100 A		SAMOLINES	
1/3/1/-	B. W. V	/		KINEY .	V	
	LUNG V		10.	Pros	Heurt	1
V11825	V Salar V	<u>/</u>	[1]	Al. Pose		
8.	To en		12.	Stomach	-cox+}9	ا کارہ
-INCIDENT/ACCIDENT DETAILS (Include pent		ding wash wite pa		restigation: (e.g	What hoppe	
-INCIDENT/ACCIDENT DETAILS (Include pers		ding crash site 12		177.1	What hoppe	
-INCIDENT/ACCIDENT DETAILS (Include pen			uaopsylvordin	restigation: (e.g	T#	ned ()
-INCIDENT/ACCIDENT DETAILS (Include pen	nent information regar		uaopsylvordin	<b>D</b> [-(b)(6)	T#	ncas)
-INCIDENT/ACCIDENT DETAILS (Include pen	nent information regar		uaopsylvordin	<b>D</b> [-(b)(6)	T#	ncas)
RINTED NAME OF REQUESTER/STILE 0)(6)	SIGNATURE		unopsylords in Analysis	DI (b)(6)	T#	
RINTED NAME OF REQUESTER/STILE 0)(6)	SIGNATURE	ODY (CC)	unopsylorila in Marka PATT	(b)(6)	T#	nca ()
RINTED NAME OF REQUESTER/ATTILE  O)(6)  Edith individual charged with custody of specience.	SIGNATURE	ODY (CC)	unopsylording the second secon	(b)(6)	T#	ned e) i
PRINTED NAME OF REQUESTER/STILE O)(6)	SIGNATURE  HAIN OF CUST  ecomens must complete	ODY (CC):	unopsylording the second secon	(b)(6)	T#	
PRINTED NAME OF REQUESTER/STILE O)(6)	SIGNATURE  HAIN OF CUST  ecomens must complete	ODY (CC):	unopsylording the second secon	(b)(6)	T#	
RINTED NAME OF REQUESTER/ATTILE  O)(6)  Edith individual charged with custody of specience.	SIGNATURE  HAIN OF CUST  ecomens must complete	ODY (CC):	unopsylording the second secon	(b)(6)	T#	
RINTED MAME OF REQUESTER/ATTILE  O)(6)  Edith individual charged with custody of speciency and speci	SIGNATURE  HAIN OF CUST  ecomens must complete	ODY (CC):	unopsylording the second secon	(b)(6)	T#	
RINTED NAME OF REQUESTER/ATTILE  O)(6)  Edith individual charged with custody of specience.	SIGNATURE  HAIN OF CUST  ecomens must complete	ODY (CC):	unopsylording the second secon	Did (b)(6)	T#	near in
PRINTED NAME OF REQUESTER/STILE    (b)(6)	SIGNATURE  HAIN OF CUST  ecomens must complete	ODY (CC):	IMBS No. 10	Dionical Control (e)  (b)(6)	T#  NE / Inske	TEST
PRINTED NAME OF REQUESTER/ ATTLE 0)(6)  **Edich individual scharged with custody of specific o)(6)	SIGNATURE  HAIN OF CUST  ecomens must complete	ODY (CC):	MANUALIANT OF THE STATE OF THE	Dionical Control (e)  (b)(6)	T#	TEST
TINCEDENT ACCIDENT DETAILS (Include persons)  TRINTED NAME OF REQUESTER/TITLE  (b) (6)  THE CHARLES (Include persons)  TRINTED NAME OF REQUESTER/TITLE  (c) (6)  THE CHARLES (Include persons)  THE CHARLES (Include pers	SIGNATURE  HAIN OF CUST  ecomens must complete	ODY (CC):	IMBS No. 10	Dionical Control (e)  (b)(6)	T#  NE / Inske	TEST
TRINTED NAME OF REQUESTER/TITLE  (a) (6)  **Edith individual scharged with custody of specific colody of spe	SIGNATURE  HAIN OF CUST  ecomens must complete	ODY (CC):	IMBS No. 10	Dionical Control (e)  (b)(6)	T#  NE / Inske	TEST
TRINTED NAME OF REQUESTER/TITLE   b)(6)  **Electrical violatic larged with custody of 10  **Archipashdy hyper and archive arged with custody of 10  **Archipashdy hyper add a partitle   0)(6)	SIGNATURE  HAIN OF CUST  ecomens must complete	ODY (CC):	IMBS No. 10	Dionical Control (e)  (b)(6)	T#  NE / Inske	TEST

FOR OFFICIAL USE ONLY EXPENSIONS ACCUMENT OF THE PROPERTY OF T

# 0024 07 CID789 23670

	** **				ATE OF DEATH ( lé décès (D'Out	The control of the co	15 SE			1
um du décd	moin) exe	(Last, First, Middel) of prenoms)		*	GRACE Grade		Amo .	or service	Numaro d	A PARLITY NUMBER
		ıd, Naffa, İbrahir	n				Civiliar		(b)(6)	
ROANIZAT	non	CUBERFERRU	7.5		NATION (B.g. UADA POYJ	id Biscoru	DATE OF	an and a second second of the	SBX Be	<b>:3</b>
			3	686 68	Iraq		(b)(6)	1954		X MALE
93 18			e e e							PEWALE
	M	CE Raco		MAS	RITAL STATUS É	IST CWI		ص المنظل المنظم الم	eno .	
X CAUCABOID Councidan		17	SINGLE CATODIAN		DIVORCED	•	Protestant		Auto (Specify)  Auto (Specific)	
NEGROID Negricos			MARRIED Maria		BEPARATE		CATHOLIC			
1.0 744,054,054	12M 1500 1 (50406)	4 1700 CAR		MDOM	ED You	Beans		JEWIEH	اند	
ME OF N	EXT OF K	W Nam du plus	mocus began			RELATIONSHIP TO	DECEASE	Perente au as	ed days space	ALIA
REET AD	DRESS	Dantes & (Rue)				CITY OR TOWN O	ROTATE	(Include Zip Code)	Vito (Co	do postal compris)
				MEI	XCAL STATEMENT	Déclaration	ı mádlealu			
			VII. DHÉ MILANIN 1986	E OF DEAT	TH (Enloy any and (	CONTRACTOR OF THE PROPERTY OF				INTERVAL BETWEEN ONSET AND DEATH INDERVEYO LETTE
REAST OF	CONDIT	ON DIRECTLY LEADING TO	DEATH		Hypertensin	ve atherosciero	tte cardio	vescular disea	138	fattomes et le déces
	61 - 6.0475-617	reclament resconssitio de la	1					** •) (88) •:	0 3 <b>.</b>	
toward in grid	A section and the			16		5.2		æ 22		
MECEDEN JUSES	<b>VIT</b>	MORBID CONDITION, IF A TO PRIMARY CAUGE Condition martice, 42 y a D course primarie	1 ,	34						
MECEDEN MUSES MOLAMOS MOLAGORIS (		TO PRIMARY CAUGE	WY, GIVING	10						
mplamos cursours d	NFICANT	CONDITIONS  CONDITIONS  CONDITIONS  CONDITIONS  CONDITIONS  CONDITIONS	WY, GIVING	10						
HER BIGN	SATH	TO PRIMARY CAUGE CONSIDER METORS OF THE COMPANY CAUGE CONSIDER MINISTER AND PRIMARY CAUGE CONSIDER MEMBER AND A RECEIVED CONDITIONS CONDITIONS CONDITIONS CONDITIONS	MMEO	la citoctus	The second secon	X YES ON		NOT DEATH	DUE TO EXT	UKROUNDING ERNAL CAUSES
HER BIGN	DECANT Stores	Condition martice, 42 y a la couse primitie. 42 y a la couse primitie. 42 y a la RISE TO PRIMARY CAUSE Condition marties, 43 y a la couse primitie. 43 y a la couse primitie.	MMEO	la citoctus	Medućo Custans principalės dė	7 - N - N - N - N - N - N - N - N - N -	NO.	NOT DEATH Circons	DUE TO EXT	가장면 - "도마다 가게 하다 4까지 10까지만의 사이에 지어하고 나이지요.
TON OF OR MATUR	DECANT Stores	TO PRIMARY CAUGE CONSIDER METORS OF THE COMPANY CAUGE CONSIDER MINISTER AND PRIMARY CAUGE CONSIDER MEMBER AND A RECEIVED CONDITIONS CONDITIONS CONDITIONS CONDITIONS	MMEO	la citoctus	The second secon	7 - N - N - N - N - N - N - N - N - N -		NOT DEATH Circons	DUE TO EDIT	TERNAL CAUSES
HER BIGN MATUR MATUR ACCUD	SATH STUTESTA	TO PRIMARY CAUGE CONSIDER MERITOR WILLY BE COMERT YING OAUSE, IF A RISE TO PRIMARY CAUGE CONDITIONS COMPITONS  AUTOPSY PERFO	MMEO	la citoctus	The second secon	7 - N - N - N - N - N - N - N - N - N -	NO	NOT DEATH Circons	DUE TO EDIT	TERNAL CAUSES
HER BIGN THE CONTROL THE CONTR	SATH STUTESS  ENT CONTENT DE	Condition marticle, and y a factorist production marticles, and y a factorist production of the condition marticles, and y a factorist production of the conditions.  Condition marticles, and y a factorist production.  Conditions  Conditions  Autorist products  MALOR PRODUCTS  NAME OF PATHOL	MANEO	la citoctus	custons principalés de	7 - N - N - N - N - N - N - N - N - N -	NO	NOT DEATH Circons	DUE TO EDIT	TERNAL CAUSES
HOME SUCCESSION ACCUDE MATURE MONICE	SATH Styre  ENT  COSSERVAN	Carathan marates, et y a la carathan marates et y a la carathan marates et y a la RISE TO PRIMARY CAUSE Canadian marates et y a la carate principal de el y a la carate principal de el y a la carates principal de el y	MANEO	la  Autoosto ci  Conx	custons principalés de	DATE DAD		Circons	DUE TO EXT	Accident a Avion
HER BIGN HATUR HOME HOME HOME HOME HOME HOME HOME	BATH (CATH	CONDITIONS  AUTOPSY PERFO  NAME OF PATHOI  (b)(6)	MANEO	la  Autoosto ci  Conx	cualora principales de	DATE DAD	□ NO 007	Circons	DUE TO EXT	NOT SUSCIDES PER COS
HER BIGN ACCID MATUR MONICE HOME HOME HOME HOME HOME HOME HOME HOM	BATH CONT	CONSIDER PATHOLOGY, TO PATHOLOGY, TO PATHOLOGY PERFORMANCE OF PATHOLOGY, TO PATHOLOGY,	MMED ADTOPSY	Aumesto of Cont	chalontalo hdad Iraq	DATE DAD (b)(6) 20	007	AVIATION CITY	ACCIDENT	Accident a Avion  X No Non
HER BIGN  MER BIGN  MATUR  MOTION  MOTION  HOWICH  HOW	BATH CONTENTS OF STATE OF STAT	CONDITIONS  AUTOPSY PERFO  NAME OF PATHOI  (b)(6)	MMED ADTOPSY	Aumesto of Cont	tholorida  hdad Iraq  eath occurred at	DATE DATE (b)(6) 20  ONE OF THE PROCEST	007	AVMINS CHARGE	DUE TO EXT ES Oui	Accident a Avion  X No Non
HE OF DE	SATH CONTROL OF THAVE VILLAGE OF THAT IS NOT THAT IS	CONDITIONS  AUTOPSY PERFO  AUTOPSY P	MMED CONST	Bag Bag Bond Bag	ciusions principales de holontelo  hdad Iraq  eath occurred at the loss on servers à l'hon	DATE DAD  (b)(6) 20  diel-  THE TIME INDICAT  (re Indiquée et à, la little OR DEGREE	AD AND FROM	AVATION CHURCH AVATION CHURCH NACE CHURCH	DUE TO EXT ES Oui	Accident a Avion  X No Non
HER BIGN THE CONTROL  ACCUDE  MONTH  HOMIC	SATH CONTROL OF THAVE VILLAGE OF THAT IS NOT THAT IS	CONDITIONS  CANADIST THE REMAINS OF THE RESERVE OF PATHON  NAME OF PATHON  (b)(6)	MANED  ADTOPSY  INSTALLA	Bag  Bag  Bag  Ban  Conx  Tion on an	thotoristo  Indiad Iraq  EATH OCCURRED AT  Sole on Mirrory & Photorists  In solitate  Others  Insulate  Insulate	DATE DILLA (b)(6) 2  ONE PROCEST  THE TIME INDICAT	AD AND FROM	AVATION CHURCH AVATION CHURCH NACE CHURCH	DUE TO EXT ES Oui	Accident a Avion  X No Non
HE OF DE	BATH CONTENTS OF SOUTH AND SOUTH CONTENTS OF SOUTH SOU	CONDITIONS  CANADIST THE REMAINS OF THE RESERVE OF PATHON  NAME OF PATHON  (b)(6)	MANED  ADTOPSY  INSTALLA	Bag  Bag  Bag  Ban  Conx  Tion on an	ciusions principaids de holocolor principaids de l'aque en moccuración de l'aque en servicio de l'aque en serv	DATE DAD (b)(6) 20 data.  THE TIME INDICATION INDICATION INDICATION OF DEGREE ASSOCIATE ME	AD AND FROM	AVATION CHURCH AVATION CHURCH NACE CHURCH	DUE TO EXT ES Oui	Accident a Avion  X No Non
HE OF DE ME (6)	SO CANT  SATH  SAL STUTTING  SAL S	CONDITIONS  CANADIST THE REMAINS OF THE RESERVE OF PATHON  NAME OF PATHON  (b)(6)	MED CONTO	Bag  Bag  Bag  Ban  Conx  Tion on an	thotoristo  Indiad Iraq  EATH OCCURRED AT  Sole on Mirrory & Photorists  In solitate  Others  Insulate  Insulate	DATE DAD (b)(6) 20 data.  THE TIME INDICATION INDICATION INDICATION OF DEGREE ASSOCIATE ME	AD AND FROM	AVATION CHURCH AVATION CHURCH NACE CHURCH	DUE TO EXT ES Oui	Accident a Avion  X NO Non

DD FORM 2084, APR 1977 (BACK)

Ø 006/007

0024 07 010789 23670

#### (REMOVE, REVERSE AND RE-INSURT CARBONS BEFORM COMPLETING THIS SIDE)

	DIE	SPORITON OF RE	EMAINS			
RADIE OF MORYICUM PREPARING REMAINS	70 E	GRADE		LICENSE NUMBER AND S	YATE	DTHER
INSTALLATION OR ADDRESS		DATE .		SIGNATURE		
NAME OF CEMETERY ON CALMATORY		LOCATION OF	ENETERYOR	REMAYORY		
TYPE OF DISPOSTION			DATE OF DIS	POSTION		
RE	CUSTRATIC	IN OF YITAL STA	MSTICS			
HEGISTRY (Town and Country)	DATE RE	GISTEREO			ILE NUMBER	
				BYATE	CTHER	
NAME OF FUNERAL DIRECTOR	ADDRESS					
BISHATURE OF AUTHORIZED INDIVIDUAL					1	

USAPA V1.00

FOR OFFICIAL USE GLAW ENFORCE MENT SERVING

	ENVIDO	ENCE./PROP CUSTODY DOC	NA SERVICE TO THE SER	EQUENCE NUMBER
	use of this form	n see AR 190-45 and AR 195-5; the proponent	024-07-C	RT/CIÐ ROI NUMÐER
RECEIVIN	G ACTIVITY	CID, Camp Cropper, USACIDC	Camp Cropper, Iraq, APO AE 0934	2
NAME, GI	b(6), 1	b(7)(C)	ADDRESS NHX 324TH MP BN, CA	up CROAPER, IZ
	b(6), t		APO AE 0934 Z	
FROM	NEROM WHER 1 CALDS ACTICAL	EOBTAINED b(6), b(7)(C)	F 1 4 4 5 5 5 5 5 5 5 5 5 5 5 5 5 5 5 5 5	MEDATE OBTAINED
TIEM NO.	QUANTITY	(Include model, seria	DESCRIPTION OF ARTICLES  I number, condition and unusual marks or ser	
-1	1	GOMPACT DISC CONTAINI BEARING MEG MARICING ID 1719, 28 MAY 07	NG UIOSD FILE OF N 5 "1204100431L 40917- ON TOP OF CD	RDICAL EMPRISHON SOP I MARKED FOR
		MER CD WAS PLACEDS	(a) A PLASTIC (6)	b(7)(C)
			O(O),	
ITÉM	DATE	RELEASED BY	CHAIN OF CUSTODY  RECEIVED BY	PURPOSE OF CHANGE
NÔ.	28		b(6), b(7)(C)	OF CUSTODY
	MAY 07		b(6), b(7)(C)	Evaluation as Evidence
	29	b(6), b(7)(C)	(6), b(7)(C)	Recieved by
	may	sab(6), b(7)(C)	b(6), b(7)(C)	Evidence
	<u> </u>		IGNATURE	Carlogues.
		NAME, GRADE OR TITLE	NAME, GRADE OR TITLE	
		SIGNATURE	IGNATURE	
		NAME GRADE OR TITLE	NAME, GRADE OR TITLE	
		SIGNATURE S	SIGNATURE	
		NAME, GRADE OR TITLE	NAME, GRADE OR TITLE	

DA FORM 4137 1 Jul 76 Replaces DA FORM 4137, 1 Aug 74 and DA FORM 4137-R. Privacy Act Statement 26 Sep 75 Which are Obsolete.

ACLUTODILCID ROTO26089 0 7

FOR OFFICIAL USE ONLY
LAW ENFORCEMENT SENSITIVE

EXH B 0702555